

A Classic Approach to Mass Storage! **Optical Disk Jukebox** for VAX/VMS™

# Introducing LaserStar™, a complete optical disk jukebox subsystem.

Perceptics' LaserStar brings the include 12-inch double-sided massive storage capacity of optical disk jukeboxes to the fingertips of VAX/VMS users. Combining the latest in optical storage technology with the classic "jukebox" concept of disk handling, LaserStar provides convenient, on-line storage and retrieval of vast amounts of data using writeonce optical disks.

The LaserStar jukebox consists of a robotic disk handling mechanism, a media storage unit, and one or more optical disk drives. The system also includes a host adapter, Perceptics LaserStar software, and installation. Optional items

media and on-site maintenance. A variety of drive/media configurations are available to meet your specific budget and performance requirements, with total on-line storage capacities ranging from tens to hundreds of gigabytes. Media are fully compatible with Perceptics' LaserSystem optical disk subsystem.

LaserStar software provides automatic, VMS-transparent access to the jukebox optical

disk library. Based upon Perceptics' industry standard LaserWare software, LaserStar is completely compatible with VMS utilities and applications. Thus, each optical disk volume in the jukebox may be accessed with no changes to your existing software.


Contact us for your custom system requirements!

Perceptics Corporation Pellissippi Corporate Center Knoxville, TN 37933-0991, USA (615) 966-9200 FAX (615) 966-9330

See us at DEXPO/Spring—Booth #536

VAX and VMS are trademarks of Digital Equipment Corporation. LaserStar, LaserSystem, and LaserWare are trademarks of Perceptics Corporation.

# Learn to use the brains DIGITAL gave you.



# Sign up for SCC training today.

Buying your VAX was a smart move. But let's be honest. Learning how to get the most out of its capabilities can be time consuming. Unless you get professional help. Which explains why many of the best minds in the business turn to SCC, for VAX training in over 50 different courses at all levels.

At SCC, we give you the best of everything. And then some. The best instructors, for instance. Most are full-time VAX training professionals, chosen for impressive credentials (such as a Ph.D. and significant achievements in the DEC world) and also for their skill and enthusiasm as teachers. In lab-intensive courses we also have assistant instructors who have computer science degrees and advanced VAX training and experience. The best equipment, too. Including continually updated hardware and software. Dual projection video. And "electronic whiteboards" blackboards that copy themselves, so you don't have to.

The best printed materials. Complete in-house publishing lets us update materials, every day, so you always get top-quality graphics and up-to-the-minute accuracy. And what'll we do with all this?

We'll make you a VAX wizard even if it takes all day. And night. We continuously check your performance and test your understanding. Even if it means staying late with you for one-on-one tutoring. Or, if you're already a hot-shot, giving you access via modem to our system so you can work 'til the wee hours.

We also see to your comfort. With soundproof classrooms and climate controlled labs. Free coffee, juice and other goodies. Plus an incoming message service, to keep you in touch with non-computer realities.

With SCC training, more is less. You'll have more fun learning, thanks to our unique teaching styles. More objective advice about hardware and programs, because we're totally independent. More ways to enhance your own system, with access to our vast library of public-domain software. More useful knowledge and materials to take with you when you graduate. Yet you'll pay less, not more for SCC training.

So call today. And let SCC help you unlock all the brain power of your Digital system.

# Call (512) DIG-ITAL for our course catalog.

7551 Callaghan Road, San Antonio, Texas 78229



# Money Machine



UNISTORE

tape & backup subsystem

Guarantees

Labor Savings! Time Savings! Space Savings! Money Savings! Can you beat that?

Unistore is the revolutionary new 8mm, 2,332,000,000 bytes tape backup system that ensures low cost, high performance information data storage. The bigger, more complex your present offline data storage problem is, the better we look.

Let us prove it!
CALL OR WRITE TODAY



advantage SYSTEMS CORPORATION

1807 Glenview Road Glenview IL 60025, Suite 100 (312) 965-7800

# F ROM THE BLUE LINE

lummery, nothing but flummery," that's what my favorite paperback detective Nero Wolfe would call it. I say just plain phooey. The computer industry is indeed a bunch of crybabies. Two cases in point: disk drives and semiconductor memory—both of which are made in the Far East. Countries like Japan and Korea have taken leadership roles in fast, reliable production of these products. Not on their own initiative, mind you, but because we practically begged, and indeed subsidized, their enterprise. And in the course of establishing a manufacturing dominance, they took both industries away from American manufacturers. The disk drive makers started the trend by looking around for lower labor costs and moving manufacturing offshore. The result was that we lost the entire flexible disk market to Japan Inc., and virtually all high-volume manufacturing of rigid disks is done in Japan, Korea, or Hong-Kong.

Now, at the behest of the U.S. electronics industry, the Federal government has slapped heavy import duties on electronic components and devices made in the Far East. The idea, of course, is to encourage the purchase of U.S.-made goods. The only problem is there aren't any. The disk drive industry, which partly lobbied for the strong import measure, is now singing the blues.

Consequently, a consortium of disk drive manufacturers has been formed to lobby Congress into letting the "good guys" off the import hook. They argue that they shouldn't be responsible for extra duties since they are U.S. companies.

Come on guys. If you want to lobby for something that will do the industry some good, ask Congress for good tax incentives to bring full production back on shore. Norm Peterson, the CEO of Fujitsu America, is viewed as God in Oregon and Japan both. First he brought employment into what is an otherwise dank employment area, and made Fujitsu almost bulletproof against the onslaught of import duties. Good going Norm, wouldn't it be nice if everyone else followed suit.

But crying to Congress to get duties lifted isn't the end of the avaricious, or protectionist attitude of current high tech.

Now, companies are price gouging on the cost of semiconductor memory. It seems that if you're big enough, you can get a RAM supplier to forget about earlier and lower-cost contracts and supply you; conveniently forgetting about the other guy—the line being, if you want the RAM, you have to be willing to renegotiate the contract at the higher rate.

Those of you who are seeking out stores of RAM probably remember when DRAM prices were in the less-than-\$1 range. A year ago, 256K DRAMs had a distribution selling price of \$0.85 for 150 nsec and just a tad more than a buck for the fast 100 nsec. Prices were even less on spot markets. The Mbyte chips really weren't an issue since they were only sampling. Now they are shipping in quantity, and you do have to pay the going rate. The HC/WG Lab index of RAM prices shows a mean of \$8.16 spot market for 120-nsec, 256K RAM and \$37.88 for the 1M equivalent. The latter is the most legitimate since the big memory chips are in short supply and just now moving into the market stream.

If you're on the buying end of this cycle, you're probably screaming bloody murder—the seller surely isn't. And you can expect the price to take another leap before November.

Carl Warren Editor In Chief

• Enhanced Rdb/VMc Journ



# THE RELATIONAL PROBLEM JUST GOT SOLVED

PowerHouse® brings solutions to typical relational DBMS problems

# Integrate new applications with existing data

New applications built in a third party relational DBMS won't necessarily integrate with your existing data. Because the PowerHouse development language supports both Digital's relational database and dominant file system, you're free to build new applications using Rdb/VMS\* and integrate them with existing ones built on VAX RMS.\* That means you're not locked-in to a proprietary relational DBMS and locked-out of your existing data.

# PowerHouse provides compatibility and performance

Implementing relational technology can present compatibility and performance problems. Not with PowerHouse — it's tightly integrated with Digital's databases and operating system to guarantee you exceptional 4GL/DBMS performance. You can enjoy the combination of a fast-execution language and Digital-optimized databases, now and in the future. Your applications are completely compatible with all standard Digital software. And wherever Digital takes its hardware and software — your applications and data will go too.

# Development power for 'production' applications

PowerHouse gives you total development capability in one language, not a collection of weak DBMS utilities and interfaces. Regardless of which Digital database you're using, PowerHouse gives you advanced, dictionary-driven development power. The power you need to prototype and build 'production' commercial applications, such as order entry, inventory tracking, and manufacturing — the backbone of your company.

Cognos has a full-service organization to back you up. Call any of our 38 offices around the world and find out why over 9,000 customer sites use PowerHouse.

1-800-4-COGNOS (U.S.) 1-800-267-2777 (Canada) +44 344 486668 (Europe)



Cooperative Marketing Program


# COGNOS

Cognos Corporation, 2 Corporate Place, 1-95, Peabody, Massachusetts 01960. Cognos and PowerHouse are registered trademarks of Cognos Incorporated. VAX and Rdb/VMS are registered trademarks of Digital Equipment Corporation.

# WPS-PC ON THE IBM-PC

"for users who have experience with the DEC family of Goldkey word processors and would rather fight than switch."

Donald Trivette PC Magazine



WPS-PC makes any PC work like DECmate word processing.

Read and write DECmate disks on AT and PS/2.

Exchange fully-formatted documents with WPS-PLUS/VMS.

Laser printers and other serial and parallel printers. Spelling checker. List Processing with SORT.

Call us for information on a demo.

# **Exceptional Business Solutions Inc.**

10811 Washington Boulevard · Suite 240 · Culver City · CA 90232-3658 Phone 213-558-3435 FAX 213-558-3466

WPS-PC is a trademark of Exceptional Business Solutions, Inc. IBM-PC, PS/2 and AT are trademarks of IBM Corp. VMS, WPS-PLUS and DECmate are trademarks of Digital Equipment Corp.





PUBLISHER George R. Seldin ASSOCIATE PUBLISHER Susan R. Francis

EDITOR IN CHIEF Carl Warren MANAGING EDITOR Catherine Semar MIDWEST EDITOR Brad Harrison, 500 W. Prospect, Ste. 111, N. Aggie Village, Fort Collins, CO 80526, 303-491-8963 EAST COAST EDITOR Lynn Haber, 6 Faneuil Hall Marketplace, Boston, MA 02109, 617-723-2477 SENIOR COPY EDITOR Bonnie Brisson

ASSISTANT COPY EDITOR Sean Smithson ASSOCIATE EDITOR Kimberly Schulze EDITORIAL ASSISTANT Cindy Grant-Thurman SENIOR STAFF CONSULTANT Robert Peterson

SENIOR EDITOR Edith Myers

CONTRIBUTING AUTHOR David Spencer COLUMNISTS Milton Campbell, Steve Davis, Robert Gezelter, Mark Hartman, Matthew Owen, Edward R. Teja

TECHNOLOGY EDITORS COMMUNICATIONS EDITOR Robert Pap INTERFACE/CONTROLLER AND STANDARDS EDITORS I. Dal Allan, Kenneth J. Hallam

MAGNETIC STORAGE EDITOR Tom Gardner OPTICAL STORAGE EDITOR George Langworthy STORAGE MARKET EDITOR Phil Devin

HC/WE LABS PERSONNEL SENIOR SCIENTIST AND LAB MANAGER Steve Bostwick SENIOR RESPONDENT - MARDWARE Richard Steincross SENIOR RESPONDENT - SOFTWARE Chris Serrano RESPONDENTS Alen Darr, Mark Duvall, John Schimpf, Moses Sun

EXECUTIVE DESIGN DIRECTOR Roger L. Morrison PRODUCTION MANAGER Dave Dalmas ASSISTANT ART DIRECTOR Marianne Weldon

NATIONAL SALES MANAGER Cal James Franklin, 1061 S. Melrose Ave., Ste. D, Placentia, CA 92670-7180, 714-632-6924

CIRCULATION DIRECTOR Dianne Hoff MARKETING MANAGER Renee P. Brown

ADMINISTRATIVE SERVICES Wendy R. May ADMINISTRATIVE SECRETARY Andrea Bolander ACCOUNTING MANAGER Otto Ingram, Jr.

POSTMASTER: Send address changes WITHIN USA to: Hardcopy magazine, P.O. Box 759, Brea, CA 92621-0759. Send changes of address OUTSIDE USA to: Hardcopy, Seldin Publishing Inc., c/o PDS, European Circulation Center, Radlett Rd., Colney St., St. Albans Herts, AL2 2EG, England. Hardcopy magazine ISSN 0279-8123 is published monthly by Seldin Publishing Inc., 1061 S. Melrose Ave., Ste. D, Placentia, CA 92670-7180. Subscriptions are complimentary to qualified sites in the U.S., Canada, and Mexico; foreign air mail \$100. All orders must be prepaid. Hardcopy magazine is an independent journal, not affiliated in any way with Digital Equipment Corp. Hardcopy® is a registered trademark of Seldin Publishing Inc. StorAGE\*, SofCopy\*, and SoftCopy\* are trademarks of Seldin Publishing Inc. Adobe\* and PostScript\* are trademarks of Adobe Systems Inc. DEC is a registered trademark of Digital Equipment Corp. The term "UNIX" is the trademark of AT&T. Entire contents © 1988 Seldin Publishing Inc. All rights reserved; material in this publication may not be reproduced in any form without permission. Second-class postage paid at Placentia, CA 92670 and additional mailing offices.







A FAMILY OFFER YOU CAN'T REFUSE.

Every Esprit
OPUS terminal comes
with this remarkable guarantee.

Some offers are just too good to pass up.

Especially when they guarantee that a terminal will never go down. At least, not at your expense.

Every Esprit Opus terminal comes with the industry's first and only 24-hour replacement service—ESPRIT EXPRESS—free for a full year. So you'll never be burdened with the cost and headaches of the old type of warranty.

It's just one of the benefits of the best buyer protection plan offered by a terminal manufacturer today.

Heading the Esprit Opus family is our newest and most advanced terminal, OPUS 3n1. The epitome of connectivity, it can communicate to almost any host with its resident ASCII ANSI and PC-Term emulations. And connect to two hosts simultaneously thanks to Esprit's dual port capability and all-in-one keyboard.

Add PC-like "Express Windows", Virtual Terminal and ANSI.SYS modes, and an ultra sleek, ergonomic design that

earned our entire OPUS family an Industrial Design Excellence Award, and it's easy to see why OPUS 3n1 will soon be on the most wanted list for multi-user systems running under PICK®, UNIX/XENIX®, VMS/ULTRIX®, VPIX, PC-MOS/MULTI-LINK®, MUC-DOS® and Novell.

For the complete lowdown on the high-performance OPUS 3n1 and the rest of our OPUS terminal family, call Esprit toll free: (800) 645-4508. In NY: (516) 293-5600. We'll make you an offer you can't refuse. And if you're a VAR or OEM, Esprit will show you how our Profit Assurance Program is something you won't want to live without.



Esprit Systems, Inc., 100 Marcus Dr., Melville, NY 11747

CIRCLE 376 ON READER CARD

From what they say, you'd think that all terminal manufacturers are industry leaders. And that their terminals provide unmatched performance, emulation, reliability, value, and just about anything else you could want. too, about GraphOn. And about our terminals. So we're not surprised that the other guys say it. They're not about to say that their terminals are almost as good as ours. But the fact is that people are buying terminals that are almost as good We know you want the best DEC and Tek emulations you can get—along with all the other features of a top terminal. So we're happy to send you specifications and other information about GraphOn monochrome and color It's one thing to read about all the features and benefits of a terminal. It's another thing to actually terminals, but... Face it. There's really only one way to judge a terminal. experience them. And that's to see it at work on your own applications, in your own environment.

Phone us today for your special hands-on demonstration. 1-800-GRAPHON.








# TECH FOCUS

- 16 Controller Solutions Expand Third-Party
  Supplier Vistas Third-party vendors are offering
  more control capability by taking advantage of
  powerful interfacing technology on and off the
  DEC backplane/by Brad Harrison
- 22 32-Bit UNIX Workstations: A Good Bet on Wall Street/by Lynn Haber
- **24** Newest High-End VAX Migrates Customers to More Power/by Lynn Haber
- 28 First POSIX Standard Reflects DEC Input by Edith Myers



VAX 8800—a migration path for current customers who are running out of processing steam—page 24

# **FEATURES**



Keeping pace with your demands for speed, capacity, and reliability—StorAGE page 8

- 40 Report 5: Intelligent Peripheral Interfaces Support High-Performance, Networked Systems Taking on the role of information highway and traffic cop, peripheral controllers link CPUs with support storage devices, ensuring that performance is tuned to the application at hand by the HC/WG Laboratory Staff
- **52** Report 4: Operating Systems Part II Pick, UNIX, and VMS: Moving Beyond the Single User In this second part of the operating system analysis, the HC/WG Lab staff goes beyond single-user microcomputer environments and explores robust, multitasking/multiuser operating systems designed for powerful VAX systems/by the HC/WG Laboratory Staff

CONTENTS CONTINUED ON PAGE 10

# CONTENTS CONTINUED FROM PAGE 9

# **CONNECTION DIRECTIONS**

**96** Linking the LAN for the Best Connection As part of our ongoing series on making actual connections of systems via networks, we've asked Price Waterhouse's Alen Darr to perform the TCP/IP connection for us via the Excelan Ethernet system/by Alen Darr

# **HOW REVIEW**

106 HC/WG Labs Reviews Data Technology's TakeTen High-Capacity Cartridge Disk Drive by Chris Serrano

# **PRODUCT FOCUS**


113 Precision Standard Time Inc.'s Time Source Family Time is of the essence to your VAX

# COLUMNS

The Mass. Report	37
PDP Perspective RSTS by Mark Hartman	
Graphics Notes by Edward Teja	64
VAX/VMS Toolbox by Steve Davis and Matthew Owen	91

# **DEPARTMENTS**

From the Blue	Line																4
Letters																	.12
Product News											. ,					. ]	114
In the Queue .					. ,											. ]	130
Mini Mart																. ]	132
New/Used Equ	ipme	nt														. ]	133
Calendar																	
Bus Stop																. ]	146



Peripheral controllers take on the role of information highway and traffic cop—page 40



Alen Darr makes the TCP/IP connection via Excelan's Ethernet system—page 96


# STORAGE

- Read/Write Head Advances Ensure Reliable High-Capacity Storage Tiny electronic transducers mounted inside your Winchester disk drive sense subtle changes in magnetic flux to denote the presence or absence of stored data and are key elements that help drive designers keep pace with the demands for speed, capacity, and reliability/by Peter Gove
- 15 HC/WG Labs Adds a Winchester to Your Macintosh The February issue of Hardcopy showed you how to attach an Apple Macintosh to your VAX, but to do so you have to make sure you have enough local storage to contain all the necessary programs. To this end, we decided to show you how to make the upgrade/by the HC/WG Laboratory Staff
  - 3 I. Dal Allan and Ken Hallam's I/O Update Keeping track of committees
- 13 George Langworthy's Insights to Optical Storage CD-ROM: Taking its first steps or putting on running shoes?
- 21 Phil Devin's Rotations The mouse is about to roar



This cover, created by Ed Bright, Emulex marketing communications manager, depicts controllers taking on the role of an information highway that links CPUs with support storage devices. The notion is that "smart" interfaces ensure that performance is tuned to the applications at hand. (Photography by Frank Longford). We can integrate
We can integrate
Digital's networking
VAXmate into a
VAXmate into a
total information
system for you.

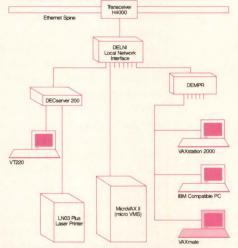
N



Digital's VAXmate desktop computer with Digital LA75 companion printer

s an Authorized Distributor for Digital Equipment Corp., MTI has an extensive background with Digital's network products, including second generation Thinwire Ethernet, DEConnect cabling system, and DECnet networking software. We can integrate VAXmate desktop computers into a high-speed information exchange with other personal computers as well as Digital's VAX, MicroVAX and VAXcluster systems, and even IBM mainframes.

We are also a full service distributor. In addition to our networking expertise, MTI is your source for all computer and data communications equipment. We offer sales, leases, or rental plans, service contracts and



The key to VAXmate's network capabilities is VAX/VMS services for MS™-DOS.

supplies and accessories. Our prices are very, competitive, too. Call us today.

The following are registered trademarks for Digital Equipment Corp:

VAXmate, DEConnect DECnet, VAX, MicroVAX, VAXcluster, VAX/VMS, VT220, LN03, and VAXstation 2000. MS-DOS is a trademark of Microsoft Corporation. IBM is a trademark of International Business Machines, Inc. Ethernet is a trademark of Xerox Corporation.

518/449-5959
212/226-2337
New Jersey:
201/227-5552
Massachusetts:
617/270-9890
Connecticut:
203/284-8109
Pennsylvania:
412/931-9351
Ohio:
216/464-6688
513/531-0688
Illinois:
312/773-2300
Kentucky:

For more information on the VAXmate, call

our toll free number

or the MTI office nearest you.

800/645-6530

New York:

718/767-0677 516/621-6200

312/773-2300 502/426-7696 Georgia: 404/447-6662 Florida: 813/874-6444 305/486-4004 Alabama: 205/830-9526 Wisconsin: 414/785-5500 Colorado: 303/799-8525 Arizona: 602/431-0016 Utah: 801/485-4900 California: 818/718-0073 714/220-6487 619/268-4730



Celebrating our 20th year!

# MTI SYSTEMS CORP.

Where service and support make the difference.

**CIRCLE 437 ON READER CARD** 

digital

Authorized Distributor

408/947-3588

# WHO TO CONTACT AT HARDCOPY

If you have questions regarding Hardcopy editorial, feel free to contact the appropriate Hardcopy editor/author.

I. Dal Allan & Ken Hallam, I/O ENDL Consulting 14426 Black Walnut Ct. Saratoga, CA 95070 408-867-6630

Steve Bostwick, Senior Scientist HC/WG Labs 1061 S. Melrose Ave., Ste. D Placentia, CA 92670-7180 714-632-6924

Milton Campbell, RT-11 Talisman Systems Drawer CP255 Manhattan Beach, CA 92503 213-318-2206

Steve Davis/Matthew Owen, VAX/VMS Toolbox Owen+Davis Systems 3100 Airway Ave. #116 Costa Mesa, CA 92626 714-540-8878

> Phil Devin, Rotations 1290 Ridder Park Rd. San Jose, CA 95131 408-437-8211

Tom Gardner, Magnetic Storage 14469 Manuella Rd. Los Altos, CA 94022 415-941-5324

> Robert Gezelter, RSX 27-42 168th St. #312 Flushing, NY 11358-1130 718-463-1079

Mark Hartman, RSTS 2404 E. Nutwood #E23 Fullerton, CA 92631 714-738-8300

George Langworthy, Optical Storage 6025 Martway #111 Mission, KS 66202 913-268-8775

Robert Pap, Communications Sheraton Office Center #A180 409 Chestnut St. Chattanooga, TN 37402 615-267-5959

John Schimpf, UNIX 1061 S. Melrose Ave., Ste. D Placentia, CA 92670-7180 714-632-6924

David Spencer, Review Support 2600 V St. Sacramento, CA 95818 916-456-7000

Edward Teja, Graphics Notes 704 N.E. 61st Ave. Portland, OR 97213 503-231-9914

# L ETTERS

# AND THE MASS REPORTER ANSWERS . . .

"The Mass. Report," March, page 31, is a self-centered, whining, juvenile waste of two pages of an otherwise highly useful magazine. To quote: "Get with it, guys!" I can get this drivel from USENET.

Ken Barr OEM Systems Manager Calma Co. Research & Development 525 Sycamore Dr. Milpitas, CA 95035-7489

If what's bothering you is the apparent "sour grapes" note of the column, I can appreciate that: I should've indicated more strongly that I rarely approve of any government "help," not just federal subsidies for the selection of a Texas site for Sematech. Some people see Big Government as the solution; I see it as the problem. As for juvenile, that's a word I apply to companies that pull on Uncle Sam's sleeve and whine instead of digging in and competing, which is what our economic system's supposed to be all about. I should also mention that Massachusetts, unlike several other states, responded to the Texas selection with congratulations and a privately supported program to bolster the technical content of our state's secondary education.

I expected the column to generate some emotional replies, but it would help if that were not all they contained. In any case, I appreciate your taking the time to respond and your kind words about Hardcopy. Keep those cards and letters coming, folks.

# **CONSUMER REPORTS** WE'RE NOT!

My concern about your HOW report program is that the manufacturer knows that the product is being delivered for test purposes. Obviously, this differs from *Consumer Reports*, which buys

blind in the open market. I suppose I should place my orders in your name to ensure that I get the best!

Douglas Boynton Quine, Ph.D. Illinois Natural History Survey Wildlife Section 172 NRB 607 E. Peabody Dr. Champaign, IL 61820

The goal of the HC/WG OEM Evaluation Program (HOW) is to provide you with enough test information so you can make an intelligent buying decision. After reading a HOW Review or Report, you will have enough ammunition to ask probing questions regarding a product's performance in your particular environment. Depending on the answers you receive, you will make the final purchasing decision.

Steve Bostwick Senior Scientist HC/WG Labs

# SMOOTH, NO-WAX FORMULA

In reference to Edward Teja's "Graphics Notes" column (January, page 89), we appreciate the mention, but it seems that we haven't done a very good job of keeping you up to date with the technology. The paper used in our copiers is not treated or wax based. It is simply calendered to achieve a smooth, even surface for the adhesion of the wax-based ink from the doner [sic] sheet.

Cheryl Landman Manager, Marketing Communications Seiko Instruments USA Inc. San Jose, CA

We welcome your comments ...

Send letters to:

Letters
Hardcopy Magazine
1061 S. Melrose, Ste. D
Placentia, CA 92670-7180

All letters should be signed and include a phone number where you can be reached during the day. We reserve the right to edit letters for style, space, and clarity.

# FOR OVER 5 YEARS, WE'VE BEEN MAKING LIFE EASIER FOR COMPUTER SYSTEM MANAGERS.

IT HAD TO END SOMETIME.

# MEGATAPE ANNOU CHOICE IN THE BA

orry fellas.

We know how much you depend on us for disk backup systems that are idiot-simple ithful-reliable. For years,

and Old Faithful-reliable. For years, we've been making your life easy with "push the button and go home" backup of even the biggest disks.

But things have gotten more complicated. There are now major tradeoffs available between speed, capacity, and cost.

If your system is big, busy, and expensive, minimizing downtime is probably a major consideration. So you want the fastest backup possible.

On the other hand, smaller systems and networks may be able to get by nicely with a much less expensive but slower backup solution.

The point is that no single backup answer is right for everybody.

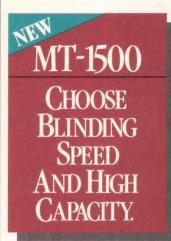
So now, MegaTape offers you a choice. The exceptional cost/capacity of 8mm. Or the "industrial-strength" performance of our proven cartridge technology—now dramatically upgraded.

You can still pick up the phone and order a MegaTape system for just about any minicomputer or workstation network.

But now you'll have to decide *which* MegaTape system to order.



# NCES THE HARDEST CKUP BUSINESS.



# BIBUS Direct Attachment

When speed counts, nothing tops the new MT-1500. At maximum transfer rate, this rugged powerhouse backs up 1.2 gigabytes on a single cartridge in under 30 minutes. And it offers features you simply can't get anywhere else:

- Up to three plug-in interfaces: any combination of Pertec and SCSI. A front panel switch selects the CPU.
- Complete software compatibility. No need for special device drivers or backup utilities.
- Comprehensive local and remote diagnostics. A technician can easily troubleshoot the entire system from the front panel—or from across the continent, using a terminal and modem.

The MT-1500 comes in rackmount and tabletop configurations, and is designed for easy OEM customization. It's even read compatible with the previous generation of MegaTape systems.

# GT-88 CHOOSE ROCK-BOTTOM COST AND EVEN HIGHER CAPACITY.

Even though the new 8mm data cartridges promise eyepopping capacity and unbeatable cost per megabyte, we saw a few problems. Unproven reliability, for one. Nonstandard interfaces, for another.

So our engineers made the problems go away. Presenting the remarkable new GT-88: the only 2 gigabyte, *Perteccompatible* tape cartridge system you can buy. With an absolutely unique set of bigcomputer features:

- Works with existing software. No changes to device drivers or backup utilities are necessary.
- A full 1.25 MB of Cache, for burstmode transfer rates up to 880K bytes per second.
- ☐ Optional switching between two different CPUs at the push of a button.

  The GT-88—complete with AC power supply—is conveniently packaged as a tabletop unit or in 8" form factor to fit standard enclosures. And it's format-compatible with other 8mm backup systems.

© 1988 MegaTape Corp.

# THE EASIEST CHOICE OF ALL: MEGATAPE SUPPORT.

Although you might have to spend some time choosing between backup technologies, choosing a backup *company* shouldn't take you any time at all.

There simply isn't anybody else in the business that has the commitment, expertise, and track record that MegaTape does.

	GT-88	MT-1500
Capacity (formatted)	2.0 GB	1.2 GB
Transfer rate (burst) (sustained)	880 KB/sec 246 KB/sec	3000 KB/sec 764 KB/sec
Interfaces	Pertec	Pertec, SCSI
I/O ports	1 or 2	up to 3
Dimensions (in.)	4.5H x 8.6W x 14.0D	8.75H x 19.0W x 24.0D

So while we may have complicated your choice a little bit, in the end the right decision is obvious.

#### MEGATAPE CORPORATION

1041 Hamilton Road Duarte, CA 91010-0317 (818) 357-9921 • Telex: 510 600 7131 Telefax: (818) 357-2369



THE GREAT LEAP FORWARD IN BACKUP.

# CONTROLLER SOLUTIONS EXPAND THIRD-PARTY SUPPLIER VISTAS

Taking advantage of powerful interfacing technology, third-party vendors are offering more control capability on and off the DEC backplane

by Brad Harrison, Midwest Editor

igital Equipment Corp. has fallen behind in controller technology. The company's bias toward its own custom Standard Drive Interface (SDI) and the sluggishness of its RA series drives are resulting in a lack of state-of-the-art storage solutions for VAXBI systems.

The same is true for smaller systems—DEC's focus on the dated ST-506 interface and disregard for blossoming Enhanced Small Device Interface (ESDI) and Small Computer Systems Interface (SCSI) standards are resulting in performance bottlenecks in MicroVAXes and MicroPDPs. DEC buys its ST-506 Winchesters (the RD32, 53 and 54) from Micropolis Corp. (Chatsworth, CA), Seagate Technology (Scotts Valley, CA), and Maxtor Corp. (San Jose, CA), even while these manufacturers are developing a whole new generation disk technology that provides greater capacities and faster access times than the older ST-506 product lines.

The most interesting developments in the DEC environment involve third-party activity on the Q-bus, suggests Phil Devin, senior storage analyst at Dataquest Inc. (San Jose, CA). He points out that DEC has traditionally been on the cutting edge of commercial technology, but that has changed. "Now they seem to be stagnant as far as innovative storage goes.' Devin contends that this means there is probably more opportunity than ever before for third-party vendors, despite the fact that DEC exercises tight legal control over who supports its line of BI-based VAXes.



Figure 1—Autromeda Systems Inc.'s ESDC represents the future of controllers. Packed with logic and a large 1-Mbyte cache that can be expanded to 16 Mbytes, the board uses programmable logic cell arrays that can be reprogrammed by the microcode. A variety of microcode levels and revisions are available for the board from Andromeda, and can be downloaded by calling Andromeda's support computer.

# **Moving Away**

It may be too late for DEC to woo some traditional DEC-compatible manufacturers back onto native DEC buses. The industry has taken DEC's not-so-subtle hints and is moving off of native DEC buses onto more-easilysupported bus architectures such as Multibus, NuBus, and VME. "Everyone is looking for other markets," says Jim Reynolds, president of Andromeda Systems Inc. Reynolds has been in the DEC-compatible market for eleven years. "The move toward other architectures is so rapid," claims Reynolds,

"that even if DEC eased licensing restrictions today, the investments in time and money we've already made would still sweep us all away."

#### **Real Problems**

"There's a basic conflict within DEC between its marketing people and its engineers," says I. Dal Allan of ENDL Consulting (Saratoga, CA). "The marketing people want standards; the engineers want proprietary technology." The marketing people have gotten their way in communications, according to Allan, but the engineers

continue to control the BI and mass storage options—a situation that could prove fatal.

"The marketing people need to be able to tell engineering that if they can't design and manufacture the product within a certain amount of time, then marketing is going to go outside the company to get it." says Allan. This important type of internal leveraging is critical to remaining competitive, according to Allan, and is one of the most remarkable and important characteristics of the widespread use of standards in the computer industry.

The situation developing with the BI and DEC's controller and subsystem offerings isn't surprising. Everyone except DEC, it seems, saw it coming. The company is going to have to introduce some pretty amazing new products-and soon-if it wants BI options to keep up with what's available industry-wide. Q-bus offerings are being kept state of the art by the third-party vendor, but surely this 16-bit bus has a life span of only a few more years, possibly ending with the MicroVAX III.

#### **Spot Check**

The trend toward intelligent interfaces started more than four years ago in the general industry and began finding its way in the DEC world more than a year ago (see "Evolving Disk Interface Standards Shaped by Digital Third Party," Hardcopy, page 40, April 1987). And, it is gaining momentum, as evidenced by several recent controller introductions. For example, TD Systems Inc.'s Viking/QDT and UDT SCSI controllers for the Q-bus and Unibus, respeccontinued on sector 18

WITH UNIVERSE BASIC



BASIC plus II software.

UNIVERSE BASIC allows you to avoid the DEC route where the Road Stops Too Soon by offering you the new road to UNIX, and the very latest hardware and software technology available from the many UNIVERSE BAS authorised distributors.

With its Interpreter, Translator/Compiler and C-ISAM Interface

### **UNIVERSE BASIC**

**SECURES YOUR** Investment in existing

applications

**EXTENDS YOUR** Choice of available

**PROVIDES** 

hardware

MINIMISES Implementation costs and

time scales

Protection from

can acquire 'future-proof' computing, please, contact the UNIVERSE BASIC product manager for details of authorised UNIVERSE



# **Datavision**

Tim Fitzpatrick 57 North Main St. Suite E Hartford, Wisconsin 53027 Tel: (414) 673-7041

#### **GOULD Electronics**

VAR: Sauer Computer Systems 1750 South Brentwood St. Louis, Missouri 63144 (314) 962-8382

CIRCLE 470 ON READER CARD




Figure 2—Qualogy Inc.'s QLC-1000 TMSCP controller for optical subsystems represents a trend in optical storage controllers toward the controller handling all the special software requirements of the subsystem by plug-compatible support of standard DEC drivers. Previously, DEC-compatible optical subsystems required special driver software. Dedicated, special-function controllers of this type represent an important contribution third-party hardware manufacturers make within the DEC environment.

continued from sector 16 tively, combine Mass Storage Control Protocol (MSCP) and Tape Mass Storage Control Protocol (TMSCP) to support sequential and random devices on the same SCSI bus. Additionally, Andromeda's ESDC ESDI controller (Figure 1) features the same capabilities of its earlier SMDC counterpart for Storage Module Drive (SMD) drives (including a 16-Mbyte cache and user-service port for monitoring cache activity and downloading microcode from Andromeda's dial-up support computer).

Two other introductions are Qualogy Inc.'s QLC-1000 TMSCP SCSI optical controller (Figure 2), which is tailored to support optical disks by combining SCSI and DEC's TMSCP tape protocol, and CMD Technology Inc.'s CQD-120 SCSI controller for the Q-bus (Figure 3). The CQD-120 is a SCSI subsystem that includes a miniature, on-board, 100-Mbyte Winchester. To keep pace

with the growing demands of DEC customers, CMD is also offering SCSI controllers that support both MSCP and TMSCP. This capability is available on the CQD-120, but at a unit cost of almost \$4,000.

Taking advantage of the storage holes left by DEC, Exsys Storage Systems (formed by a group of ex-System Industries employees) has announced a board that allows you to attach ESDI devices to DEC VAXclusters and BI-bus computers. The attachments are made via the DEC KDB-50 controller and HSC-50 and HSC-70 cluster controllers. The Exsys RACE (RA-Compatible ESDI) product fits between the SDI controller and an ESDI device, giving you the option of adding a wide variety of state-of-theart, high-speed, high-capacity 5.25-in. Winchester ESDI disk drives. Emulex Corp. is also offering SDI-to-ESDI links, in addition to its SMDI SDI-to-SMD product that

it's been selling since last year. These approaches do, however, add an extra component to the storage system. SDI interfaces are also available on the DEC UDA-50 and KDA-50 controller boards for the Unibus and Q-bus, respectively.

#### Link to the BI

The move toward support of DEC's BI systems via interconnect schemes like Exsys' is gaining momentum—they offer one of the few routes DEC-compatible controller and subsystem manufacturers can take—even though these products offer only moderate increases in performance over their DEC counterparts (tied, as they are, to DEC controllers).

System Industries claims to have found a healthy market for the "C" series of BI and VAXcluster subsystems using high-performance SMD drives.

System Industries is also in the process of cloning the BIIC—the proprietary BI interface chip that DEC sells only to its licensees. EMC Corp. continues to pick this lock, too. But in the nearly three years that the BI has been on the market, no one successfully challenged DEC on its rights to the bus.

Other companies, such as Distributed Logic Corp. and Micro Technology Inc., are looking at supporting the BI as well. DILOG is already offering "RA-compatible" (plug-compatible with SDI

continued on sector 20



Figure 3—The CMD Technology Inc. CQD-120 SCSI subsystem on a quad board is the latest in "hard card" support for the Q-bus. The subsystem functions as a standard SCSI host adapter, controlling up to seven devices, but supports a 100-Mbyte 3.25-in. Winchester as well. CMD offers a variety of other "hard cards" also.

# Complex document production. Simple method to get there. This is WORD-11.

The ultimate in VAX word processing.

This is a WORD-11 document, and this is how we did it.

Set up newspaper columns format—
2 to 16 columns :10
Type document and check spelling 3:15

Transfer graphics :16
Print document 1:00

Total time: 4 min., 41 sec. Calculated on a per page basis of columned documents and graphics.

That's it, WORD-11—simple operations, great results, and business documents that have character. For over ten years we have been perfecting WORD-11—refining it, making it faster, easier to use, and expanding the features

Now with release 4.1 we have achieved a long sought after level in VAX/VMS word processing.

WORD-11 is now the unquestionable leader in ease of operation. With optional menus, on-line help, and a color coded keyboard, a new user can be writing simple pieces in 30 minutes. The majority of editing functions require only 1 or 2 key strokes, making all operational skills come very quickly. In addition, the transition from other word processing programs is more forgetting a lot of operations you don't need rather than learning new skills.

WORD-11 delivers even more cost effectiveness to word processing with efficient

resource

usage—which translates to more users on your system.

Some features may seem like just subtle differences, but sometimes subtle differences produce more than just subtle results in speed and clarity. The bottom line is that WORD-11 delivers the highest level of speed, simplicity, and cost saving efficiency, plus the fullest functionality of any word processing package in the DEC market today.

All this and total system application—from VAX 8978 to Micro VAX 2000—WORD-11 performs brilliantly on all VAX systems.

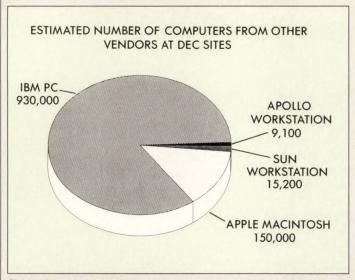
For more information about WORD-11 call, or write.

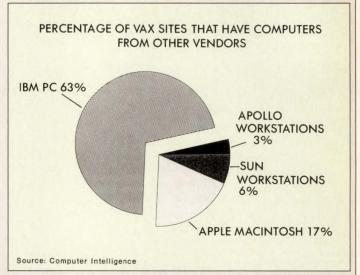


Data Processing Design, Inc.

1400 N. Brasher Street Anaheim, CA 92807 1-800-843-1317 USA 1-714-970-1515 California 1-416-225-7788 Canada

CIRCLE 434 ON READER CARD
See us at DEXPO/Spring—Booth #100





The number of personal computers and non-DEC workstations at VAX sites is growing at an astounding rate. Computer Intelligence estimates that 23% of all DEC VT100 and VT200 terminals are actually PCs running emulation software. And many of the workstations, as well as PCs, are networked to the VAXes by Ethernet.

continued from sector 18

controllers) SMD and ESDI subsystems, and Micro Technology is in the process of developing similar products. Spokesmen from both companies indicated that they are moving toward more of an "end-user support" orientation (as opposed to relying strictly on volume sales of controllers as mass-market commodity items). Especially in the case of DILOG, with its acquisition of Plessey Peripherals, the trend among the traditional DEC-compatible controller manufacturers is toward making more dollars in the subsystem business-and there are virtually no new players coming into either the controller or the subsystem businesses from outside the DEC environment.

#### Greener Pastures

The smart companies are seizing new opportunities. Emulex has a line of VME bus products, and the same is expected soon from DILOG. Scientific Micro Systems has decided to limit its DEC controller offerings to its multifunction controllers for the Q-bus, while focusing on also supplying VME and Macintosh products for the DEC

environment.

VME activity in the DEC environment is racing along, and it's expected that VMEbased workstations from Sun and Motorola could soon overwhelm the MicroVAX. Webster Computer Corp. has begun full-scale VME development efforts in Australia, and we'll soon be seeing Webster VME boards in the United States. In addition, a variety of products already exists for opening VAXes and PDPs to industry-standard bus structures (see "High-Performance Extensions Break Out of the DEC Cage." Hardcopy, page 34, March

This isn't happening by accident: Apple Computer Inc. and Sun Microsystems Inc., the two best examples, are opening their arms and their systems to DEC's traditional third party, recognizing all the potential there. Andromeda, for example, is considering developing a line of NuBus products.

Similarly, Trimarchi Associates Inc. (State College, PA) is finding new revenue by supporting Sun workstations. Trimarchi was once an all-DEC controller and subsystem shop, but now claims 10% of its business is Sun compatible.

Even with a growing demand for ESDI and SMD controllers for a variety of buses, SCSI may soon prove to be the universal peripheral connection. Currently, 8-bit SCSI is starting to be

embedded into systems much like a serial port. But peripheral manufacturers are looking toward 16-bit SCSI-II for higher performance—a need that will most likely be filled by year end.

Additional information about the products or services described in this article can be obtained by contacting the company directly or circling the appropriate reader service number.

Andromeda Systems Inc. 9000 Eton Ave. Canoga Park, CA 91304 818-709-7600 Circle No. 120

CMD Technology Inc. 3851 S. Main St. Santa Ana, CA 92707 714-549-4422 Circle No. 127

Distributed Logic Corp. 1555 S. Sinclair St. Anaheim, CA 92806 714-937-5700 Circle No. 128

EMC Corp. 171 South St. Hopkinton, MA 01748 617-435-1000 Circle No. 129

Emulex Corp. 3545 Harbor Blvd. Costa Mesa, CA 92626 714-662-5600 Circle No. 130

Exsys Storage Systems 1340 Tully Rd., Ste. 301 San Jose, CA 95122 408-292-0343 Circle No. 131

Micro Technology Inc. 1620 Miraloma Ave. Placentia, CA 92670 714-632-7580 Circle No. 132

**Qualogy Inc.** 2241 Lundy Ave. San Jose, CA 95131 408-434-5200 **Circle No. 133** 

System Industries 560 Cottonwood Dr. Milpitas, CA 95035 408-432-1212 Circle No. 134

**TD Systems Inc.** 24 Payton St. Lowell, MA 01853 617-937-9465 **Circle No. 135** 

Webster Computer Corp. 1037 N. Fair Oaks Ave. Sunnyvale, CA 94089-2183 408-745-0660 Circle No. 136



# Who says you have to pay extra to get an ASCII terminal equipped with these three letters?

# Introducing the new family of IBM 3151 ASCII displays.

Now you can have the most versatile ASCII terminals IBM has ever made, for the lowest price IBM has ever offered. Our new 3151 family gives you more functions, and greater compatibility with more ASCII host system computers, for single unit purchase prices starting at less than \$400° per terminal.

# Three models and up to 16 emulations make them flexible.

The entry level Model 110 comes with 10 non-IBM emulations built in, and provides an 84-key keyboard with 12 definable function keys.

The full-function Models 310 and 410 come with 11 emulations, and are easily capable of more (such as DEC VT220/100/52<sup>™</sup> and WYSE WY-50/50 + <sup>™</sup>) by simply adding a new low-cost, slimline cartridge.

Their 102-key keyboards, equipped with up to 36 definable function keys, are also recappable, so you can adapt them to fit just about any program.

# We worked harder to make them easier to use.

Besides being designed for compatibility with other computers, IBM's new ASCII terminals are more compatible with people.

New 14" flat screen displays provide a nonglare viewing surface and smooth scrolling. Our 310 and 410 models also offer a choice of 80 or 132 column displays, with crisp character resolution, in green or amber-gold.

What's more, we built the logic into the monitors, making all three models more compact and more reliable.

However, the most important feature of our new displays isn't on the screen, but above it: the IBM name. IBM provides not only a choice of a one or three year warranty, but a tradition of quality, service and support.

It's no wonder these three letters have come to symbolize so much to so many people. And at these prices, they'll be even more in demand. For additional information, contact your IBM Marketing Representative, or call 1-800-IBM-2468 for a supplier near you.



Model 410

<sup>\*</sup> Prices subject to change without notice.

© IBM 1987. IBM is a registered trademark of the IBM Corporation. DEC VT220/100/52 are trademarks of Digital Equipment Corporation. WYSE WY-50/50 + is a trademark of WYSE Technology

# 32-BIT UNIX WORKSTATIONS: A GOOD BET ON WALL STREET

**by Lynn Haber,** East Coast Editor

espite the stock market's nosedive, last October 19th, Wall Street securities firms are still banking on high-performance, 32-bit UNIX workstations as the desktop device of choice for their information-intensive trade.

And major computer vendors in the financial market, such as Apollo Computer Inc., Digital Equipment Corp., and Sun Microsystems Inc., anticipate an even greater worldwide sales opportunity this year and are eagerly rallying the support of third-party suppliers to round out their product offerings.

Allan Grody, president of Financial Integroup Hold-

ings, a consulting company located in New York, estimates the market for financial market data services (including data feeds and desktop devices) will reach \$10.4 billion worldwide by 1990, up from \$2.3 billion in 1985.

With an ever-increasing amount of digital information, financial service and securities companies recognize the growing requirement to manipulate and manage data more efficiently.

Several companies already serving the trading community include Micrognosis Inc., QV Trading Systems Inc., Quotron Systems Inc., Rich Inc., and Transvik Inc.

#### Requirements Change

During the past few

years, deregulation, globalization, and new arbitrage opportunities in the financial marketplace, combined with the availability of digital ticker feeds versus the conventional video means of transmission, changed the type and level of service that organizations could provide to their customers.

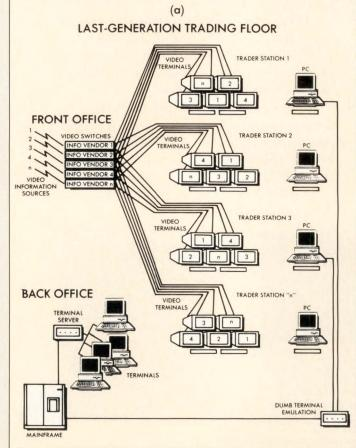
And, to maximize their competitive edge, many financial service companies recognized that faster, more versatile desktop computers were the key facilitator to achieving competitive advantage.

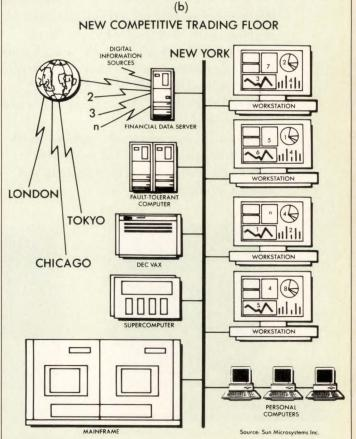
Craig Symons, vice president at the Gartner Group Inc., a consulting company located in Stamford, CT, says that 32-bit workstations allow traders working with real-time data to respond

quickly to changing market conditions, for example.

Processing speed, sophisticated graphics, display management capabilities, and networking features-the same workstation characteristics originally required for scientific and engineering applications-filled a niche in the financial service market that, industry participants contend, even the promises of the secondgeneration personal computer cannot fulfill. Common applications include calculating mortgage-backed securities, fixed-income trading, risk arbitrage, and portfolio management.

Bush Karbal, vice president of advanced technology at Bear Stearns & Co. Inc., New York, notes that, for the same price as an IBM PS/2,





Sophisticaled, computerized trading floors allow financial-service companies to offer higher-level services to their clients.

his organization can purchase UNIX-based workstations that he considers accomplished desktop devices.

"From the trader's point of view, you can get real-time information and manage and manipulate it quickly. And, from the development side, you can achieve faster and higher-quality results," he points out. During the past two years, Bear Stearns & Co. Inc. has installed between 100-200 Sun workstations that are used to develop front-end trading systems and generate software development. Such workstations are currently being considered for use by senior executives for office automation or sophisticated MIS applications as well, Karbal reports.

For such requirements, he contends, "The DOS operating system is a D-O-G."

#### Networking

In the fast-paced and rapidly changing financial service industry, traders seized new opportunities and spent millions on new computer systems while riding the bull market—often bypassing the kludge of the central processing organization.

"Many departments saw the possibilities of the new technology and abandoned central processing, and it soon became the norm to departmentalize," says Grody of Financial Integroup Holdings. The result of these independent buying sprees by departments, he contends, is that what was easy to cost justify during a bull market is not as easy to live with under the weight of a bear market.

As a result, system integration—networking workstation groups together as well as integrating frontand back-end systems—is today's priority for many organizations.

A typical computer configuration in a trading room consists of a minicomputer hooked to a ticker plant that receives data feeds in real time and sends the informa-

tion to individual workstations. In the past, traders had anywhere from three to a dozen or more 9-in. video terminals stacked on their desks, feeding them financial data. A single workstation not only conserves real estate on the desktop, but it also allows for data reduction, enabling traders to receive only that information which they want. Then, depending on a department's requirements, the local workstation network may or may not be tied to an VAX or an IBM mainframe for more complex analytical or database work.

Several Wall Street trend setters, such as Morgan Stanley & Co. and Goldman, Sachs & Co., have, reportedly, installed minisupercomputers from such vendors as Alliant Computer Systems Corp. and Convex Computer Corp.

So, while many firms, early on, recognized the importance of system interoperability and open architectures, today, system expandability, integration, and local- and wide-area networking features take on even greater importance as financial institutions continue to streamline their operations for the bull/bear market. For this reason, many industry analysts believe that DEC is well positioned to maintain a strong foothold in the financial market industry.

"DEC's product solution may be more appealing to MIS because it can offer a package—applications, networking, a computing migration path, and an operating system that offers data integration and security," says Gartner's Symons.

Don Bracken, industry marketing manager, capital markets, at DEC, agrees that the company's strength lies in its networking capability. "While the workstation itself is important, the data links and infrastructure to deliver that data are critical," he says.

One of the earliest thirdparty vendors to develop a DEC-based trading-support system that utilizes the functionality of DEC's VAXstation capabilities is Transvik. The Transvik System, according to David Rosensaft, company president and CEO, is a turnkey securities transaction and execution system designed to provide automated trading facilities for both existing markets and emerging markets worldwide.

Rosensaft says that the company chose DEC equipment because the product was based on a distributed architecture. "Users can expand both vertically and horizontally with the VAX architecture while retaining operating system continuity, and DEC also offers a repertoire of interfaces to a variety of installed systems from other vendors," he explains. "Additionally, DEC is recognized worldwide."

Transvik announced its system last Fall and is currently installing its first system in Europe. This system consists of approximately 100 VAXstation 2000's tied to a network of MicroVAXes. Last year, DEC was also awarded a \$30 million contract from Citicorp for a

worldwide trading platform.

#### The Battle Ahead

George Gardner, vice president of information systems at Arthur D. Little Inc., Cambridge, MA, contends that, while integrating the front- and back-room computing environments is a must for many financial service institutions, the task is a big one.

"I expect that things will keep churning around for a while as we're still seeing warfare among the entrenched suppliers of raw data and the newer workstation vendors," he explains. "Additionally, it's difficult to make heads or tails out of the myriad of available software."

Finally, Gardner notes that, before any single vendor can emerge on top in the financial services market, companies will have to develop expertise in application software that they currently lack.

# Additional information about the products or services described in this article can be obtained by contacting the company directly or circling the appropriate reader service number.

Alliant Computer Systems Corp. One Monarch Dr. Littleton, MA 01460 617-486-4950 Circle No. 104

Apollo Computer Inc. 330 Billerica Rd. Chelmsford, MA 01824 617-256-6600 Circle No. 105

Convex Computer Corp. 701 N. Plano Rd. Richardson, TX 75081 214-952-0200 Circle No. 106

Digital Equipment Corp. Maynard, MA 01754-2571 617-490-8365 Circle No. 113

Micrognosis Inc. 100 Saw Mill Rd. Danbury, CT 06810 203-794-0347 Circle No. 107 QV Trading Systems Inc. 11 Broadway New York, NY 10004 212-344-8470 Circle No. 108

Quotron Systems Inc. 5454 Beethoven St. Los Angeles, CA 90066-0914 213-827-4600 Circle No. 109

Rich Inc. 3531-35 N. Martens St. Franklin Park, IL 60131 312-678-3100 Circle No. 110

Sun Microsystems Inc. 2550 Garcia Ave. Mountain View, CA 94043 415-960-1300 Circle No. 111

Transvik Inc. 733 3rd Ave., Ste. 1200 New York, NY 10017 212-355-3575 Circle No. 112

# **NEWEST HIGH-END VAX MIGRATES CUSTOMERS TO MORE POWER**

by Lynn Haber, East Coast Editor

he ultimate benefit of Digital Equipment
Corp.'s recently introduced
VAX 8800 Series, which DEC claims is more than three times faster than the VAX 8700, is that it provides a migration path for current customers who are running out of processing steam.

"Although the announcement was primarily a software announcement," says Stephen Dube, senior vice president at Shearson Lehman Hutton, New York, "what it allows is for users to solve their upgrade problem."

The VAX 8800 Series—
comprised of the VAX 8810,
8820, 8830, 8840, and 8842 (a
turnkey cluster configuration)—is viewed as less of an
attempt by DEC to attract
IBM Corp. mainframe users
than it is an attempt to dissuade DEC's current installed base from buying Big
Blue's powerful mainframes.

The heart of the DEC announcement lies in the company's implementation of symmetric multiprocessing (SMP)—the ability to incorporate multiple processors in a single VAX machine—under the VMS operating system. Unlike DEC's existing clustered configurations, SMP presents a single-system image.

According to DEC, the new series technology is based on the VAX 8700which was renamed the VAX 8810—and can incorporate up to four, tightly coupled VAX processors in a single system. By incorporating SMP in VMS, the system delivers balanced performance across applications. Additionally, VMS, with SMP support, manages system resources and, therefore, the user sees the same VMS interface as in a single-processor system.



DEC's New VAX 8840 Incorporates four processors and 128 Mbytes of main memory.

#### A Closer Look

DEC reports that all models are available in up to four processor configurations (see Chart) and are compatible with existing VAX application software and hardware.

The 8800 Series computers support up to 512 Mbytes of main memory—double the previous capacity—and up to six VAXBI buses, which increases the available I/O bandwidth for disk controllers, VAXcluster adapters, Ethernet adapters, parallel devices, local communication devices, and VAXBI options provided by licensed third-party vendors, according to DEC.

DEC also boosted customer support for the high-end VAX Series to include a one-year warranty on all DEC hardware and software; 24-hour, seven-day, on-site hardware service; a dedicated account support manager; and a performance reporting service.

The new machines are available now and include a fully supported advance release of VMS V. 5, which is scheduled for general release this summer.

Prices of the 8800 Series range from \$592,000 to approximately \$1.7 million, depending on configuration.

Two products for new VAXcluster installations—the Startup and Services Package and the High Data Availability Package—which, DEC says, optimize support for the VAX 8840 and 8842 systems, were also introduced.

#### **Options For Users**

While the VAX 8800 Series is good news for DEC customers because it allows for system expandability via enhanced product selection, the other side of that scenario is that it may also generate confusion, contends Norman Weizer, a senior consultant with Arthur D. Little, a consulting company in Cambridge, MA.

"I think that DEC will now have to rationalize its product line to customers and give them a better grasp as to which way to go with the VAX line," he says.

Nevertheless, Weizner believes that the greatest customer interest in the new machines will come from medium-to-large commercial organizations to meet their office automation needs.


"The symmetrical multiprocessing capability of the Series 8800 is particularly valuable in instances where an organization has to run many jobs and they don't want the overhead associated with a VAXcluster," he says.

In a VAXcluster, each VAX computer runs a version of VMS, whereas only one version of VMS runs in the new VAX SMP configuration.

Shearson Lehman Hutton's Dube believes that both the commercial and the scientific markets will be interested in the VAX 8800 Series.

"For the majority of commercial applications, the benefit of the new machines is that they will run unaltered and users will see enhanced performance throughput," Dube says. "Some other applications, mainly scientific, will show significant improvement by rewriting them to maximize the machine's parallel processing capability."

Already, several thirdcontinued on sector 26



There is a friendlier way
to help train and support
your users. In fact, you may want
to put a welcome mat at your door.
With ProTRAINER or
ProSUPPORT, you can give
your users (and yourself) that
warm fuzzy feeling that comes
from accomplishment.
Like easily learning new software.
Or quality teaching.
Or quickly solving problems.
Consider the following features:



### □ Remote User Support

- Show and tell
- Interactive assistance
- Automatic documentation
- Includes the popular CONTRL software
- more

# □ User Domicile Training

- Pupil- or teacherinitiated linking
- In-progress linking
- Hand-raising
- Dialogue
- more

#### □ Classroom Demonstration

- Teacher/pupil input
- Dialoque
- Hand-raising
- Network support
- more

No more hiding in dark corners.
No more drawing straws.
Receive your warm fuzzies now
by using expert support software
from Clyde Digital Systems.



Call now. (801) 224-5306 371 East 800 South, Orem, UT 84058 EasyLink: 62128960 Telex: 469553

Soo us at DEVDO/Spring Booth #200

continued from sector 24 party software developers have announced products that take advantage of the SMP architecture, including Intera-ECL (Denver, CO) with its Eclipse 300 Reser-

voir Simulator software and Structural Dynamics Research Corp. (Milford, OH) with its Integrated Design Engineering Analysis Software (I-DEAS) product.

Dataquest expects that

DEC, over the next year, will also announce software refinements that utilize the VAX 8800 Series parallel processing capabilities.

In the final analysis, say industry consultants, while

not earth shattering, DEC's announcement was significant in that it now puts the company in a computing-power range that will, ultimately, broaden its market potential.

# A CLOSER LOOK AT THE VAX 8800 SERIES

# Sample Configurations: **VAX 8810**

- 60- x 74- x 30-in. cabinet occupies 15.5 square feet (1.44 square meters) of floor space
- One processor
- 48 Mbytes of main memory
- MicroPDP-11 console subsystem
- VMS operating system software license
- DECnet-VAX software end node license
- One Ethernet adapter
- One VAXBI bus
- One VAXcluster system adapter or one KDB50 local disk controller
- One-year DECservice hardware warranty including installation, 24-hour hardware telephone support, and on-site support during business hours
- Performance: Equivalent to VAX 8700
- Prices begin at \$543,900

#### **VAX 8820**

- 60- x 106- x 30-in.
   cabinet occupies 22.2
   square feet (2 square meters) of floor space
- Two processors
- 128 Mbytes of main memory
- MicroVAX II console subsystem with VT320 terminal, LA75 printer, 71-Mbyte RD53 fixed disk drive, and 95-Mbyte TK50 tape drive
- VMS operating system software license
- DECnet-VAX software end node license
- VAXcluster system software license
- One Ethernet adapter

- Two VAXBI buses
- One VAXcluster system adapter
- One-year hardware and software warranty, 24-hour/7-day on-site hardware service, account support manager, and Performance Reporting Service
- Performance: Up to 1.9 times the performance of VAX 8810
- Prices begin at \$833,700

#### **VAX 8830**

- 60- x 106- x 30-in. cabinet occupies 22.2 square feet (2 square meters) of floor space
- Three processors
- 128 Mbytes of main memory
- Micro VAX II console subsystem with VT320 terminal and LA75 printer, 71-Mbyte RD53 fixed disk drive, and 95-Mbyte TK50 tape drive
- VMS operating system software license
- DECnet-VAX software end node license
- VAXcluster system software license
- Two Ethernet adapters
- Two VAXBI buses
- One VAXcluster system adapter
- One-year hardware and software warranty, 24-hour/seven-day onsite hardware service, account support manager, Performance Reporting Service, and six-month resident software engineer
- Performance: Up to 2.8 times the performance of VAX 8810

• Prices begin at \$1,062,000


#### **VAX 8840**

- 60- x 106- x 30-in.
   cabinet occupies 22.2
   square feet (2 square meters) of floor space
- Four processors
- 128 Mbytes of main memory
- 2.5 Gbytes of disk storage
- Intelligent storage controller
- MicroVAX II console subsystem with VT320 terminal and LA75 printer, 71-Mbyte RD53 fixed disk drive, and 95-Mbyte TK50 tape drive
- VMS operating system software license
- DECnet-VAX software end node license
- VAXcluster system software license
- Two Ethernet adapters
- Two VAXBI buses
- One VAXcluster system adapter

- One-year hardware and software warranty, 24-hour/seven-day onsite hardware service, account support manager, Performance Reporting Service, and six-month resident software engineer
- Performance: Up to 3.7 times the performance of VAX 8810
- Prices begin at \$1,472,000

#### **VAX 8842**

- Two 8820 systems
- 2.5 Gbytes of disk storage
- Intelligent storage controller
- One-year hardware and software warranty, 24-hour/seven-day onsite hardware service, account support manager, Performance Reporting Service, and six-month resident software engineer
- Prices begin at \$1,577,000



# MORE THAN A DATABASE FOR THE DEPARTMENT COMPUTER

Over the noise of corporate issues, your department's computing needs are not always heard. In the stack of things to do, they often wait at the bottom of the pile.

**RDM** is the ONLY application developer designed specifically to get department software development done. More than just a database, **RDM** is a complete application development system AND full relational database — integrated into one flexible, table-driven tool.

**RDM's** table-driven technology is a generation beyond conventional database development. **RDM** supplies all the parameters that shape standard application components. You add your own custom-designed specifics. **RDM** eliminates the need to code and recode routine application features.

**RDM** is nonlanguage, fill-in-the-form application development. With no programming code to analyze, the learning curve is short and productivity increases. With or without software development specialists, you create the entire application: data input forms, summaries and reports, command menus, on-line help files and processes to validate and manipulate data. You'll implement even the most procedural tasks — without procedural language syntax.

After initial software development — your department's needs will evolve. RDM makes system modification and maintenance easy. You add new forms and reports — when you need to. You create new files or change data relationships — quickly. And without any change or rewrite, RDM applications will transfer and share data across 10 different operating systems. You save time and money with one software product for your VAX, PDP11 and IBM-PC.

Since 1980, RDM has been the choice of more than 2500 departmental application developers. For quick application development and easy maintenance, for increased productivity and extended portability, for stand-alone, integrated, distributed or networked systems . . . there's no better software solution than RDM.

Find out how your applications can rise to the top of the stack.

Call today.

800-362-6203 In Canada, call 800-255-6378





Interactive Technology, Inc. 460 Park Plaza West

10700 SW Beaverton-Hillsdale Highway Beaverton, OR 97005 503-644-0111 TLX 703920

See us at DEXPO/Spring—Booth #1022

VAX and PDP-11 are trademarks of Digital Equipment Corporation. IBM-PC is a trademark of IBM. RDM is a trademark of Interactive Technology, Inc.

# FIRST POSIX STANDARD REFLECTS DEC INPUT

by Edith Myers, Senior Editor

igital Equipment Corp. may have been dragged, kicking and screaming, into the UNIX world, but it's there in a big way now.

DEC's a major player in the IEEE POSIX (portable operating systems environment) standards effort that, this month, may yield the first of what will ultimately be several standards. A considerable amount of DEC input is reflected in the first document and, undoubtedly, will be reflected in its successors also.

#### Call It UNIX

The official IEEE 1003 working groups are saddled with developing standards for portable operating systems environments, and the goal of the IEEE work is to come up with a set of standards for portability with which any O/S could be made to comply. However, UNIX comes closest to compliance as the standards are now evolving and the O/S most people think of in relation to POSIX.

Jim Isaak, formerly of Charles River Data (Framingham, MA), heads the overall IEEE POSIX efforts and chairs the 1003.1 working group, a group Isaak characterizes as being one of the hot ones. Besides serving as an IEEE chair, Isaak now heads up DEC's internal POSIX strategy as well. "At Digital, we are committed to POSIX and currently have 15 people actively working in this area," says Isaak.

Isaak's 1003.1 working group, charged with developing the full-use specification for a POSIX system interface, was the first of seven IEEE working groups to complete its work, thus permitting an IEEE ballot this

past March and April. An IEEE consensus could result in an acceptable standard by mid-summer.

#### Meanwhile, at 180

Even though domestic balloting is expected to be swift, the vote at the International Standards Organization (ISO) level "will take a little bit longer. Possibly ending in June or July," says Isaak. Acceptance by ISO is critical and will eventually lead to the specification's becoming a Draft Interface Standard, which will ultimately go before a full plenary session of the international organization.

### Long Road to Go

Committee 1003.3, which is working on testing methods, will probably be next to get a document to IEEE ballot. Isaak expects this group's work to be complete sometime this fall. A 1000.0 committee, working on what he calls, "A Guide to the POSIX Open System, a description of the complete environment," should be complete by the end of the year.

Committee 1003.2, working on shells and tools, is 12 months away from complet-

ing its document, while committee 1003.4 on real-time extensions and 1003 on the Ada language should wind up work early in 1990. The final committee, 1003.6, on security issues, has no set time frame as yet.

#### POSIX vs. Ultrix

As these standards evolve, DEC undoubtedly will increase its commitment to both them and Ultrix—DEC's own UNIX-like operating system. A clear indication of this was DECwindows, which came out of an Ultrix environment and is now available for Ultrix systems, while a VMS version isn't due out until later this year.

"DEC's support staff for Ultrix has been equal to that of VMS for two years now," says Gig Graham, software management strategies program director for The Gartner Group (Stanford, CO). "DEC has been one of the top beneficiaries of the UNIX marketplace," he adds. "It [DEC] hasn't had UNIX at the core of its business strategy in the past, but that's changing."

Recently, the Integrated Office Systems (IOS) soft-

ware marketplace belonged almost exclusively to proprietary vendors until independent UNIX software licenses began to make an impact. Figure 1 illustrates the installed base of IOS software in the United States at the end of 1986 by licenses (a) and users (b). DEC's share of these markets jumps from 11% of the licenses to a whopping 42% of the users. DEC is now trying to merge these two markets using its UNIX-based Ultrix operating system.

"A momentum is building. There are a lot of people, and I am one of them, who think UNIX works best in a VAX environment," says Graham.

Meanwhile, per Isaak, the National Bureau of Standards (NBS) adopted the 1003.1 document and announced it as an interim Federal Information Processing Standard. NBS developed a validation test suite for the interface and just about every computer vendor that offers a UNIX-like operating system, including DEC, will be a beta test site.

Isaak is of the opinion that DEC will announce a continued on sector 30

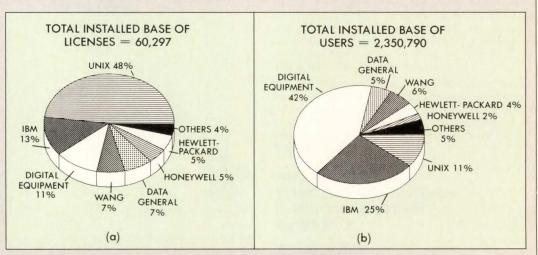



Figure 1—The installed hase of integrated Office Systems (108) software in the U.S., as of March 1987, by licenses (a) and users (b), illustrates DEC's focus on the multiuser market.

# "It's easy looking at you, kid."



This is the screen that dreams are made of—the ADDS 2020. Its unique 70 Hz refresh display gives a stunning flicker-free performance.

Included in the supporting cast are easy-to-read, double high and double high/wide characters; a choice of 80 or 132 column format; a 14" flat green, amber or white screen; operator selectable settings for brightness and contrast plus HelpNotes<sup>SM</sup> that let you program assistance messages directly into the terminal.

The 2020 also gives you intelligent desk accessories like a clock, alarm, calendar and a calculator that can work directly with your current application.

# A new screen star is born—the ADDS 2025.

Looking for technology above and beyond the 2020? Look at our newest screen star—the 2025.

The person pictured above is a celebrity look-alike. The estate has not authorized or approved the use of look-alikes.

We've added dual host capability; a 44 line display; 3 more emulations—VT 100, PC/Terminal and Viewpoint/78; plus an additional keyboard—the PS/2.

Screen test the ADDS 2020 or the ADDS 2025 today. It could be the beginning of a beautiful relationship. Or check out our entry-level 1010, the first terminal in its class to offer a bult-in parallel printer port. For more information call 1-800-622-2070.



Applied Digital Data Systems Inc.

A Subsidiary of NCR Corporation

100 Marcus Blvd., Hauppauge, NY 11788.

CIRCLE 416 ON PEADER CAPD

continued from sector 28

new POSIX-compliant version of Ultrix sometime this summer. He believes IBM will do the same with AIX and adds that AT&T has announced that its System V, V. 4 UNIX will offer POSIX conformity.

#### Ties to OSI

Isaak explains that the POSIX interface standard, as it stands, is, "communications neutral, network neutral, and neutral to protocols," adding, "we have been after applications portability, and networking applications typically are not portable." Communications issues will be addressed as the Open Systems Interconnect (OSI) model comes along. "Our efforts are tightly coupled to OSI."

Communications capability is a key issue to many UNIX standards watchers. Michael Tilson, president of HCR Corp. (Toronto), a UNIX systems software developer, is an avowed supporter of POSIX but warns that it isn't addressing communications issues yet. Graham (of The Gartner Group) agrees, but believes it will happen: "DEC, IBM, and

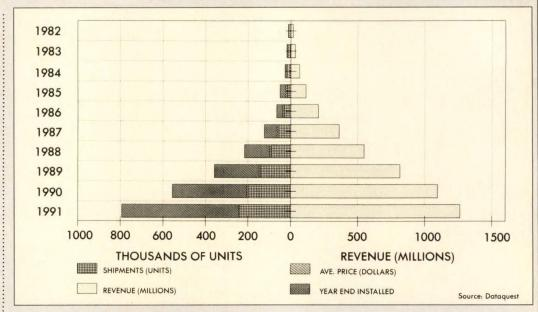


Figure 2—UNIX products from third-party suppliers are expected to increase as software developers introduce UNIX versions of their proprietary products.

AT&T all have a vested interest in seeing that this happens."

HCR's Tilson worries there will be efforts, "in some corner of DEC, to sell the world on POSIX as if it were the true UNIX standard. Then we might never have a true UNIX standard." He calls POSIX "a subset of UNIX and a step forward," but feels that the closest thing today to a true, full UNIX specification is AT&T's System V Interface Definition (SVID).

Isaak says there is overlap between SVID and the interface specification his committee has devised. "We rejected about 30% (of what's in SVID) because it isn't generic enough, particularly for distributed computing or for secure environments. Ours is a subroutine-driven interface which addresses a wider range of environments," says Isaak.

### Third Parties, Too

Third-party suppliers are beginning to recognize the importance of Ultrix. "Ultrix use is growing. More people are interested in it," says Jack Buell, vice president of Simpact Associates Inc. (San Diego, CA), which announced Ultrix support of communication interfaces for the VAXBI at UniForum last February in Dallas.

Per Simpact's Vice President of Data Communication Systems, Tom Stockey, "Native-mode VAXBI interfaces mean that Ultrix users can now take full advantage of the communications bandwidth of DEC's VAXBI bus." Simpact's new interfaces are based in a multi-port, singleslot ICP1632 front-end processor-the first DEC-licensed product for the VAXBI. Stockey feels that "it is especially important to offer this in light of the growing use of Ultrix and other flavors of UNIX on DEC's VAX machines.'

UNIX products from third-party suppliers are making a significant impact that is expected to increase (Figure 2) as software developers introduce UNIX versions of their proprietary products.

# WHERE DID UNIX COME FROM?

since 1981, UNIX has been proliferating in the worlds outside of academia (after Bell Labs lowered what had been an exorbitant license fee). Digital Equipment Corp. hardware has been associated with the UNIX operating system although DEC didn't rush to embrace it.

#### First on a PDP-7

Not many remember that UNIX was developed on a DEC computer—a PDP-7 in Bell Labs. One of its developers, Ken Thompson, had become dissatisfied with the Lab's available computer facilities. He uncovered the little-used PDP-7 and set to work to create what he hoped would be a more hospitable environment. His work sparked the interest of codeveloper Dennis Ritchie and together they moved UNIX up, first to an 11/20 and then to an 11/45.

The first company to offer a commercial UNIX product was Interactive Systems (Santa Monica, CA), which, today, is best known for its work for IBM on development of AIX. Interactive paid a hefty \$20,000 license fee when it was founded in 1977 to offer a UNIX-based programmer's workbench based on the PDP-11.

DEC noticed that its customers were using UNIX and, in 1983, introduced Ultrix, based on the Berkeley 4.2 version of UNIX. Ultrix was for use only with the PDP-11 then. The VAX version of Ultrix came later, as DEC realized that even VAX users were buying and running various flavors of UNIX.

In its early days, Ultrix may have been something of a step-sibling to VMS—not any more.

# **EXCLUSIVE FROM MILTOPE!**

Continuous Printing at 37/54/90 Pages per Minute Cut sheet printers available at 30/45/60/75 ppm

"WE CONNECT TO DEC"



Miltope's FAMILY of Non-Impact 'ion' deposition page printers affords letter quality printing at 'less than a penny' per page.

Miltope provides multifont alpha/numeric printout, "true" electronic forms overlay plus sophisticated graphics for generation of signatures, logos, bar codes, OCR and special characters.

Miltope's page printers eliminate time-consuming bottlenecks by combining speed, high-duty cycle, reliability and versatility in electronic printing systems that are plug-to-plug compatible and fully emulate:

- Xerox 3700/2700
- HP LaserJet Plus
- HPGL
- HASP
- QMS® MAGNUM® (Printronix Graphics)
- Standard Interfaces: Dataproducts or Centronics
- DEC Interfaces:

DEC UNIBUS-PDP11 and VAX11 Series
DEC Q BUS — LSI11, MICRO PDP 11 and MICROVAX
DEC X —DMF-32 Equivalent


 IBM Interfaces: 3211 — 3287 — System 3X 2780/3780 — 3270 — 3770 etc.

# The choice is YOURS!

MODEL	SPEED	FORMAT	RESOLUTION	MONTHLY VOLUME
3801	90 PPM	Continuous Form	240 × 240 DPI	Over 1 Million Pages
SERIES 75	75 PPM	Cut Sheet	240 × 240 DPI	Up to 1 Million Pages
SERIES 60	60 PPM	Cut Sheet	240 × 240 DPI	Up to 1 Million Pages
SERIES 54	54 PPM	Continuous Form	300 × 300 DPI	Over 250,000 Pages
SERIES 45	45 PPM	Cut Sheet	300 × 300 DPI	Up to 250,000 Pages
SERIES 37	37 PPM	Continuous Form	300 × 300 DPI	Over 250,000 Pages
SERIES 30	30 PPM	Cut Sheet	300 × 300 DPI	Up to 250,000 Pages

Cost Effective Printing and Dependable Nationwide Field Service have made Miltope the "Source" for ALL ion deposition printing systems.

"IMAGINE YOUR IMAGE"



1770 WALT WHITMAN ROAD • MELVILLE, NY 11747 • (516) 420-0200

# COLOR OUTPUT MAKES YOU LOOK GOOD

by Bonnie Brisson, Senior Copy Editor

ith the low cost and general availability of color printers contributing to the growing popularity of color graphics output, you should be aware of the application software and output media necessary to achieve maximum benefit. You can't simply install the printer and continue with your projects-something must drive the printer to print blue here and red there. And, you won't want to simply photocopy your dynamic color graphics and prepare a run-of-the-mill black and white program of presentation overheads for your important meetings. These are but two of the "opportunities for innovation" that drive the PC and general workstation marketplaces.


#### Color-Ware on Tap

Desktop publishing is pushing the use of color technology. With a large and growing installed base of desktop publishing systems, developers of color publishing programs, and eventually hardware, have a waiting market.

Current versions of Aldus Corp.'s PageMaker, Quark Inc.'s XPress, Apple Computer Inc.'s MacPublisher, and Xerox Corp.'s Ventura Publisher already include features for adding spot color. Although development of complete programs for economical, easy-to-use, four-color output from desktop publishing systems is in process, this facility is not yet available to the average PC user.

### Overheads by Key

The general availability of sophisticated four-color graphics programs, as well as desktop publishing with spot color, brings up the need for being able to cre-



Arkwright Inc.'s universal trans parency film, for use with inkjet printers from IBM, Tektronix, Canon, Xerox Corp./Diablo, and Digital Equipment Corp., is packaged in boxes of 50 sheets that retail for \$49.95.

ate four-color presentation overheads on your PC.

To put together a set of color transparencies, you can output directly to your color ink-jet printer onto projection/transparency film that accepts color ink. Arkwright Inc. offers a quick-drying, universal transparency film that accepts a full spectrum of colored inks. The surface of the film is engineered to reduce bleeding and promote consistent ink density. Such films are available for use with color-technology infrared reproduction and pen plotter applications, too.

The new, optically clear, polyester pen plotter transparency film for color output provides an ink-receiving surface that promotes rapid drying and higher resistance to smears and fingerprints. Arkwright markets its plotter transparency film in 8.5- x 11-in. and A4 sheet sizes as well as 13-in. x 50-ft. rolls.

### **Evolving Products**

The industry's hardware and software design engineers have seen the "writing on the wall" and are working desperately to be the first with new PC-compatible graphics products, including color xerographic copiers, color laser printers, and desktop publishing software with complete four-color capability.

Both the copier and the laser printer have been "en-

gineered" but have proved too complex and expensive to gain any acceptance into the PC marketplace. The application software is not of any value to the user until the peripheral hardware is successfully installed.

For instance, QMS Inc.'s new QMS printer employs a Mitsubishi thermal transfer print engine and integral QMS controller. However, this is not a laser printer, per se, and will cost approximately \$25,000. For the past 18 months, Precision Image Corp. has been successfully marketing a color output printer/plotter device employing electrostatic technology (see "Helical-Scan Technology: A New Twist to Graphic Output," Hardcopy, page 94, January 1988), but again, the cost is significant—approximately \$54,000.

#### Waiting for Tomorrow

Presently, Xerox (and the major Japanese vendors) is striving to perfect the plain-paper electrostatic copier so as to achieve four-color recognition and output at a reasonable price, and most major manufacturers of laser printers are working 'round the clock to offer a viable four-color alternative to their present product line.

Additional information about the products or services described in this article can be obtained by contacting the company directly or circling the appropriate reader service number.

Aldus Corp.

411 First Ave. S., Ste. 200 Seattle, WA 98104 206-622-5500 Circle No. 119

Apple Computer Inc. 10260 Bandley Dr. #1M Cupertino, CA 95014 408-973-3152 Circle No. 120

Arkwright Inc. Main St. Fiskeville, RI 02823 401-821-1000 Circle No. 121

Precision Image Corp. 501 Chesapeak Dr. Redwood City, CA 94063 415-366-8900 Circle No. 122

QMS Inc. One Magnum Pass Mobile, AL 36618 205-633-4300 Circle No. 123 Quark Inc. 300 S. Jackson, Ste. 100 Denver, CO 80209 303-934-2211 Circle No. 235

Xerox Corp. 880 Apollo St. El Segundo, CA 90245 213-333-6161 Circle No. 236

# HELXVMX

# The Best of Both Worlds





VAX. The best system architecture for organizational computing.

Macintosh. The best interface for personal computing.

Helix VMX. The best of both worlds.

- Helix VMX gives your VAX a Macintosh interface. Graphics, flexibility, ease-of-use, independent problem-solving, and the excitement of personal computing.
- Helix VMX gives your Macintosh users a VAX backbone. Power, system services, networking, security, and responsible access to corporate information resources.
- Helix VMX gives you a revolutionary, visual application development environment that lets you rapidly develop VAX-based software. These applications can be used from either Macintoshes or VT terminals.

"...a breakthrough software technology that exemplifies Digital's concept of what PC integration should mean."

Richard Smith

Business Development Manager, MicroVAX Systems Digital Equipment Corporation

Come See Us at DEXPO South 88, Booth #1808



# The LAN WorkPlace from Excelan: access straight from your desktop company-wide network.

With today's fast-paced business, your job can require all kinds of information from many locations throughout the company. You want to quickly and directly communicate with your workgroup server and other workgroups, tap into minis and mainframes, and access the corporate mail system — from your desktop, whenever you need to.

All of which calls for the LAN WorkPlace from Excelan, a family of products that uncomplicates everything — multiple operating systems, concurrency problems, gateway bottlenecks and every other obstacle to access — and turns a PC into a window on the entire world of corporate information.

#### It's all on your desktop.

Excelan's LAN WorkPlace products give you direct, transparent access to information from all parts of your company. With multi-tasking windows, you can run a database search, call up a collection of spreadsheets and graphics, and access companywide communications. All at once. All at your desk. You can work simultaneously with your chosen collection of resources.

What's even better, you don't have to learn any other operating systems or new sets of commands. Your entire network is accessible via the same familiar commands you've always used in operating systems such as PC-DOS, UNIX, or XENIX. You can also work much faster because all LAN WorkPlace products are intelligent and host-integrated. So all systems talk together the fastest way possible. You don't have to wait for data to trickle through gateways. Instead, you get what you want, when you want. And you multiply your own productivity by the power of all the company's systems.

#### All the right stuff.

Today Excelan connects you to the broadest range of systems available — PCs, Macs, DECs, minis, mainframes and more. We work with the broadest range of operating systems from PC-DOS, XENIX, NetWare and Macintosh OS to VMS and UNIX. We give you Multibus, VMEbus, Q-bus, UNIBUS, PC-Bus, and more. And all popular applications such as FTP, TELNET, SMTP and a variety of DFS packages. You can't get a more complete, high-

performance networking system from any other company.

And since the LAN WorkPlace products are built on industry standards — Ethernet, TCP/IP, BSD Sockets, TLI, NETBIOS, NetWare, SMB and more, you can take advantage of all new computer products and applications as they come along.

In short, the LAN WorkPlace covers it all. So you can concentrate on business instead of computers.

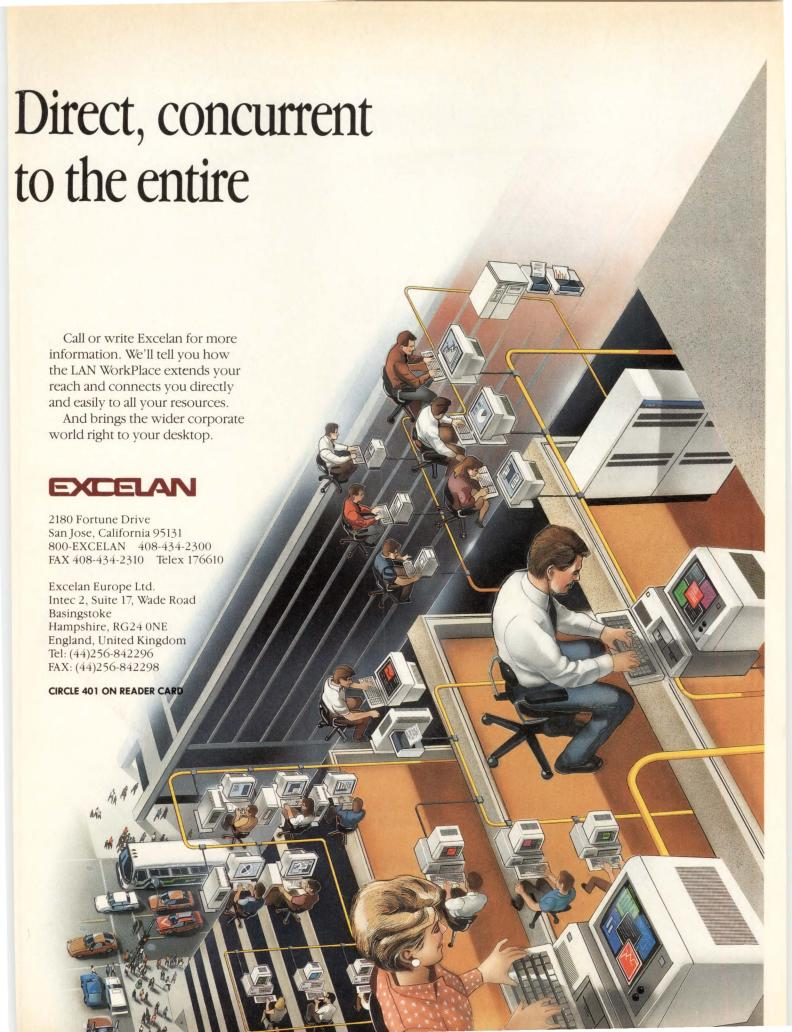
#### A secure, far-reaching future.

With its LAN WorkPlace products, Excelan gives your company a foundation you can build on for years to come. Because we've built on standards from the start, we can quickly support the new standards as they emerge using the LAN WorkPlace modular architecture.

Excelan has thousands of high performance systems at work in the real world, so they're tried and true. And to keep them that way, we provide support experts and back every Excelan product with the industry's best warranties. We'll always be there when you need us.


It's all part of the Excelan® Plan.

# Excelan. Now you can Plan for the future!




# MEMORIES YOU WILL NEVER FORGET!!

MEMORY FOR THE IBM PERSONAL SYSTEM/2 MODEL 50/60



#### CI-PMI-EDC

- · Full PMI support
- Single bit error correction, double bit error detection
- · Runs complete DEC diagnostics
- · 4 megabytes on one board
- . Control Status Register (CSR)
- Block mode DMA



### CI-QBUS-EDC LSI-11, J-11, MICROVAX I

- Single bit error correction, double bit error detection
- · Runs complete DEC diagnostics
- · Dual width card
- 2 or 4 megabytes on one board
- Block Mode DMA


#### **Additional Qbus Memories**

- CI-1173: 4 megabyte block-mode
- CI-1173-EDC: 2 megabyte error detecting and correcting w/block-mode
- CI-1123+: 1 megabyte dual width




#### **CI-MICRO-11 QBUS SYSTEMS**

- LSI-11/23 or 11/73 CPU
- 256KB-4MB memory,
   20MB-150MB Winchester,
   51/4" or 8" dual floppy, or
   cart. tape, serial ports, 4×8 backplane,
   power supply all in a rack/table-top chassis.



#### CI-MIV16

- 4, 8 and 16 megabytes on one board
- · On-board parity
- Plug compatible to any MicroVAX II
- Completely hardware and software compatible with the MicroVAX II



#### CI-MIV8-EDC

- Single bit error correction, double bit error detection
- · 8 megabytes on one board
- MicroVAX II hardware and software compatible
- Control Status Register (CSR)
- MicroVAX error logger support



CHRISLIN ALSO CARRIES STATE-OF-THE-ART MEMORIES FOR VAX, VMEbus, MULTIBUS, IBM PC or RT

Chrislin Industries Caribe, Inc.

Call Toll Free: 800-468-0736 (est.

P.O. BOX 1657 SAN JUAN, PR 00629 TELE. 809-876-5205 TELEX 345-4170 (CHRISLN PD) 31332 VIA COLINAS, WESTLAKE VILLAGE, CA 91362 TELE. 818-991-2254

FAX NO. (809) 876-6140

REPRESENTATIVES: CANADA—TECH-TREK, ONTARIO (416) 238-0366 MONTREAL—(514) 337-7540 WEST GERMANY—DEMA COMPUTERTECHNIK (089) 272-3240 SWITZERLAND—DAP (01) 948-0580

PMI, PDP, QBUS, LSI-11, J-11, MicroVAX, VAX are trademarks of Digital Equipment Corporation. IBM is a trademark of International Business Machines. MULTIBUS is a trademark of Intel Corporation, IBM Personal System/2 is a trademark of International Business Machines.

## T HE MASS. REPORT

#### UNIX as an "open standard"

he recent agreements between AT&T, keeper of the UNIX flame, and Sun Microsystems, developer of the Scalable Processor Architecture (SPARC) Reduced Instruction Set Computer (RISC), have many competing computer firms up in arms. Competitors, including such heavy hitters as Apple, Apollo, Data General, Digital Equipment Corp., Hewlett-Packard, Honeywell-Bull, NCR, Prime, and Unisys, are concerned that AT&T's exclusive contract with Sun for Release 4 of UNIX System V will produce a UNIX optimized for the SPARC. Should this happen, say Sun's competitors, UNIX will cease to be an open standard, or at the least no longer remain a neutral battleground upon which to field their own UNIX platforms. These concerns were exacerbated by the January announcement of AT&T's intention to purchase 20% stake in Sun over the next three vears.

UNIX, as most of us remember, has an unusual history full of contradictions. Characterized as a multiuser system, it was designed by Ken Thompson at AT&T's Bell Telephone Laboratories for internal use as a single-user system (hence its name, a revision of MULTICS, the multiuser system on which it was developed). Designed to run on DEC computers (the PDP-7 series), it was at first not accepted by DEC as an alternative O/S product for distribution to its customers. UNIX is now one of the most portable of operating systems (it's implemented entirely in the higher-level C language), but was originally written in machine-specific assembler code. And while UNIX has now attracted major commercial attention, it wasn't offered to end users until 1978, 19 years after its first implementation. That first offering came from Onyx Systems, not AT&T, and it was for Onyx', not DEC's, systems.

Today there are several AT&T ver-: matters.

sions of UNIX, more than a dozen major versions of UNIX developed under AT&T license (including DEC's Ultrix and Microsoft's XENIX), and at least that many unlicensed (by AT&T) "work-alike" systems (for instance, Charles River Data Systems' UNOS and Mark Williams Co.'s "Coherent"). It's no wonder that hackles are raised at the possibility that control of UNIX' development might tighten.

Ironically, past concerns have emphasized just the opposite aspect of UNIX as an "open standard"—the possibility that multiple versions would create an ambiguous "pseudostandard." Significant enhancements to UNIX developed outside AT&T, notably in the late '70s at the University of California at Berkeley and subsequently adopted by other UNIX developers, threatened to dissipate UNIX' monolithic image. To prevent that, UNIX developers, including AT&T, organized a standardsetting committee in 1981 to establish, if not enforce conformance, at least "traceability" to a standard UNIX version. That version took the form of AT&T's UNIX System V announced in 1983, which incorporated many of the Berkeley enhancements. Similarly, forthcoming modifications (Release 4) are expected to conform to the IEEE POSIX standard for portability. (See "First POSIX Standard Reflects DEC Input." this issue, page 28.)

#### Real Issues and Possibilities

With that background, it's clear the current brouhaha about UNIX becoming something other than an "open standard" has less to do with "standard" issues than with "open" issues. And, of those issues, the two most relevant are "Could a 'standard' UNIX be optimized to a particular processor?" and "If it could be done, would it be done?" The first involves technical issues; the second, practical matters.

The technical issues could be debated forever, but on balance, the answer would have to be "Yes, UNIX could be optimized to a particular processor." In the "real world," that's done all the time. The simplest definition of any operating system is "software that makes the hardware run." An operating system without hardware is simply a collection of resource-management programs without resources, and hardware without an operating system is junk. Operating systems are developed on hardware for hardware. To the extent that UNIX remains an "open" standard, it must continue being minimally dependent on any "real" devices, including any particular processors. But make no mistake: its development must target some processor that may or may not be the same as the host processor on which it is developed.

The catch—or saving grace (depending on whether you're an end user or a systems manufacturer)—is that this targeted processor need not be real, but a "virtual" machine that exists only as a concept. Indeed, some complete systems have been designed in just that way, with the hardware developed to optimize pre-existing software. Western Digital's "P-machine," for example, was a processor optimized to Pascal. Most coprocessors also originated that way, as have complete systems specialized for communications, graphics, and database applications. Systems designers attempt to strike a balance between hardware and software, following the dictum that "any task implemented in software can be implemented in hardware, and vice versa."

More often, however, operating systems are targeted to existing computers and "ported" to others. This can be a herculean task if little similarity exists between the original and new computers. The good news is that it's *always* possible! For this users are indebted to Alan Turing, whose



- High speed SRAM 35ns
- Battery backup for memory retention
- VMEbus (Rev C) compatible
- Placement boundaries 64K byte or larger
- User selectable starting and ending address
- LED indicators for valid select and error

FOR MORE INFORMATION CALL (800) 233-1837 In Calif. (714) 261-8811

NISSHO

17310 Red Hill Avenue, Suite 200, Irvine, California 92714 FAX (714) 261-8819, TLX 181-308 CIRCLE 432 ON READER CARD work on finite-state machines (digital computers) guarantees us that even the simplest computer can perform the tasks of its more complex brethren. (You can prove this by programming your Commodore 64 to perform the same weather simulations running on Cray computers. Me? I've got a bus to catch.) So Sun may indeed target UNIX to the Sun SPARC, in which case that version of UNIX would be optimized to SPARC and unrecognizable as UNIX.

It also wouldn't surprise me to hear Sun argue that such a development would be a great contribution to the UNIX watershed. SPARC, because of its RISC architecture, resembles a virtual machine more than, say, an AT&T 3B2 computer, which will probably be the first real target for Release 4. I would also expect Sun to point out that SPARC is itself offered as a standard. Those would've been substantial arguments for UNIX, Version 0.000001; but for UNIX V/Rel. 4, they'd be nonsense.

All of which brings us to the practical matters, and my reasons for believing Sun will not/cannot seriously jeopardize UNIX' open-standard status. First, AT&T, regardless of its equity interest in Sun and any plans to adopt SPARC, also competes to some degree with Sun and doesn't need a SPARCed UNIX any more than does, for example, DEC. (Probably a lot less, considering that AT&T's use of a nonproprietary processor, coupled with its own unspectacular architecture, dependence on OEM peripherals, and a standard operating system, would leave little room for adding value.)

Second, for the reasons mentioned, even the idea of "optimizing" UNIX for one processor is ambiguous. An operating system—as implemented on a real computer—is an enormous collection of individual programs, of which only those at the highest, processor-independent level (the only level offered under AT&T license as UNIX) can be efficiently written in a higher-level language. Typically, tens of thousands of lines of additional nanosecond-stingy machine code are directed toward such intensely iterative device- and processor-specific functions as memory :

management and peripheral control. The job of writing that code is what constitutes the "porting" process, and that process will remain as distinct and difficult for SPARC-based machines as for any others.

Third, it's self-defeating for AT&T to allow Sun to tamper with any code that affected UNIX at the application (or device-and processor-specific) level. The rest of the industry has already indicated it won't stand for it, and AT&T would lose too much prestige and money if its version of UNIX became less acceptable as a standard. Everyone would lose.

Does all this mean that Sun's competitors should sit back and let AT&T and Sun go their merry way? Absolutely not! UNIX is too important to the industry to entrust its future into so few hands. Decisions must still be made and alternatives chosen. Everyone should have the opportunity to review and contribute. Sun could, for example, decide to build into Release 4 more dependence on a graphical interface. (What might Sun have in mind for its own UNIX ports? Wait, I'm getting a vision ... four letters ... NEWS, Sun's own graphic environment.) The entire industry should have a say in such decisions.

AT&T should support and encourage overview and guidance committees. It should welcome contributions, and by seriously considering them, might pare months from development. Everyone would benefit, as would the continued perception of UNIX as a truly open standard. On that point, there's one more action AT&T might take: coming down on Sun for prematurely promoting SPARC as a privileged UNIX machine. Motorola currently has more right to that claim. The first time I heard microprocessors so closely linked with UNIX was in the late '70s. when National Semiconductor announced its 32000 line. Until we have Release 4 both of those earlier claims have more substance.

#### Reader Interest Level

High Medium Low Circle No. 273 Circle No. 275 Circle No. 277

# THE MASS STORAGE WORLD OF CMS ENHANCEMENTS



CMS understands that enhancing your personal computer can make a world of difference! That's why we offer personal computer users a complete line of enhancement products. Our superior quality and exceptionally low prices are unparalleled anywhere on the globe—we're even confident enough to stand behind every product we sell with a full one year warranty.

Whether you use Apple, Compaq, DEC, IBM including PS/2, AT&T, any of the laptops or their compatibles, our state-of-the-art line of hard disk drives can provide anywhere from 20MB to an unbelievable 2.6 Gigabytes of additional storage.

And the world of CMS doesn't stop spinning there. Because we've put ourselves on the map by providing a full range of products to meet any of your enhancement needs. We've got you covered with everything from floppy disk drives and tape back-ups to add-in boards, surge suppressors and

media. We've got it all! And you can count on CMS to continue bringing you the best today as well as tomorrow, with the same commitment to excellence that has made us a leader worldwide.

So call one of our dealers today, or phone CMS directly at 714-259-9555 for more information or the dealer nearest you. And remember. When it comes to your mass storage needs...we can give you the world.

#### CMS Enhancements, Inc.



1372 Valencia Avenue, Tustin, CA 92680 (714) 259-9555 Telex (023) 371-8711 FAX (714) 549-4004



# INTELLIGENT



#### PERIPHERAL INTERFACES SUPPORT HIGH-PERFORMANCE, NETWORKED SYSTEMS

# TAKING ON THE ROLE OF INFORMATION HIGHWAY AND TRAFFIC COP, PERIPHERAL CONTROLLERS LINK CPUs WITH SUPPORT STORAGE DEVICES, ENSURING THAT PERFORMANCE IS TUNED TO THE APPLICATION AT HAND

#### by the HC/WG Laboratory Staff

lthough design extensions of the current device-level peripheral interfaces, such as Storage Module Device (SMD-E) and Enhanced Small Device Interface (ESDI), are proving capable of supporting larger data files and higher transmission speeds, they cannot provide the device intelligence necessary for high-level multitasking, multiuser operations. Intelligent in-

Intelligent interfaces, such as the Enhanced Small Device Interface (ESDI), Intelligent Peripheral Interface (IPI), and Small Computer Systems Interface (SCSI), depicted here, are making it possible for storage devices to graduate to greater performance. This example of smart approaches to interfaces shows a Sabre 1230 8-in. Winchester disk drive with IPI. This artwork was created exclusively for Hardcopy by Control Data Corp., Data Storage Products Group. (Photography by Glen Sikler Studios, Minneapolis, MN).

terface standards, such as Small Computer Systems Interface (SCSI) and Intelligent Peripheral Interface (IPI), provide the capabilities needed by multiple-host and multiple-peripheral systems.

Unlike other board-level products that play a nominal role in today's high-performance computers, the peripheral interface board can often be the key ingredient to system performance.

In most applications, I/O controller performance is the key to high performance, not CPU speed. When data is transferred more quickly, more system bus bandwidth is available to handle demanding real-time applications. The slower the data transfer between a storage device and the CPU, the more "I/O bound" the system will be.

There are two broad categories of peripheral interface: the devicelevel interface and the intelligent interface.

Device-level interfaces are essentially "dumb," and the host CPU

manages all peripheral tasks such as head positioning, diagnostics, and error management. Peripheral controllers with intelligent interfaces take over these tasks from the CPU, making the peripheral almost transparent to the host system.

#### **Device-Level Interfaces**

Device-level interfaces have traditionally delivered higher performance than intelligent interfaces due to the overhead that is introduced by an additional processor in the data path of the intelligent interfaces. However, with careful tuning of system and peripheral, the performance of intelligent interfaces comes very close to device-level performance. And, intelligent interfaces offer the advantage of being flexible enough to

Coordinated by Edward Teja, responded to by Bill Brent; I. Dal Allan, I/O Columnist; and Richard Steincross, Senior Respondent— Hardware. meet performance levels of future peripheral products.

Device-level peripheral interfaces have served the computer industry well for many years. The slow, but sure, ST506/412 is still the most widely used disk interface in the industry (due mainly to its use in IBM PCs). QIC-36 and QIC-02 are the accepted tape drive interfaces. And the higher performance ESDI and SMD interfaces are still evolving to handle the ever-increasing number of higher-performance and higher-capacity

transparency allows integrators the flexibility to "plug-and-run" a wide variety of devices until the best mix for the application is found.

The bandwidth limitations of the device-level interfaces and the need for device transparency are probably the most compelling reasons for the development of intelligent interfaces.

#### Intelligent and Transparent

By decoupling the architecture of the peripheral device from the operating system, intelligent interfaces

SASI/SCSI ESDI DATA SEPARATION— LESS SUSCEPTIBLE TO NOISE/JITTER "PERFECT" DISK— AUTOMATIC ECC, RETRIES, DEFECT MANAGEMENT HIGHER TRANSFER RATE— LOGICAL ADDRESSING— DEVICE INDEPENDENCE DISK DRIVE-ENCODE/DECODE— ALLOWS USE OF RLL CODES INIVERSAL PERIPHERAL BUS EASY INTEGRATION INTO SYSTEMS DE FACTO STANDARD— WIDELY AVAILABLE, LOW COST CONTROLLERS ALLOWS HARD SECTORING-DEPENDABLE ADDRESS MARK DETECTION PARALLEL DATA TRANSFER/ PARITY BIT— FAST/DATA INTEGRITY ST506 /412 DIRECT ADDRESSING— APPROPRIATE FOR HIGHER PERFORMANCE DRIVES DATA BUFFERING— FASTER THROUGHPUT SINGLE CABLE— SIMPLIFIED CABLING CONFIGURATION SELF CONFIGURATION-REPORTS DRIVE PARAMETERS TO HOST

The difference between device interfaces (such as ESDI) and busbased interfaces (such as SCSI) lies in the nature of the functions they provide the system with. It's all a matter of which functions you want in the peripheral, and which you want in the controller. Device interfaces are simpler and less versatile.

disk drives—those with gigabyte capacities and transfer rates up to 3 Mbytes per second.

The SMD is presently the best known disk interface in high-performance systems, though ESDI is rapidly gaining acceptance. 5.25-in. ESDI drives with gigabyte storage capacities are expected from several vendors this year and will compete directly with the 8- and 14-in. SMD and SMD-E drives for the high-performance market.

However, the demands for performance are rapidly outstripping the capabilities of both SMD and ESDI. The 3-Mbyte-per-second transfer rate limit of these interfaces will be too slow for the next generation of high-performance systems. And, as the number of high-performance peripheral devices proliferates, system integrators will be looking for interfaces that permit them to separate the device specifics from the system hardware and software—essentially making the peripheral transparent to the CPU. This device

free system integrators from the necessity of modifying operating system software to accommodate differing peripheral devices.

Decoupling also frees the disk drive vendor to improve performance and increase capacity without any performance penalty from interface limitations on the CPU side.

#### Interface Assumes CPU Tasks

IPIs transfer many device-control functions from the system's CPU to the microprocessor of the controller, giving system integrators the device transparency they seek. Systems can achieve greater efficiency with intelligent interfaces because the CPU is freed from device-control tasks and can concentrate on what it does best—number crunching.

The intelligence provided in the interface can also relieve the operating system of tasks relating to data access optimization. Tasks such as queue processing, reconstituting fragmented files, and diagnostic functions can be handled by the con-

troller. Defect management, error correction, and retries, all essential functions currently handled by the operating system, can be assumed by the controller.

Intelligent controllers can also assume such functions as matching transfer rates between the CPU and the peripheral. This allows a rate change of the CPU or the peripheral, or both, without redesign.

At the system level, optimized partitioning of functions among the intelligent controller, the I/O processor, and the system software that drives both, results in increased throughput.

As system integrators plug in more peripherals, and the number of processors accessing those peripherals increases, other optional attributes of intelligent interfaces come into play. Bus arbitration, multithreading, direct copy, and overlapping operations are features that may not be necessary in systems using only one or two peripherals. But, in configurations that include multiple-host systems and several storage devices, these features are essential.


With these features comes the ability to mix or match peripheral devices. Disk drives, tape drives, printers, scanners, and logic analyzers are mixed or matched to obtain the optimum combination of capacity and performance, and the ability to handle rapid-access or archival-storage devices with equal facility.

Whether SCSI will grow in acceptance and performance capabilities enough to displace IPI for design wins in high-end mainframe and minicomputer systems is hotly debated. Let's take a look at these two intelligent interfaces and see if we can fan the flames a bit.

For years, the SCSI standard bore the stigma of "small" in its title. Despite its built-in intelligence, system integrators have not taken SCSI's performance capabilities seriously, choosing to implement SCSI chiefly in low-end systems.

Additionally, in the early days of SCSI, each manufacturer interpreted the SCSI specs in his own way. This resulted in incompatibilities among host adapters, controllers, and drives. You could buy one SCSI host adapter and hang a couple of SCSI

continued on sector 44



continued from sector 42

controllers on it, plus seven different SCSI peripherals on each controller. Even though they would all be SCSI technically, they still might be incompatible. This possibility slowed SCSI's acceptance.

Since then, however, a subgroup of the SCSI ANSI committee has developed a more realistic standard incorporating the Common Command reconnect when ready to transmit or receive data. The system can then initiate multiple jobs, allowing disk-seek times on different peripherals to overlap. Banks of SCSI storage devices can operate as file servers for a network of computers or a large multiprocessor system (Figure 1). This multitasking allows optimization of peripheral device operations.

SCSI provides for logical rather

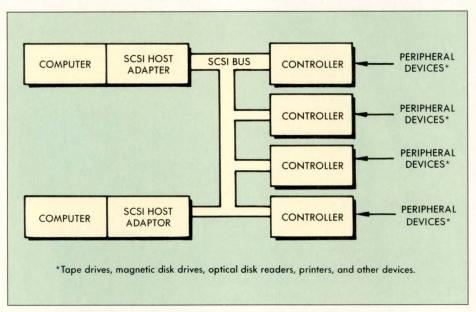


Figure 1—SCSI's disconnect/reconnect function makes maximum use of multiple storage devices. A number of such devices can take commands from multiple hosts.

Set (CCS). By selecting a common implementation of a subset of SCSI commands, CCS allows software and hardware developers to create products for a wide range of systems. The SCSI standard now enables peripheral vendors to design an assortment of products with strong prospects that they will work together as planned.

#### SCSI's Features and Benefits

The SCSI standard includes many performance features, such as disconnect/reconnect, arbitration, multitasking, logical addressing, and command linking and queuing. Since the major contributor to system performance degradation is mechanical delays in the I/O, these features are specifically designed to eliminate as many of these delays as possible.

One of the key performance features, disconnect/reconnect, allows a controller to release use of the SCSI bus once a command is received. The controller can execute the command while disconnected from the bus, and

than physical addressing, which allows the system software to be independent of the particular peripheral device on the controller. Device sizes and types can be modified or added to SCSI systems with virtually no change in the system. The universality of the SCSI standard provides the flexibility to add new SCSI devices as they are introduced.

The SCSI standard provides two electrical specifications for the interface: a single-ended implementation that allows a maximum cable length of six meters, and a differential implementation that allows bus lengths of up to 25 meters—long enough to reach across most computer center floors. Some device vendors are now utilizing the differential implementation with its synchronous clocking to achieve transfer rates of 4 Mbytes per second.

The argument for implementing SCSI gains strength from the fact that SMD has run into problems achieving the 4-Mbyte-per-second

transfer rates now being offered on synchronous SCSI devices.

In addition, a recent proposal on the committee level that would change the SCSI bus from an 8-bit to a 16- or 32-bit parallel interface, if implemented, also would put SCSI devices in the position to offer data transfer rates in the 8- to 16-Mbyteper-second range. This would suit SCSI to large, performance-oriented systems, and make it competitive with IPI.

A proposal by Data Processing Technology, called SCSI-2, would add another set of cables and connectors, widening the SCSI data path. The second cable is at least 24 lines wide and works in parallel with the existing eight-line cable. The SCSI-2 could accommodate different word widths and host architectures with 8-, 16-, and 32-bit I/O buses on the same peripheral bus. Some manufacturers have initiated designs for implementing 16-bit SCSI interfaces.

The push for larger, faster machines has driven efforts to provide an interface with the potential for even more power and flexibility than SCSI. The result is IPI, a 16-bit parallel interface with multiple physical and logical levels. IPI is the only interface available that was designed to simplify the connection of multiple high-speed disk drives to high-performance superminicomputers and larger computers (perhaps because it was conceived by a committee made up of members from the mainframe world).

Simply defined, IPI is a high-performance, 16-bit, leveled interface capable of transfer rates of up to 10 Mbytes per second at distances up to 125 meters. The interface is defined in four levels:

- IPI-0 is the first level and defines a 16-bit (double-byte) parallel bus running at 5 MHz.
- IPI-1, level 2, defines a state machine and procedures for device selection, deselection, and polling to determine status.
- IPI-2, level 3, is a device-level interface that can be used directly between the host and its peripheral, or in combination with the next level—IPI-3.
- IPI-3, level 4, adds intelligence and provides the capability of supcontinued on sector 46

## WHEN MORE IS LESS: TRADING PERFORMANCE FOR FUNCTIONALITY

BY I. DAL ALLAN, I/O Columnist

ntelligent interfaces, such as the Small Computer Systems Interface (SCSI) and Intelligent Peripheral Interface-3 (IPI-3), offer systems integrator the opportunity to incorporate an interface with a wealth of functionality. However, too often, the specifications demanded of a controller aren't in line with the ability of the operating system to take advantage of its features.

A case in point is command queueing. A feature of IPI-3 for several years, queueing multiple commands to the same address has recently been added as a new option in SCSI-2. It's a feature that intuitively appeals to most integrators.

IPI and SCSI approach the support of multiple hosts in different ways. IPI uses separate ports, one for each interface attachment. SCSI shares the same bus and has an arbitration scheme to determine which attached device will use it.

The simplest form of queueing occurs when the controller can accept more than one command for an attached peripheral, but not more than one per port (IPI) or one per initiator (SCSI). This ability is described in IPI as command stacking.

Command queueing is the host's ability to issue several commands for the same peripheral to the controller. This is appealing because it gives the controller enough visibility to optimize the sequence in which the commands should be executed. Thus, five commands can be received from two hosts as:

For Host B	READ	10
For Host A	READ	5
For Host B	WRITE	2
For Host A	WRITE	3
For Host B	READ	10

If executed in the order received, there would be a long seek motion between each command. A much more efficient method would be to execute them by accepting the WRITE command for two blocks immediately because there is a buffer free. If the disk arm is toward the center of the disk, the most efficient sequence might be:

For Host A	WRITE	3
For Host A	READ	5
For Host B	WRITE	2
For Host B	READ	10
For Host B	READ	10

A host can order within its own requests. But, in an environment in which the controller is shared among multiple hosts, command queueing can seem to be the most attractive way to boost performance. It can be, but rarely is.

Initially, the controller must have buffers allocated to hold multiple commands, and then it has to sort them. As each command is received, it must be ranked according to a controller algorithm of when to execute. Also, host-defined operatives, such as Priority, force the controller to adjust its algorithms.

The additional overhead for queue processing is masked if the host(s) can continue giving enough commands outboard to be executed. Here, the fallacy that queueing can improve performance creeps in.

Few operating systems are written to migrate the responsibility for command ordering outboard. In fact, as they've evolved, operating systems have been written and rewritten to optimize the sequence of commands issued to peripheral subsystems.

blocks at Address	473
blocks at Address	32,854
blocks at Address	468
blocks at Address	32,846
blocks at Address	483

Slow response and low throughput results from combining a highperformance controller with command-queueing capability and an operating system that issues only one command per device address at a time.

Systems integration goes beyond the selection of a controller with the best "specifications" as

blocks at Address	32,846
blocks at Address	32,854
blocks at Address	468
blocks at Address	473
blocks at Address	483

perceived from the length of the options and features list supported. The sum of the parts can add burdens to processing overhead and lengthen I/O time.

It might appear that the world of mainframes is where command queueing can provide the greatest benefit, because of servicing hundreds of I/O requests per second. But, such is not the case. Mainframe operating systems were developed when peripherals were dumb, and their control came from the host software.

The "soft" in software has become a synonymous with concrete because of its rigidity and resistance to change. Improvements include complete compatibility with existing practice. If not, the customers' complaints are heard on high.

IBM introduced IPI-3 on its System 36, System 38, and 9370 processors in mid-1986. The IBM IPI-3 doesn't support command queueing, but it duplicates the practice of physical device selection in virtually the same manner as the Block Multiplexer Channel does. The biggest complaint since IPI-3's introduction has been that the paltry buffer size (4 Kbytes) severely limits performance.

The OEM market prefers logical device selection, as seen in offerings from Control Data Corp., Fujitsu, Hitachi America Ltd., and NEC. The fastest of this group is the NEC offering developed by Siemens (Hauppauge, NY). Siemens is the largest

continued from sector 44

porting many different types of peripherals simultaneously. In an IPI-3 implementation, the host needs no specific information about track size, gap timing, or other peripheral characteristics; all peripheral device operations are transparent to the host.

A full IPI-3 configuration can consist of one master, eight slaves, and up to 255 facilities or peripheral devices. At the most sophisticated level, the IPI-3 controller would manage almost all drive-related functions for the host, including logical-tophysical addressing, command queuing, data transfer multiplexing, and

error handling.

IPI-3 furnishes a set of interface characteristics, called attributes, that you can specify to optimize host interface operation. Attributes can include data-transfer burst sizes, the capability to multiplex multiple data transfers at burst boundaries, and throttling of data transfers.

Communication in an IPI-3 implementation takes place via three types of "packets": command, response, and asynchronous. Command packets are sent by the host to the peripheral to invoke I/O activity. Response packets are sent by the peripheral back to the host after it has received

and acted upon a command packet. Asynchronous packets are also sent by the peripheral to the host, to inform the host of unexpected changes in peripheral system status.

The IPI-3 specification provides a set of system-level commands, plus sets of command packets for disk, tape, and network communications subsystems. The commands are stacked before execution in one of two modes. In the Individual Stacking Mode, the controller stacks only one command for each of the (up to) eight drives. In Queued Stacking Mode, the controller stacks multiple commands

continued on sector 48

seller of mainframes in Europe and one of the first companies to realize the benefits of IPI. Designed by ANSI as a migration vehicle from existing device interface I/O, IPI offered support to the existing software environment with no impact.

Siemens began development in 1984, before silicon use was established, and the standard was still under development. After an excomparable to SCSI, and IPI-2 is a timing-critical, unbuffered interface best compared to the Storage Module Drive (SMD) interface. IPI-2 is seen as the heir apparent to SMD for high-capacity, high-performance disk drives. It's a 16-bit parallel interface that removes the limitation on transfer rate that has haunted SMD. SMD tops out at 3 Mbytes at 50 feet, compared to IPI's

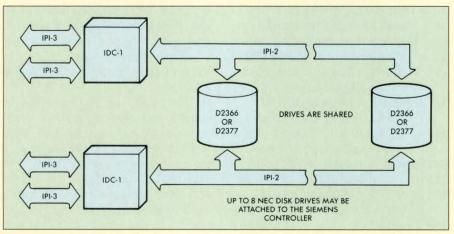


Figure 1—To optimize the use of peripheral devices, banks of SCSI storage devices can operate as file servers for a network of computers or a large multiprocessor system.

haustive evaluation of disk drives to attach to, the NEC D2366 disk (800 Mbytes/2.4 Mbytes/<15 = msec average seek time) was selected because of its combination of quality, performance, and capacity. Since initial selection, NEC has introduced the D2377 (1,400 Mbytes/3 Mbytes/<15 = msec average seek time). NEC was among the first of the disk drive vendors to offer an IPI-2-compatible disk.

IPI-3 is a buffered interface,

10 Mbytes at 50 meters.

NEC knew an OEM market existed for a high-performance IPI-3 controller, and investigated developing its own. However, marketing would take a long time, and the performance of the Siemens controller so impressed NEC that discussions began. These talks resulted in a cabinet populated by Japanese-built disk drives and a German-built controller sold to the American OEM.

The Siemens controller is an im-

pressive display of how to utilize silicon to conserve space and ingenuity in the repeated use of components. The same printed circuit board is used as the IPI-3 slave interface to the host and as IPI-2 master to the NEC disk drives.

There are three IPI ports: dualport IPI-3 to the host, and a single port to the NEC disk drives. The NEC disks are dual ported also, connecting to a second controller. This combination provides four separate data paths to each disk.

Static Random Access Memory is used in the controller for its high speed. There are 128 Kbytes each for data buffers, and 32 Kwords (128 Kbytes) of executable microcode memory.

The package, including the AMD 29116 bit slice processor, and its support circuitry, fits on five boards in a self-contained drawer 9.3 x 4.4 x 23.5 inches. An alternative configuration holds two controllers in a standard 19-in, rack.

The package includes shielding. And, to illustrate the degree of detail in the SIEMENEC subsystem, the controller and disk drives qualify for use in Class B operation under FCC and VDE. A controller designed for a separate cabinet with disk drives passes the same emissions tests as personal computers.


Siemens designed its own silicon in which speed and performance were stressed, as the SIEMENEC competes with IBM 3880s and 3380s (which are attached to Siemens mainframes conforming to an OEM

continued on sector 48

WEW! GMA

#### THE 3 R's. . . REMOVABLE, **RUGGED, AND READY!**

Sigma's new 5-1/4" removable drive enclosures will give you the versatility to access, transport and store data!



#### SA-H168

- REMOVABLE
- RUGGEDIZED CONSTRUCTION
- HEAVY-DUTY POWER SUPPLY

SIGMA's ruggedized SA-H168 is a tough, self-contained chassis for industrial and military applications. Equipped with shock-mounted drive frames containing mounting slots for three full-height 5-1/4" Winchester and/or removable media drives. The SA-H168 includes a 14-slot quad-wide fully-terminated backplane with 0.6" spacing for improved air flow and easier cabling and board installation. This chassis contains a heavy-duty 480 watt power supply.

#### SA-H163

- RUGGEDIZED
- REMOVABLE
- RELIABLE

SIGMA's rugged enclosure with dual 5-1/4" removable Winchester disk drives in the SA-H163, offers a small chassis for installation in a standard 19" RETMA rack. The SA-H163 includes a 100 watt power supply, as well as a controller interface panel. The unit is equipped with write protect switches and LEDs for each drive.





#### SA-H162

- **BUSINESS APPLICATIONS**
- REMOVABLE
- FREE-STANDING MODULAR DESIGN

SIGMA's ready for your business applications with the SA-H162 free-standing enclosure which provides mounting for a Micro-VAX II BA23\* box plus additional space for four 5-1/4" ESDI or ST506 Winchester pluggable disk drives and an 8- or 12-slot expansion backplane. A modular pull-out drawer located at the rear of the chassis contains a 400 watt switching power supply assembly

Remember to contact your nearest Sigma Representative for detailed information and prices on Sigma's DEC\* compatible enclosure and Q-bus board products.

-		-	The state of the state of			(1)440,000		Non- Company of the Company	
CA	(714)	633-0652	MA	(617)	938-6400	TX	(713)	690-8011	
	(714)	771-7320	MD	(301)	921-8898		(214)	790-2777	
	(408)	241-3770	MN	(612)	435-6550	UT	(800)	521-3007	
CO	(719)	528-8893	MT	(800)	521-3007	WA	(408)	241-3770	
ID	(800)	521-3007	NM	(800)	521-3007	WY	(800)	521-3007	

(02)7209038 Holland (06)848300 Italy Belgium Denmark (01)47862504 (01)9514944

Italy N. Zealand Norway

(03404)27211 (02)4459351

(02)685230 W. Germany (02202)52042

Switzerland (038)514353 U.Kingdom (0372)378811

Sigma Information Systems

3401 East La Palma Avenue, Anaheim, California 92806 (714) 630-6553 TLX 298607 SGMA FAX (714) 630-5417

continued from sector 46

for each device to optimize the use of each drive. To guarantee operational flexibility, however, the host can override the queue to demand sequential execution of commands.

#### SCSI vs. IPI

So, what are the major differences between SCSI and IPI, and how will these differences affect market acceptance?

One important feature that dif-

ferentiates the two is bandwidth. As shown in Figure 2, IPI contains a 16-bit bus that can be operated bidirectionally. SCSI utilizes an 8-bit bus, which limits its bandwidth to half that of IPI. This makes IPI the only standard with sufficient designed-in bandwidth to support the next generation of peripherals with data transfer rates of 5 to 10 (or more) Mbytes per second. However, SCSI can already complete 4 Mbytes per second, which is the highest transfer rate of

available devices. If the proposals to change SCSI to a 16- or 32-bit interface (mentioned previously) are implemented, SCSI-2 will become a viable competitor for future devices.

But perhaps the major difference between the two interfaces is the master/slave concept on which IPI is based, as contrasted with the peer relationship of SCSI. A master/slavebased interface must include a multichannel electronic switch for multiple CPUs (masters) to talk to a con-

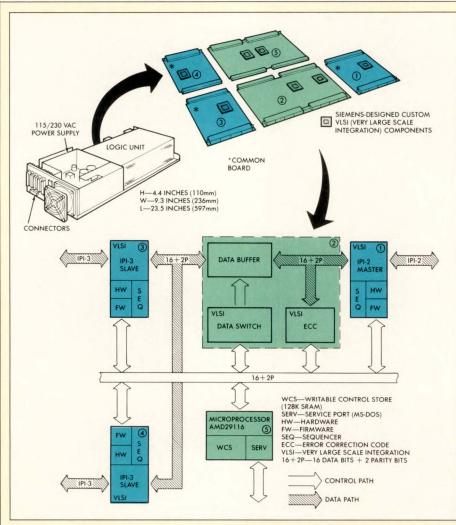


Figure 2—Custom VLSI components are the heart of an IPI interface, with the protocol chip offering either IPI-2 or -3.

continued from sector 46 agreement with IBM).

A 3880 cabinet (containing two unbuffered controllers) is larger than two complete SIEMENEC subsystems. You can fit four Siemens controllers with eight ports, plus eight dual-ported NEC disk drives, in less space than one 3880 with no disk drives.

The 29116 was chosen because it

represents the highest horsepower processor available in a chip. A general-purpose microprocessor, such as the Motorola 68000, would have been easier to program as many compilers and development tools were available; however, exhaustive studies proved the 29116 had superior speed.

As seen in Figure 2, there are

three custom parts. The IPI protocol chip can act as master or slave for either IPI-2 or IPI-3 ports. The Error Correction Code chip is unique in that it provides correction data on the fly. Even if an error occurs in transfer from the disk, no time is lost in calculating polynomials after the data is in the controller memory.

The Data Switch chip is the key to fast routing of data through the controller. The data buffer is triple ported, one to each IPI interface. The register controls of the Data Switch increment and decrement according to the flow of data, and operate unhindered by outside processor intervention.

The data buffer is segmented so that data may be held or passed through for up to eight facilities. The storage use is dynamically assigned in 12K segments, with a maximum allocation to any one device of 72 Kbytes.

Less is more in the case of the Siemens IPI-3 controller. It's smaller and faster than any other alternative offering. The combination was the result of thorough design analysis and clear-cut objectives that resulted from a complete analysis of what was essential, rather than what looked attractive.

Decisions on controller features, such as command queueing, cannot be made in isolation. Presently, Siemens' IPI-3 doesn't incur the overhead associated with attempting to optimize a command queue of one per port. But the hooks are there. As changes are made to the operating systems so that they can take advantage of outboarding multiple commands per device, enhancing the controller will be relatively straightforward.

troller (slave). Because of the sophistication of the hardware and the number of drivers and connectors needed, it's expensive. In addition, it's difficult to reconfigure a controller when the number of available interfaces is changed. SCSI's peer-topeer architecture, however, supplies an eight-channel switch free with every SCSI controller. This cost difference may become the deciding factor in the industry's acceptance of SCSI as a high-performance standard.

ST506/412	33%
SCSI	25%
SMD/ESMD	20%
ESDI	13%
IPI	3%
Other	6%

	1984	1986	1987
	1904	1900	190/
Chips	4	5	10
Boards	20	54	60
Peripherals	34	60	72
Subsystems	6	29	59
Total	60	132	196

Company	Product
Acceleron	9635
CDC	9057
Hitachi	SC802
Fujitsu	M1060B
Siemens	IPI-2/3 Disk Controller

The challenge posed by the potential of SCSI-2 is very real to the advocates of IPI, though this may have more to do with the inertia in the IPI market than anything else. IPI is lagging about three years behind SCSI. In a recent study of more than 500

OEM rigid magnetic disk drives, Joe Molina, president of Technology Forums (Chanhassen, MN), found that only 3% were implemented with the IPI interface; 25% had implemented SCSI (Table 1). In the same study, the number of vendors supplying SCSI products—chips, boards, peripherals, and subsystems—was growing 50% per year (Table 2). Compare this with the handful of suppliers of IPI products (Table 3). The major concern among IPI advocates is that the low-

are providing peripheral controller boards with a variety of interfaces— ESDI, ST506/412, SMD, and Pertec as well as SCSI host adapters that will link your DEC system to current high-performance devices.

Leading DEC controller suppliers, such as Emulex and DILOG, contend that their products are plugand-run; no additional software drivers are necessary. Their boards emulate the Mass Storage Device Protocol and appear to the system to

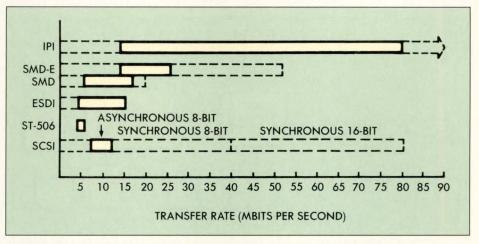


Figure 2—The bandwidth limitations of the various interfaces make it clear that, in high-performance applications, the contest is between SCSI and IPI. As SCSI grows in bus width, IPI may have trouble matching its price/performance standards.

cost SCSI interface is moving too fast in the marketplace to be caught by IPI.

Still, many vendors do not believe that SCSI, or even SCSI-2, has what it takes to compete in mainframe environments. One problem is that SCSI is limited in the number of devices it can control: eight controllers and eight devices at each controller for a total of 64. Some see this number as overly ambitious because of the judgmental conflicts between multiple targets and initiators in SCSI peer architecture. In contrast, IPI's master/slave configuration is intended for large "disk farm" environments.

#### Significance for DEC Users

Digital Equipment Corp. system integrators now have a choice of high-speed, high-capacity disk drives and controllers from which to choose for optimizing system performance. Manufacturers such as CMD Technology Inc., CMS Enhancements Inc., Distributed Logic Corp. (DILOG), Emulex Corp., and System Industries

be DEC boards.

CMS has just introduced a new line of DEC-compatible controllers and disk drives. With this line, CMS plans to introduce low-cost devices normally only associated with PC peripherals to the DEC environment.

However, once again, DEC is limiting the choices available to DEC system integrators by adhering to a proprietary bus philosophy. Although controllers are available from outside vendors that will link high-performance peripherals to Q-bus and Unibus systems, DEC is keeping attachments to the BI backplane strictly in-house. However, it's rumored that System Industries is building a BI clone. It will be interesting to see what DEC does about that.

#### What Will the Future Bring?

The recent acquisition of Plessy Peripherals by DILOG may be signaling a consolidation of DEC suppliers, with a consequent shrinking of the market for third-party vendors. DEC suppliers that survive will be following the market trends at the device level to keep pace with nextgeneration systems.

IPI-2 device-level controllers will, in all likelihood, come into general use much faster than the IPI-3 intelligent interfaces. There are only a handful of IPI product manufacturers at this time. But, IPI-2 is expected to replace SMD-E in the next generation of high-performance computers as the SMD interface runs out of steam.

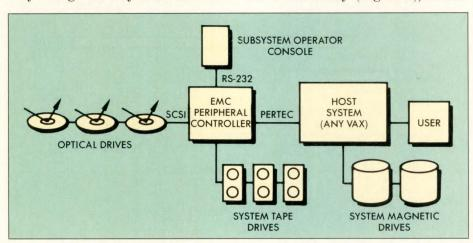
Tape drives as we know them may very well go the way of the dinosaur tion technology is making possible the engineering of complete IPI and SCSI controllers on chips. Simulex has introduced a chip set for IPI-2 implementation, and several manufacturers are embedding SCSI chips on their drives.

Optical drives are already increasingly present in archival backup systems. The Archeion subsystem from EMC Corp., for instance, stores 56 Gbytes. The subsystem uses a Pertec interface and emulates a tape drive. Internally (Figure 3), it con-

(MSC) has introduced an all-electronic, high-performance peripheral storage system called Fastor. According to George Dill, president of MSC, "Fastor stores and retrieves data at microsecond speed. Access time is approximately 1 μsec on Fastor versus 38,000 μsec on disk. Data transfer rate is approximately 5.5 Mbytes per second. No formatting is required and, unlike disk, Fastor utilizes 100% of the storage media."

MSC has even run comparison tests on DEC's VAX equipment between DEC's RA-81 main disk drive and Fastor. These tests revealed that "... the maximum number of records that can be written from memory to the RA-81 by a VAX 6800 is approximately 30 per second, whereas we can write the same record to Fastor 1115 times per second."

So the newest interfaces, at their highest performance levels, are coming none too soon to help you take advantage of the latest breakthroughs in tape, disk, optical disk, and solid-state storage.



**Figure 3—A SCSI interface connects** a controller to multiple optical disk drives to give the subsystem as much as 56 Gbytes of storage. The Pertec tape controller interface makes the entire subsystem appear as a tape drive.

in the next couple of years as traditional reel-to-reel systems make way for the more compact, higher-capacity .5-in. and 8mm. tape cartridges, with gigabyte storage capacities.

Microcartridges in a 3.5-in. form factor are taking over the desktop systems market as 3.5-in. hard drives displace 5.25-in. drives in these systems. For example, the newly introduced Quantum Pro 2000 Series of 3.5-in. disk drives with embedded SCSI controllers offers:

- data access times of 19 msec:
- transfer rates of 2 Mbytes per second asynchronous, 4 Mbytes per second synchronous; and
  - capacities of 42-168 Mbytes.

Apple is now using Quantum's 3.5-in. drives in its Macintosh SE and Macintosh II machines.

Disk drives aren't likely to be displaced, as are reel-to-reel systems, because their capacities continue to spiral upward while their physical size shrinks. Several manufacturers are expected to introduce 5.25-in. drives with gigabyte storage this year. And Very Large Scale Integra-

nects the drives to the controller via a SCSI interface.

While write-once optical drives are limited by their inability to be erased and rewritten, there's little doubt that this will eventually be achieved—opening up another dimension in mass storage.

#### Solid-State Storage

Every couple of years, someone writes an article predicting the demise of rotating storage due to the advent of low-cost, high-capacity, solid-state storage. Comparisons of future solid-state capabilities are often made against rotating storage capabilities frozen in the present.

However, these predictions shouldn't be taken too lightly. IBM seems a strong driving force behind solid-state memory, seeing it as faster and more reliable than disk drives. In addition, IBM announced a 4-Mbyte DRAM chip at the 1987 Solid State Circuits Conference and is expected to introduce production of 4-Mbyte DRAMs this year.

And Memory Sciences Corp.

# Additional information about the products or services described in this article can be obtained by contacting the company directly or circling the appropriate reader service number.

Acceleron 1290 Lawrence Station Rd. Sunnyvale, CA 94089 408-744-0800 Circle No. 140

CMD Technology Inc. 3851 S. Main St. Santa Ana, CA 92707 714-549-4422 Circle No. 115

CMS Enhancements Inc. 1372 Valencia Ave. Tustin, CA 92680 714-259-9555 Circle No. 116

Control Data Corp. 1101 E. 78th St. Bloomington, MN 55420-1478 612-851-4051 Circle No. 141

Distributed Logic Corp. 1555 S. Sinclair St. Anaheim, CA 92806 714-937-5700 Circle No. 117

Emulex Corp. 3545 Harbor Blvd. Costa Mesa, CA 92626 714-662-5600 Circle No. 119 EMC Corp. 171 South St. Hopkinton, MA 01748-9103 617-435-2541 Circle No. 118

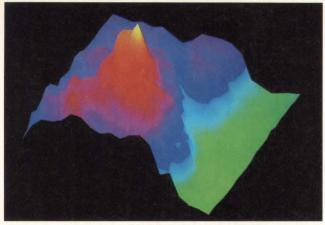
Fujitsu America 3055 Orchard Dr. San Jose, CA 95134 408-432-1300 Circle No. 138

Hitachi America Ltd. 950 Benicia Ave. Sunnyvale, CA 94086 408-773-8833 Circle No. 142

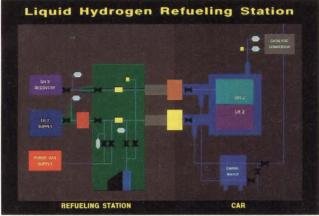
Memory Sciences Corp. 9028 Prince William St. Manassas, VA 22110 703-361-9745 Circle No. 121

System Industries 560 Cottonwood Dr. Milpitas, CA 95035 408-432-1212 Circle No. 122


Siemens 110 Ricefield Ln. Hauppauge, NY 11788 516-435-4000 Circle No. 139




Local, interactive 3D manipulation of mapping data captured on a Tektronix 4129.



The DI-3000 XPM graphics database excels at process modeling applications.



The 3D modeling capabilities of DI-3000 XPM are shown in this interactive drilling application.



Using DI-3000 XPM, a turbine impeller is realistically rendered with local light source modeling.

# Precision Visuals' DI-3000 XPM™ Graphics Modeling and Simulation Tools for Your VAX

#### The Product

DI-3000 XPM™ is Precision Visuals' flagship graphics tools product for creating 2D and 3D graphics application programs ranging from simple data display up to hierarchical graphics data management, and hidden line removal. DI-3000 XPM, which includes the powerful DI-3000® package proven by use at over 2000 sites, provides complete FORTRAN-callable subroutine tools for modeling and viewing. Industry-acclaimed documentation, product training, a HelpLine, and a team of Sales and Technical Support Engineers help speed your application development.

#### The User

DI-3000 and DI-3000 XPM are widely used subroutine libraries for developing engineering and scientific applications. DI-3000 XPM programmers have 2D or 3D applications that require: definition and repetitive use of graphics objects; updating of these objects and changing their relationships; changing spatial positioning, and manipulating selected subcomponents.

#### The Environment

DI-3000 XPM is machine and device independent, with initial support for the VAX/VMS environments. In the DEC environment,

See us at DEXPO/Spring—Booth #204

Precision Visuals' products install automatically as run-time shareable libraries, allowing run-time selection of device drivers and efficient use of machine resources. Over 100 graphics devices are supported, including graphics terminals and hardcopy devices from Tektronix, DEC, and HP, as well as PostScript-supported laser printers. Prices for DI-3000 XPM start at \$5,500 on the DEC MicroVAX GPX; license fees scale up and down depending on CPU power.

#### The Features

DI-3000 XPM includes the entire DI-3000 2D/3D graphics subroutine library. For sophisticated development tasks, the XPM extension includes graphics data management based on the PHIGS output model, hidden line processing, and many extended primitives such as rectangles, ellipses, arcs, spheres, extruded polylines, extruded fill area sets, and solids of revolution. Graphics structures can be built, edited, and archived with or without images appearing on a graphics device. Output can also be displayed and rendered locally on Tektronix 41xx/42xx terminals by combining DI-3000 XPM with Precision Visuals' AddSys-3000™ software. DI-3000 XPM also supports a powerful name set filtering option for controlling the display and detectability of graphics picture components.

#### **CIRCLE 413 ON READER CARD**

The Applications

DI-3000 XPM is a tool for programmers building design, simulation, process monitoring, and other applications including:  $\square$  Transportation or Communication Networks  $\square$  Simulation of Flow Phenomena  $\square$  Manufacturing Simulation  $\square$  Molecular Modeling  $\square$  2D Layout  $\square$  Architectural Modeling  $\square$  Any Simulation Where 2D or 3D Objects Change Based on Events. Less complex applications can be fully addressed with the basic DI-3000 package.

#### The Story

To get the full story on DI-3000 XPM, including technical information and a complete list of supported systems and users,

Call Chris Logan at: 303/530-9000.



6260 Lookout Road Boulder, Colorado 80301 USA 303/530-9000 Telex (RCA) 296428

#### Precision Visuals International

West Germany
Telephone: 49-69/6666 597 Telex: 17-6997150
United Kingdom
Telephone: 04427-76171 Telex: 826715

DEC VAX, MicroVAX GPX, Tektronix, HP, PostScript, DI-3000 XPM, and DI-3000 are registered trademarks of Digital Equipment Corporation, Tektronix Incorporated, Hewlett-Packard Corporation, Adobe Systems Incorporated, and Precision Visuals Incorporated, respectively.

#### **REPORT 4: MICRO TO VAX OPERATING SYSTEMS PART II**

#### PICK, UNIX, AND VMS

# MOVING BEYOND THE SINGLE USER

IN THIS SECOND PART OF THE OPERATING SYSTEMS ANALYSIS, THE HC/ WG LAB STAFF GOES BEYOND SINGLE-USER MICROCOMPUTER ENVIRONMENTS AND EXPLORES ROBUST, MULTITASKING/MULTIUSER OPERATING SYSTEMS DESIGNED FOR POWERFUL VAX SYSTEMS



#### BY THE HC/WG LABORATORY STAFF

ur goal with Part II of this operating system series is to bridge from microprocessor-based operating systems and environments to PDP- and VAX-class machines. Pick serves as an ideal system transition tool since it offers a rich environment both at the VAX

and at the PC level, which gives significance to its inclusion in this report.

Like UNIX, Pick isn't limited to microprocessors. Both have drifted from mainframe and minicomputer environments to the desktop system. Like their siblings, the desktop versions of these operating systems offer the same capabilities; the result is that microprocessor systems attached to a VAX can have a peer-topeer relationship even at the operating system level.

The Pick operating system from Pick Systems Inc. is unique in that it's organized with a standalone database manager. The complete system allows multiple users to instantly update or retrieve information stored in on-line data files. Pick's unusual philosophy and organization have popularized it with business users of both minicomputers and microcomputers. Vendors of Pick systems claim that their products' high performance and fast response are made possible by the use of a unique, business-oriented, machine-independent assembly language that greatly reduces system overhead and program execution time.

#### **Pick File Hierarchy**

Pick files are organized in a hierarchical structure. Files at each level of the hierarchy point to multiple files at the next lower level. Pick defines four distinct file levels:

- System Dictionary—the highest level of file; contains user log-on names, passwords, security codes, and system privileges;
- User Master Dictionaries—one for each user account; includes information relevant to the user and data for customizing the user's environment;

- File Level Dictionaries—several for each user account; describe the structure of the associated data files; and
- Data Files—several for each user account; contain the actual data that may be stored in a 3D variable-length format.

Within a file, items are stored in a "pseudo-random" sequence. The sequence is determined using a "hashing" (randomizing) algorithm. The item ID and other predefined parameters for the file are used to produce a disk address called a Frame Identifier (FID). The FID identifies the physical location of the item on the disk. Items stored in a file may be accessed directly, using the item ID as a key, or sequentially in the pseudo-random sequence. If sorted sequences are required, Pick makes a preliminary pass through the data and produces an ordered list of item IDs. These lists can be used immediately or stored for future reference.

#### **Picking the Utility**

Pick communicates with the users through a simple command processor called Terminal Control Language (TCL). From TCL, the user can perform most of the expected file maintenance functions. Files may be created, deleted, and copied. In keeping with its database architecture, Pick also allows files to be cleared.

#### **Pick Development Tools**

Pick's power and appeal stem from its database architecture. Users can, using the built-in editor, perform on-line, interactive modifications to any item in the database. The editor can be used to create or modify programs, predefined sequences of TCL commands, data files, and dictionary files.

Pick also provides a query and report-generating language called Access. The Access language processes sentences that specify the desired data retrieval functions (Figure 1).

The syntax of Access is a limited form of English. The purpose of Access is to permit input sentences to be stated in the technical terminology of a given application. Access allows the user to make various types of listings, reports, and queries easily; it can also be used to select items from a file for use by other processors, too.

Pick is also supplied with a BASIC interpreter, Pick/BASIC, and a text output processor, Runoff. The BASIC used is a version of Dartmouth BASIC that has been extended to provide access to Pick files. Runoff is a limited text formatter that can produce justified documentation.

Pick provides an excellent solution to the business user with large and complicated databases. Its weaknesses in language support and transportability make it a less attractive choice for other uses.

#### **Making the UNIX Move**

You may not be overly enamored with application-specific operating environments such as Pick, however. To this end, other environments, equally robust but more general in

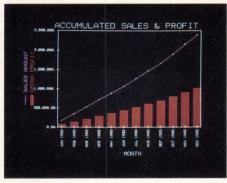


Figure 1—One of the features of Pick is the ability to use the stored data for creation of business graphics, as shown here. The above data was retrieved using a simple Pick Access statement: SPLOT SALES BY DATE.... The data was then passed to Accusoft Enterprises' Accuplot business graphics management program—a program that creates graphics for output to virtually any printer, plotter, or graphics CRT.

operation, should be considered.

Specifically, UNIX offers a triedand-true alternative that is well supported.

UNIX has grown in status from the somewhat obscure hackers' interface of 15 years ago to one of today's most widely used operating systems. Initially developed at AT&T to meet the requirements of in-house computer scientists, UNIX has moved into the mainstream—partly because of its technical sophistication and partly in spite of it.

The popularity of UNIX can be attributed to several factors. As mentioned earlier, the emergence of pow-

erful microprocessors has paved the way for relatively inexpensive but highly flexible computing environments. UNIX has the advantage of being independent from any one processor or system, but is still capable of implementing the features that make these processors so desirable. It's written primarily in very portable C code and exists on systems as diverse as Cray supercomputers and ordinary PCs.

#### **Putting Users to Work**

UNIX is a multitasking, multiprocessing operating system—more than one user can run more than one program at a time. It's also easy to start programs running as background processes (simply place an ampersand after the command line invocation, and the problem will run in background), or have one program start another. UNIX also manages the system's access to real and virtual memory.

Another important UNIX feature is its ability to easily redirect program I/O. Output from a program can be directed away from the terminal (the default destination) and into a disk file, or even be used as input to other programs. The latter is accomplished via what's called a "pipe" and allows programs to be built in a modular fashion and run in parallel.

UNIX has its drawbacks as well. A major source of irritation is that there are two almost equally accepted versions of the operating system. One is the System V release, produced and maintained by AT&T. The BSD version that emanates from the University of California at Berkeley is the other. While alike in many ways, the two versions have continued to become increasingly dissimilar in recent years.

Another concern is the large size of a complete UNIX release. As much as 15–20 Mbytes of disk space may be required just for the system software. Although improvements to the user interface have been attempted, UNIX can be difficult for new or casual users.

#### **Networking Support**

Each version of UNIX provides a low-level mechanism for network support. In System V, this support is provided by the Streams facility. BSD uses "sockets" to provide this functionality.

From the user perspective, two popular methods are used for allowing file access across a network. Both Network File Sharing (NFS) from Sun Microsystems and Remote File Sharing, supplied as part of the System V 3.0 release from AT&T, allow users to mount directories from other systems on the network and treat them as if they were their own. NFS even provides the ability to share files with non-UNIX-environment machines, such as VAXes running VMS or PCs running DOS.

In either case, the file-sharing mechanisms are implemented by layering several necessary parts, such as the socket or Streams layer, the protocol layer, and the device layer. In keeping with the UNIX philosophy, these layers fit together in a modular fashion. They do not require any one protocol or device interface, although some combinations fit together better than others. Examples of protocol and device layers are TCP/IP and Ethernet, respectively.

**Directory Structure** 

The UNIX directory structure is similar to that of MS-DOS. The file system is characterized by a hierarchical directory tree. At the base of the tree is the root or "/" directory. All of the files, user and system, reside in directories and subdirectories below this level.

A directory entry consists only of a filename and an "inode" location. The inode, as described later in this article, contains all of the information associated with the file.

One file that does reside in the root directory is the UNIX program, also known as the kernel. This program is the interface between all other programs and the system hardware.

UNIX regards everything on the system, including peripheral devices, as a file or sequence of bytes. This is one of the most fundamental aspects of this operating system. Thus, the typical user and most programmers don't need to be aware of the low-level operation of the system. The kernel performs the task of turning the "se-

quence of bytes" into an appropriate command for the targeted device.

#### Vary the Block Size

The UNIX file system consists of a series of logical disk blocks. Typically 1024 bytes in length, logical blocks may vary in size in different systems depending on the particular implementation. First comes the boot or start-up block; it contains information used to initialize the system. The boot block is followed by the superblock containing general file-system information. Next comes a sequence of inode blocks followed by the actual data blocks.

The inode is the fundamental component of the UNIX file system. Allocated by the system administrator during the creation of the file system, the inode table contains a specified number of inode blocks that are subdivided into the inodes themselves.

A portion of the inode contains administrative information about the file, including its owner, permissions, size, and creation and modifi-

# What you don't need is a lecture on the advantages of a spreadsheet designed for VAX computers.

cation times. The remainder of the inode is a series of pointers to data blocks. Most of the pointers refer to data blocks that store the file's contents. However, several pointers are reserved to point to indirect data blocks that, in turn, target other data blocks and, possibly, other indirect data blocks.

A major reason for this method of chaining the inodes and data blocks is to allow files to grow as required without wasting disk space. Further, since many files are small enough to avoid indirect data-block allocation, accessing the files is a relatively efficient process. On the other hand, there's a small price to pay when accessing very large files.

The interface between the user and the kernel is accomplished through a program known as a shell. The shell interprets user commands and supports a high-level programming language. This language provides many standard programming features such as FOR and WHILE loops and IF-THEN-ELSE and CASE conditional statements. UNIX

commands are available for use as well. Shell programs may be entered directly by the user or stored in a file and executed. The resulting programs are called shell scripts.

The two shell scripts shown in Listing 1 determine the number of processes a specified user has running. The first is a Bourne shell script and the second is a C shell script.

Although there is a variety of ways to use both C and Bourne shell scripts to do this, some of which may be faster, these were selected because they demonstrate a number of interesting capabilities including IF and FOR loops, shell commands (ps),

```
LISTING 1

# Bourne shell script

trap "exit" 1 2 3 12 15

trap "rm -f /tmp/temp.$$" 0

#

if [ $# -ne 1 ]

then

echo Usage: Bprcnt '"user"'
exit 1

else

USER=$1

fi
```

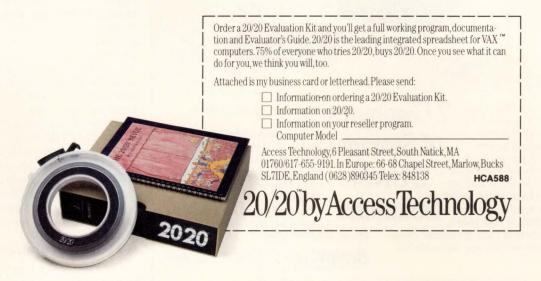
shell utilities (awk), and pipes. Further, these examples help identify areas where the types of scripts do similar things with different sets of calls.

The ability to use shell scripts provides power and flexibility. For example, many of the system start-up programs are shell scripts that are easily customized to serve a particular site or user.

Just as there are two versions of UNIX, two versions of the UNIX shell exist. The Bourne shell is a standard part of both the System V and the BSD UNIX releases. The C shell, while commonly available for System V, is part of the BSD release and is

```
# C shell script
if ($#argv 1= 1) then
echo 'Usage: prcnt "user"'
exit 1
else
set USER="$1"
endif
```

# What you do need is proof.



most often associated with it.

Two notable features of the C shell give it a friendlier user interface: its history mechanism allows easy recall of recently issued commands, and its alias mechanism provides the ability to rename a complicated command line to a simpler (to type and remember) acronym. However, Bourne shell scripts are more portable since every UNIX system has that shell, and they generally use less memory and execute faster.

Standard UNIX software development utilities include C and FOR-TRAN-77 compilers, an assembler, a linker, and assembly and source debuggers. Additionally, the program link is provided to pass through the source code and detect problems before compiling. The make program, on the other hand, controls how a program's components are to be compiled and linked.

Another standard UNIX tool is its text-processing software, Documenter's Workbench (DWB). DWB provides the ability to specify tables, equations, and simple graphs, along

with some rather sophisticated documentation layouts.

Obviously, more features and functions of UNIX exist than discussed here.

Interestingly, UNIX has, until recently, taken a back seat to mainstream operating systems. Due to standards efforts (see "First POSIX Standard Reflects DEC Input," page 28, this issue"), portability and user interface issues are being resolved. Moreover, Digital Equipment Corp. is moving toward more standardized implementations, drawing from AT&T's System V with Berkeley enhancements, eschewing the off-beat approach that characterized earlier versions of Ultrix.

#### VMS—DEC's Flagship

Even though DEC is supporting UNIX, VMS is still its flagship and will continue to be. As this report is being written, DEC is preparing to begin shipping VMS 5.0, which is a generational product. The new version is designed to take advantage of the new VAX 8800 series symmetric

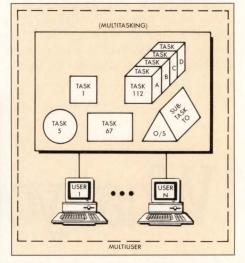
processing engines. Therefore, VMS 5.0 supports up to four parallel processors.

#### **Extending the Functions**

One feature that has made DEC's VMS popular is its ability to manage multiple tasks and users (Figure 2). In theory, any number of users can have access to any number of tasks or jobs. And, in the ideal environment, which VMS has proven to be for the most part, tasks can beget tasks, and other operating systems can be tasks within the VMS environment.

Other features that make VMS a good choice for your VAX system include:

- ideal software development environment offers a full range of tools that speed development time, and
- · powerful system management facilities control all functions within the VAX environment.



#### Figure 2—A multitasking environment can be simulated by

using a network to attach several single-tasking systems together. The basic notions are: any user on the network can utilize any network resource (e.g., printers, file servers, gateways); on most networks, such as an Excelan Ethernet, users can run tasks on other users' machines (resources)—a feature of OS/2 LAN Manager. Since the ability to use other resources exists at the network level, it is conceptually a multitasking, multiuser system when viewed as a whole, regardless of the capabilities of the operating systems running on the individual nodes.

#### A Rich Environment

Making VMS a powerful development tool for software developers has been one of DEC's goals. As such,



Protect your valuable data investment with powerful tape 2 Gigabytes easy to use backup/restore functions. mass storage capabilities available immediately from BrainWave Systems.

Remarkable 8mm helical scan technology provides you with the compact and effective solution to your mass storage dilemma in both PC and DEC environments.

IBM PC compatible Data Historian™ Series 100 uses its own menu-driven software for

of Storage 2 Great

DEC compatible Data Historian Series 200 is designed to function within your existing data management environment using standard backup/restore utilities.

Act now by calling BrainWave Systems to learn more.

Phone 303/466-6190.

**BrainWave** 3400 Industrial Lane, Suite 3 Broomfield, Colorado 80020

DEC is a Trade Mark of Digital Equipment Corp. IBM PC is a Trade Mark of IBM Corp

**CIRCLE 485 ON READER CARD** 

# 51/4" MOBILITY, SECURE STORAGE AND WINCHESTER RELIABILITY...

With up to 760 MB per shuttle, each DEX Power Shuttle System comes complete with one or two 5¼ inch Winchester Disk Drive in 2 removable canisters and a disk controller.

Along with a one year warranty including shock related failure, the DEX Power Shuttle Family is designed to get you in and out of a wide range of environments from shock isolated commercial use to the harshest industrial requirements.



1061 SOUTH MELROSE AVE PLACENTIA, CA 92670

#### **DEX POWER SHUTTLE-172**

1 OR 2 86 MB DISK DRIVES

#### **DEX POWER SHUTTLE-346**

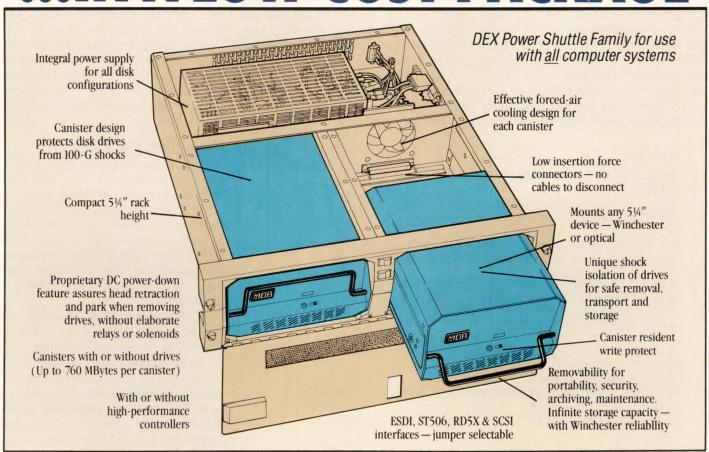
1 OR 2 173 MB DISK DRIVES

#### **DEX POWER SHUTTLE-760**

1 OR 2 380 MB DISK DRIVES

714 • 632 • 1841

## ...IN A LOW COST PACKAGE



VMS comes with two full-screen editors: DEC Editor (EDT) and Extensible VAX Editor (EVE). Both are fullfunction screen editors that allow you to create text files and programs. Quite a bonus considering that some operating systems come with only a line editor.

Although EDT has been available for almost eight years—and is both a line- and a screen-oriented editor—it does offer many features, such as a start-up command file that lets you tailor your EDT environment to suit your requirements. For example, you can create commonly used macros (a combination of commands) and keyboard definitions for automatic operation.

Additionally, EDT has the provision for a journal file to keep track of each entry, making recovery easy if work is unexpectedly interrupted. Other capabilities include a multibuffer function and a large command set to facilitate editing.

EVE is an editing interface to the VAX Text Processing Utility (VAXTPU, or more commonly, TPU). TPU is a text-processing language, and EVE is written in this language. EVE has all the EDT abilities mentioned previously, but also has multiple windows to allow editing of two files on the same screen. Text can be moved from one window to another. When exiting from EVE, all modified buffers are written back out to disk an improvement over EDT.

Of course, the software developer is looking for more than editors. And VMS does provide a powerful linker resource. The VMS linker combines individual modules (separately written and compiled) into a single executable image. (Image refers to a single program.) And, as can be expected, the linker supports all VMS programming languages and is able to support shareable images.

Because it's important for you to keep track of the code operation, the linker produces the necessary symbol and cross-referencing tables, can make use of various object modules, and serves as a powerful debugger.

#### **VAX Control**

Although there are other features of VMS that make it ideal for programming, including a wide variety of languages such as Ada, APL, BA-SIC, BLISS, C, COBOL, FORTRAN, LISP, Pascal, PL/I, and RPG II, the real features are at the user level.

One important control feature is the command language processor the Digital Command Language (DCL). The DCL language, through which you communicate with the VMS operating system, is an extensive set of commands that allow you to do various tasks. You can use DCL interactively or in a batch mode. Moreover, DCL commands can be written into a file and executed as a command file (Listing 2)—normally called a command procedure.

Command procedures are extremely powerful. DCL is a programming language with subroutines. branching, variables, functions, and other components. Command procedures can perform backups, check modules in/out for program development, and compile/link programs.

VMS is a multiuser system—several users can share the processor's time. VMS provides the ability for multiple users of the same program to be using the same code. For example, user Steve and user Dave, or both, can use DECalc (a spreadsheet). The read-only portion of DECalc can be shared by both (or any number of) users. Let's say the read-only portion of DECalc is 120 Kbytes; the readwrite portion 55 Kbytes. If the code were not shared, each user would require 175 Kbytes of virtual memory, or a total of 350 Kbytes. With the read-only code being shared, 120 + 55+55 = 230 Kbyte of virtual memory is needed—a savings of 120 Kbytes. The savings would be multiplied by the number of users sharing the program.

VMS provides multiuser capability with a utility called Authorize for managing user access to the system. Thus, you can restrict users by time of day, day of week, dial up over modem and across the network, as well as establish privilege levels, set usage of disk and physical memory space, and restrict program usage. Although it's worth knowing the Authorize utility, be aware that it's difficult to learn, and cumbersome to use. But don't be dismayed; there are a number of command procedures that obviate the need for you to get into Authorize.

#### Managing the Records

Regardless of the operating environment being used, how files and records are managed is important.

Within the VMS environment, Record Management Services (RMS) is a set of generalized services that assist your programs in processing and managing files and their contents. RMS supports three types of file structures:

- Sequential Files—records arranged sequentially in the order in which they are stored in the file;
- Relative Files—a series of fixed-length record positions (or cells) numbered consecutively from 1 to n. The number, referred to as the relative record number, indicates the record cell's position relative to the

```
LISTING 2
```

\$ SET DEFAULT 'DEFDIR'

\$ EXIT

\$SKIP\_CNTRLY:

\$!

\$! This is the new MENU command file which will allow the system \$! manager to do things even if he has never read the manual.

\$!

\$ DEFDIR = F\$ENVIRONMENT("DEFAULT")

\$ SET DEFAULT SYS\$MANAGER

\$ ON CONTROL\_Y THEN GOTO CNTRLY

\$ SAY = "WRITE SYS\$OUTPUT"

SESC[0,8] = 27

\$ DASHES = "---

CRLF = FFAO("!/")

CLS = ESC + [H" + ESC + [J"]

\$ IF .NOT.F\$GETDVI("SYS\$OUTPUT","TT\_ANSICRT") THEN CLS = CRLF+DASHES+CRLF

\$ GOTO MENU\_NOWAIT

# \_NIIIS\_

# Will B

#### Features:

- 68000-based architecture offers high degree of intelligence, versatility and speed
- Software programmable as NTDS Computer, Intercomputer, or Peripheral; 16-, or 32-bit NTDS word size
  - 64KB EPROM sockets available for customer-specific applications
  - Input and Output Time-out Timers
  - Full duplex NTDS transfers
  - NTDS Type A, B and C (SLOW, FAST and ANEW) available



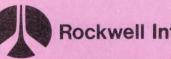
- FIFO buffering for increased data rates
- Software programmable as NTDS Computer, Intercomputer, or Peripheral; 8-, 16- or 32-bit NTDS word size
- Software driver and test program included
- Input and Output Time-out Timers
- Full duplex NTDS transfers
- NTDS Type A, B and C (SLOW, FAST and ANEW) available

Other Commercial to Military Links UNIBUS — NTDS, QBUS — NTDS, BI — NTDS, Low Level Serial — UNIBUS, NATO-STANAG-4156 FOR PC AND QBUS

**Autonetics Marine Systems Division Autonetics Electronics Systems** 

P.O. Box 4921, GG36 3370 Miraloma Avenue Anaheim, CA 92803-4921 Telephone (714) 762-1476

Address Inquiries to:



**Rockwell International** 

...where science gets down to business CIRCLE 418 ON READER CARD

beginning of the file; and

• Indexed Files—allowing sequential and random access of records. This method is typically used in business applications.

Callable Sort/Merge facilities help manage the data within the VMS environment. Sort/Merge facilities can be incorporated into a user program or invoked as utilities. The extent and the flexibility of the routines are impressive. Collating sequences may be changed and multiple

input and output files may be used, as well as record manipulation. For example, an input file with 20 fields may be sorted by any number of fields with the output file containing a subset of the original fields.

#### **Handling the Storage**

The most obvious job of an operating system is to handle the storage devices in the system; VMS provides that capability through its sophisticated Backup utility. VMS can per-

form and record both incremental and complete backups. Either an entire volume or a selected subset of files on the volume may be backed up. Backups may be performed to either tape, disk, or floppy drives.

There are some problems with backup in VMS versions prior to 5.0: it doesn't work across the network. What you need to do is back up on machine A, create a save-set, copy it to tape, and physically move it to machine B. VMS 5.0, however, reportedly solves this problem by providing backup utilities designed specifically for the network.

Unfortunately, VMS has no archive utility. In contrast to Backup, an archive utility allows you to physically remove data from the disk, but the file information remains; therefore, the system knows the file exists on some backup medium.

#### **The Wire Connection**

Because DEC emphasizes networking, and communications in general, you shouldn't be surprised to learn that VMS was built for networking, and the basic elements for networking are incorporated. However, a separate license, known as DECnet, is required to use networking. DECnet is extremely powerful because it supports virtual terminals. transparent file access, task-to-task communication, and routing. Just about everything that can be done to a file on a local machine can be performed transparently on a file residing on a remote machine.

Next month, HC/WG Lab staffers will look at PDP operating systems: RSTS, RSX, and RT-11.



With Softool's menu-driven CCC Turnkey, you can start productive work immediately.

Change and Configuration Control (CCC®) manages changes, the relationships between changes, and complete software versions and releases as a unit.

#### You'll be in control!

#### **CCC** tracks everything:

It hand'es source code, object code, executables, job control, 4GLs, procedures, documentation, etc. It supports all programming languages. It can reconstruct previous versions on demand.

#### **CCC** is an integrated product:

Other vendors require multiple products to perform only a subset of the functions that CCC handles.

#### **CCC** is a proven product:

Over 1,500 Softool products are installed worldwide on: DEC VAX, MicroVAX, and VAXstation (VMS and ULTRIX) • IBM 370, 30XX, and 43XX (MVS/SP, MVS/XA, and VM/CMS) • Honeywell (GCOS 8) • DG MV (AOS/VS) • Sun Microsystems (UNIX) • Gould (MPX and UTX) • Harris HCX, MCX (HCX/UX and HS/UX).

Call today for more details, or a hands-on demonstration, or for information on the next seminar in your area.





340 South Kellogg Ävenue, Goleta, California 93117 Telephone: (805) 683-5777
Telex: 658334 FAX: (805) 683-4105

See us at DEXPO/Spring—Booth #337

**CIRCLE 449 ON READER CARD** 

For additional information about the products discussed in this article, please contact the company directly or circle the appropriate reader service number.

Accusoft Enterprises 8041 Foothill Blvd., Ste. A Sunland, CA 91040 818-951-1891 Circle No. 144

Digital Equipment Corp. Maynard, MA 07154-2571 617-490-8365 Circle No. 145 Microsoft Corp. 16011 NE 36th Way P.O. Box 97017 Redmond, WA 98073-9717 206-882-8080 Circle No. 146

Pick Systems Inc. 1691 Browning St. Irvine, CA 92714 714-261-7425 Circle No. 147 Sometimes NEW is too much and USED isn't good enough. Our REMANUFACTURED DEC\* computer equipment fills this void and offers the best of both worlds.

# When Used Isn't Good Enough



#### **Quality Equipment**

- •CAD/CAM Diagnostics
- •Fully Inspected for Wear
- •Six- Month Warranty
- •Lease/Finance Options

#### **Depot Repair**

- •Repair/Exchange Service
- Complete Testing
- Volume Discounting
- •Six- Month Warranty

Call for a price list



7880 Foundation Drive Florence, Kentucky 41042 **800-722-4777** 

\*DEC Registered Trademark

See us at DEXPO/Spring—Booth #200
CIRCLE 486 ON READER CARD

#### Data communication with RSTS/E

STS has been treated by most: processor. communications vendors (ina step-child/third-cousin. This is mainly caused by the fact that instructions for writing a device driver for RSTS to interface with an unusual communications gadget are not really documented. Thus, only brave souls with a masochistic hobby (like me) have ever written a device driver for RSTS to communicate with the outside world.

third-party communications hardware/software packages that run under RSTS; I know of several, but I invite all of them to send me information (2404 E. Nutwood #E23, Fullerton, CA 92631). If there is sufficient response, we'll devote an entire column to third-party communications for RSTS.

DEC-supplied RSTS/E data com- : munication typically falls into four categories:

- RS-232/422 (KB devices, keyboard ports).
- DMC-11/DMR-11 DDCMP ports (normally used for DECnet),
  - 2780/3780 ports, and
- Ethernet (normally used for DECnet).

#### DMR-11/DMC-11 DDCMP Ports

The Digital Data Communications Message Protocol (DDCMP) is the transport layer for most existing DECnet installations.

Although smaller PDP-11 operating systems (such as RSX) implement DDCMP in the operating system so that DECnet can be run on a serial device such as a keyboard. RSTS developers chose to offload the protocol handling onto another : KMC-11 processor. Just as the

cluding DEC) as something of works rather well. There are, as always, good and bad points about it, however:

- speed—up to 1 Mbaud; and
- reliability—DDCMP ensures error-free transmissions, and the protocol handles retransmissions when necessary.
- expense—DMCs are relatively expensive on a cost-per-port basis;
- bus loading—at least one, and Several companies have produced : sometimes two or three, slots per port;
  - programming—DMCs appear different to different programs, and allowances must be made by the programmer for the board; and
  - compatibility—both ends must : have not only the software but also the hardware.

Some of these points may be offset by your particular network configuration. For example, if you must have a very reliable, full-time network of RSTS machines, a network of DMCs might be a very good way to go.

#### 2780/3780 Ports

DEC has been de-emphasizing communications between PDP-11s and IBM systems in general; this is evident by the current lack of significant support for the two existing 2780/3780 communications packages on RSTS. The veteran package, called RJ2780, is very old, and requires disabling some of the significant new features of RSTS to run. RJ2780 also requires that you use the older spool-

The newer, high-performance 2780/3780 system offloads the communications protocol overhead onto a

DDCMP protocol is offloaded to a This method of communication: DMC-11, the KMC-11 controls the transport aspects of the 2780/3780 protocol. RSTS has many internal structures to support this use, such as the II: (IBM interconnect) driver and bridge blocks, to enable the PDP-11 to communicate with and control the KMC-11.


#### Ethernet

Ethernet is the newest member of the RSTS communications family. Until recently, RSTS Ethernet was available only for DECnet. With the most recent release, however, Ethernet is directly available to user programs. Of course, Ethernet communication requires a lot of information that BASIC-Plus can't provide through its standard SPEC%() calls. So MACRO subroutines (generally through BASIC-Plus-2) are required if you are using Ethernet without DECnet.

Ethernet has the advantage of being a full two-way DMA communications method that permits many communications channels through a single medium. You don't have to "star" out to each network node, and the network is not dependent on each of its members remaining functional. Ethernet controllers are now available for most computers, and due to the rules set up by Intel, Xerox, and DEC (the owners of Ethernet), users must be compatible or they can't use Ethernet to describe their network.

Some third-party manufacturers have started to make specialized Ethernet equipment for DEC. To me, the best is the adapter that eliminates the big, bulky, expensive Ethernet cable and enables you to use cheap, reliable RG-58 coaxial cable end to end. H

Part of a continuing series of Bomb Squad Field Updates



#### Famous Last Words:

Methods, Ltd. - Con Edison - Condor Electronics - Corporate Syst. Group - Crystal - Eagle Signal Control - Eastman Kodak Co. - Econolite - El Dupont de Nemours .

. Co. - Codar Tech. Inc. - Computer N al Equipment Corp. - Dow Chemical

66 Who cares whether the computer is set to exactly the right time, or whether my network is synchronized? Time is relative. Plus or minus five minutes, an hour, even a day.

ime is relative only if you're Einstein. The non-physicist above is about to get a lesson in the absolute value of time, because he just set his computer to the wrong time and blew three weeks of accounting data. The point of this ad:

If you don't have a perfectly dependable time source connected to your computer, brace yourself for an explosion. Data time bombs are waiting to blow your operation sky high. Which is why you should take advantage of a special, limited-time offer to order our uncorruptable, tamperproof Time Source™ products for your computer - accurate within 4 milliseconds of Coordinated Universal Time, the world time standard, as broadcast continuously by the National Bureau of Standards.

#### **WE'RE SURROUNDED** BY BELIEVERS

Since we introduced our Time Source products last year, two of the "big eight" accounting firms are now auditing clock integrity. And our customers, some of whom surround this ad, have

recognized the importance of correct time. Why?

 Because unsynchronized computers lower manufactur-

synchronize computers...99

**Business Week** 

ing efficiency, and wrong system clocks guarantee payroll errors and re-runs.

- Because unsynchronized computer networks are inefficient and write old files on top of new ones, or won't allow important transactions (ie; funds transfers) between systems with suspect timestamps.
- Because computer operators don't always remember to switch to daylightsaving time, and the wrong time means customers are billed at incorrect rates
- Because you, the computer user, need a time stamped audit trail for legal and accounting purposes.

 Because you want to eliminate clock tampering, the most common method hackers use to fool computer security and give themselves

free time.

66 I only act like 'Goober. It's easy to see that Time Source technology can save more than just money. 99

George Lindsey, actor and ousinessman. Plays "Goot on the Andy Griffith Show.

#### WHEN WAS THE LAST TIME YOU GOT BLASTED?

Every single time you get blown up by a data time bomb, it probably costs you more than the price of a Time Source unit.

Go on down to your own computer room and ask around. Who sets the system clock? Have you had to re-run a month's work because some goober inadvertently entered the wrong month or year? Ever had a security problem? How much more efficient and error-free would it be if all systems clocks were automatically and continuously synchronized?

#### THE NEVER-SET-YOUR-**CLOCK-AGAIN \$1495**

Order our Time Source now and receive PC software free!\* Micro-VAX price only \$1495. For other models and network software, please call for prices.

Call 800-338-PSTI (or 800/638-TIME in CA) today. Before your time runs out.



**PRECISION** STANDARD Time is more

TIME, INC. than just money.

- Paclific Belli - PG & E Cút. - Pachard Electric - Quad Graphics - Rela, Int. - R. D. Percy - Sandia National Lats - Samb Clara, County - Settom Tech., Int. - Shell Devel. Cút. - Silicon Graphics - Simplex - Samber Lisea Accel. Cit. - Sambrof Sarda - TRW - Tyco Technology - Univ. of Texas at Austin - Univ. of Westem Charin - U.C. Bertaley - U.S. Beological Survey - V.A Medical Cit. - Westem Gear - White Sands Missile Rango





#### **PRECISION** STANDARD TIME, INC.

105 Fourier Avenue • Fremont, Calfornia 94539

- I have a data security problem.
- ☐ I have a network synchronization problem.
- ☐ I have a problem.
- ☐ I want to remind every single person who comes into my office about the importance of correct time.

Send me a Time Source, today. Attached is my business card or letterhead and a ☐ check or ☐ purchase order for \$1495\*\* (CA residents add 7% sales tax.) I understand I have an unconditional, 30-day moneyback guarantee. \*Offer is for a limited time only. \*\*We also accept VISA & MC over the phone

Copyright © 1988 by Precision Standard Time, Inc. Time Source is a trademark of Precision Standard Time. The other companies mentioned in this ad own numerous registered trademarks.

### Yes, sysop, there are graphics systems in your future



any sysops think that they don't have to worry about graphics—that it isn't something needed in their application. Are they in for a shock—a future shock. Graphics applications might not be needed, but they will be used.

The greatest thing about writing about graphics today is that the subject doesn't need justification. Arguing against graphics (or better graphics) is like going to war against common sense. And everyone seems to be getting on the sensibility bandwagon.

For the record, the commonsense adage is: displayed images convey more information than alphanumeric, and color displays more than monochromatic. To the engineering and scientific community, graphic displays are essential for design, engineering, and analysis.

In the business community, graphics have always been perceived as ... well, nice. But, in the business community, quality hasn't been much of an issue, with the term business graphics shorthand for low-quality graphics (poorly drawn pie charts, for instance) in much the same way that draft-quality output in printers has always represented the quality offered by a competitor's near letter quality printer. But, as the raw cost of graphics falls, business is finding reasons to believe graphics is important there, also. According to results from a Wharton Applied Research Center study, supplied to us by Project Software & Development Inc., visual aids used in presentations allowed the speaker to:

- be more effective.
- look more professional, and
- win consensus in 28% less time.



**Figure 2—A Macintosh II running MGMStation CAD/CAM software provides** a powerful engineering workstation for a host system.

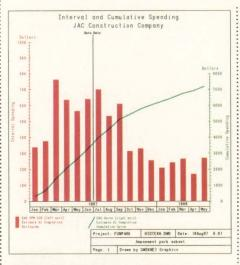


Figure 1—Because graphics can make your presentations more effective, even business packages incorporate graphics output into their repertoire.

This might not rock your MIS department to its foundations, but these facts convinced the folks at Project Software to add a graphics package to their project management plan. The new software allows users to produce histograms, network diagrams, and bar charts (in color), directly on transparencies. The software runs on PCs with MS/PC-DOS 3.0 or higher. The Qwiknet Graphics costs \$645; the project management software costs \$1,495.

Whether or not they have read the study, users have noticed the trend. According to a 1986 IDG Communications Research Department study of PC applications programs, business graphics ranked fifth in popularity after spreadsheets, word processing, communications, and database man-

agers. The deluge begins.

The meaning behind this declaration of the true desirability of graphics is that regardless of the nature of your application (unless you're still running back-room batch operations. in which case you had better update your resume anyway), you had better get up to speed on graphics. Users want (read, demand) graphics, and not only so they can play games—at least not entirely. It's necessary for you to understand that solutions to graphics needs come in many flavors.

Graphic workstations, designed for nothing more than display and manipulation, tend to be highpowered and specialized computers in their own right. They translate, rotate, and scale (the first-order transformations) images. These workstations are usually designed around high-performance silicon and are expensive—unless you need the display and manipulation functions, in which case they are not expensive but essential.

For less graphics-intense or graphics-critical applications, there are more general-purpose terminals that put graphics on your system without great effort. The classic "for instance" here is to make an Apple Macintosh do the graphics work. It has a simple user interface that's easy to learn and (as you read in "Making Computers Speak the Same Language: Networking Macintoshes With VAXes," Hardcopy, page 44, February, 1988) even the interconnection is relatively straightforward.

Macintosh-based terminals are not resigned to the lowest end of the application spectrum either. Manufacturing Design Systems is running MGMStation CAD/CAM software on the Macintosh II. The software includes an IGES translator that makes it easy to integrate with existing design stations. The complete subsystem (Macintosh and software) costs \$8,950.

And, of course, if you cast your fates with IBM PCs, rather than Macintoshes, the third-party folks won't leave you stranded. Microsystems Engineering Corp. has introduced its MASS-11 Draw 5.0-an object-oriented graphics package that gives PCs Macintosh-type illustrating capability. The software requires an : EGA or Hercules graphics card and supports freehand drawing, editing, scaling ability, and a tracing function that converts raster images to compressed vector images. This software costs \$495.

#### Reader Interest Level

High Medium Low

Circle No. 263 Circle No. 264 Circle No. 265


#### Additional information about the products or services described in this article can be obtained by contacting the company directly or circling the appropriate reader service number.

Manufacturing **Design Systems** 23011 Moulton Pkwy. C-1 Laguna Hills, CA 92653 714-951-7332 Circle No. 101

**Microsystems Engineering Corp.** 2400 W. Hassell Rd. Ste. 400

Hoffman Estates. IL 60195 312-882-0111 Circle No. 102

**Project Software &** Development Inc. 20 University Rd. Cambridge, MA 02138 617-661-1444 Circle No. 103



### **PDP**clustering

Cince its introduction, the PDP-11 has Deen one of the most reliable systems for data processing departments world-wide. Until now, the CPU power of even the largest PDP-11 couldn't handle the growing needs of today's organizations. Now there's The Link, the solution to CPU bound PDP-11's running RSTS/E.

PDPclustering with The Link allows your system virtually unlimited growth. You can add up to 63 users on each node of your PDPcluster.

#### The Link:

- · Offers unlimited CPU power
- · Allows totally transparent access to shared disks
- Uses standard DEC hardware

- · Requires no application program modification
- Enforces full file protection and record

#### The Link includes:

- · Communication interface hardware
- · Link system software
- Complete documentation
- 90 day warranty
- · Extended support available

#### Free 30 day trial.

For more information on The Link call:

Northwest Digital Software, Inc. West 405 Walnut, P.O. Box 1797

Newport, WA 99156 Phone: 509-447-5631

See us at DEXPO/Spring—Booth #304



NORTHWEST DIGITAL SOFTWARE, INC.

Established 1979 **CIRCLE 379 ON READER CARD** 

## DILOG Subsystems



#### The PROBLEM SOLVERS

There's good news. And better news.

You know you can rely on DILOG to solve your controller/coupler problems...over 95,000 in the field. Good news.

Now, DILOG offers subsystems too. Better news. You and your customers can pick from over 350 subsystem combinations...any DILOG controller and peripheral you can think of. All from one source.

#### **ADD-IN SUBSYSTEMS**

You need a 5<sup>1</sup>/<sub>4</sub>" disk subsystem or <sup>1</sup>/<sub>4</sub>" Q.I.C. tape back up with a reliable interface. DILOG Problem Solvers have it... complete in a BA123 or BA23 compatible housing with cables, ready to operate.

As your subsystem needs get larger, your problems don't. DILOG Problem Solvers offer state-of-the-art interfaces for today's or tomorrow's large capacity disks and high speed tape drives.

#### ADD-ON SUBSYSTEMS

You need hard disk capacities...
single drive from 70 MB to multiple drives with 5 GigaBytes or more. And high speed tape back up. DILOG Problem Solvers have it...popular drives...interfaces...
compatible housings...

#### cables...everything. INSTALLATION

DILOG Problem Solvers can help you install your subsystem, interface your computer system or run diagnostics tests...everything. Staff personnel world-wide make it easy.

CIRCLE 454 ON READER CARD

#### SERVICE

Even after installation the DILOG Problem Solvers can handle service... subsystems or the complete system. Again, you can rely on DILOG's Problems Solvers. Sole source supply. Sole source service. Faster than 3rd party service too.

Subsystems, installation, service... all just a phone call away.



#### 1-800-DILOG32 (outside Calif.)

Corporate Headquarters 1555 South Sinclair Street Anaheim, CA 92806 (714) 937-5700, Telex 6836051 FAX: (714) 978-2420


See us at DEXPO/Spring—Booth #1139

# STORA

MASS STORAGE INDUSTRY FORUM

FROM THE PUBLISHERS OF HARDCOPY MAGAZINE AND HC/WG LABS MAY 15, 1988, VOL.1, NO. 4

## ANGLING FOR THE RIGHT TRACK



track to track. One method uses a stepper motor attached

to an arm carriage that supports the head/tree assembly. As depicted on this Seagate Technology (Scotts Valley, CA) Model 225, every 0.9 degrees of rotation of the capstan motor, located in the lower right-hand corner, equals one step (center of one track to the next). Notice that the radius of the step is greater than the capstan movement. Thus, a 0.9 angular change translates to either 1.3 or 1.7 mils of movement depending on the track density (600-800 tpi). To ensure accuracy of stepping, Seagate uses a so-called barber pole band that is tilted to the angle of movement. As the carriage moves in or out, one band on the pole unwinds while the other rewinds, giving the barber pole effect. The result being that the desired track is never clipped.

#### **HEAD ADVANCES**

Tiny electronic transducers mounted inside your Winchester disk drive sense subtle changes in magnetic flux to denote the presence or absence of stored data

by Peter Gove

#### page 8

#### **HC/WG LABS ADDS A** WINCHESTER TO YOUR **MACINTOSH**

The February issue of Hardcopy showed you how to attach an Apple Macintosh to your VAX, but to do so you have to make sure you have enough local storage to contain all the necessary programs.

#### I. DAL ALLAN AND KEN HALLAM'S I/O **UPDATE**

Keeping track of committees page

#### GEORGE LANGWORTHY'S **INSIGHTS TO OPTICAL STORAGE**

CD-ROM: Taking its first steps or putting on running shoes? page 13

#### **PHIL DEVIN'S ROTATIONS**

The mouse is about to roar page

StorAGETM is a trademark of Seldin Publishing Inc.



# APPLE©CRATE & Seagate ...Quality Works

# Introducing APPLEC CRATE

Our sub systems have been designed to provide quick and easy installation and are fully compatible with Apple Mac Plus, Mac SE and Mac II.

These powerful systems include driver and utility software, an internal power supply,



SCSI cabling, all necessary hardware and have been shock mounted for trouble-free transport.

The Apple Crate comes with a 2 YEAR WARRANTY on parts and labor and a direct watts line to our "72 hour turnaround" service department. Complies with the limits for a Class B computing device pursuant to

Subpart J of Part 15 of FCC rules. Patent pending.

Apple, Apple Mac Plus, Mac SE, and Mac II are registered trademarks of Apple Computer, Inc.

#### The Apple Crate provides:

- Additional SCSI port which allows daisy-chaining up to 7 SCSI devices
- Convenient fuse holder
- · SCSI address select
- Controls and cable controls clearly marked and easy to operate.

In California
800-323-9994

Call for same day orders or technical support











6850 Vineland Ave., Bldg. M., North Hollywood, CA 9160

(818) 766-4001

**CIRCLE 414 ON READER CARD** 

#### StorAGE

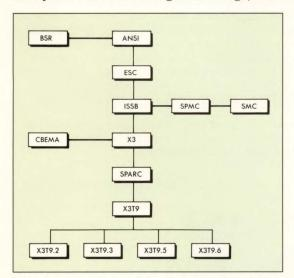
#### I. DAL ALLAN AND KEN HALLAM'S I/O UPDATE:

In last month's column (*StorAGE*, page 4), we briefly covered what ANSI, ASC, ISO, and IEEE stand for, but that is not the end of the strange acronyms used for identifying standards.

The Accredited Standards Committees (ASC) have their own numbering systems. X3 is the title of the committee responsible for "Information Processing." The committee responsible for host-to-host and host-to-peripheral computer interfaces is X3T9. Not surprisingly, it has the title "I/O Interfaces."

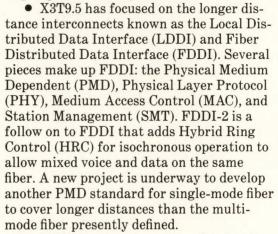
With so much activity in this area, several subcommittees operate under X3T9, and the following are the ones that you hear so much about.

- X3T9.2 is best known for the Small Computer Systems Interface (SCSI). Earlier work by this committee never came to fruition so, until SCSI, it was unknown. It is now responsible for the Flexible Disk (floppy) and the Enhanced Small Device Interface (ESDI) standards as well.
- X3T9.3 has generated the most standards, and both the X3T9.2 SCSI and ESDI efforts as well as X3T9.5 are spin-offs from projects within X3T9.3. When the workload in any one subcommittee gets too large, it is



**This is** a profile of where the standards fit in relationship to one another. The lowest level of technical working groups (X3T9.2...) is supported by a bureaucracy that ensures the proper throughput of standards development.

subdivided. Standards originally completed in X3T9.3 include the Rigid Disk Interface (RDI), Storage Module Drive (SMD), and Intelligent Peripheral Interface (IPI). There are several pieces to IPI: the Physical Interface, IPI-2 Device Specific command sets for disk and tape, and IPI-3 Device Generic command sets for disk, tape, optical disks, and communications. Current activities include the Enhanced Physical Interface, the High Speed Channel, and the Fiber IPI.



• X3T9.6 is not presently active, but it developed the Streaming Cartridge Tape Device Interface (more commonly known as QIC02).

Future columns will describe most of the interfaces listed herein, but for the moment, we will stick to a description of the standards committee structure.

Interestingly enough, most of the technical work on standards is done in meetings that are untitled—the working groups. Every subcommittee has at least one working group, although several may be in progress at the same time. A working group can have from two to 50 participants dedicated to completing specific tasks.

Figure 1 is an organization chart of the bureaucracy behind the technical committees.

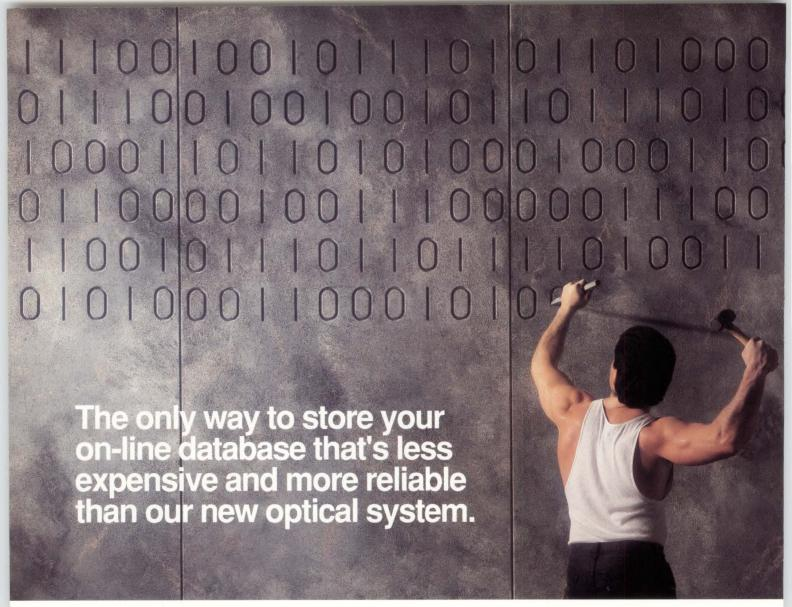
Are you impressed by the size of the organization, or dismayed by the strange acronyms you see?

The X3 line appears to run straight through to ANSI, but a few other groups are in the path. The Executive Standards Council (ESC), Standards Planning and Require-





KEEPING TRACK OF COMMIT-TEES





If you've been banging your head against the wall trying to find a low-cost, reliable way to store your large on-line database, EMC has the solution.

Because now, there's Archeion Database System. A rock-solid alternative to expensive magnetic disk storage.

This system, the newest addition to EMC's Archeion

family of optical storage products, gives you the benefits of optical technology with the flexibility of a magnetic disk.

Benefits like unlimited user accessibility. Direct access capabilities. Unmatched durability, performance, and capacity.

Archeion Database System is ideal for both your relational database and archiving applications.

It works in conjunction with any DBMS

package you're currently using, so when you choose Archeion, you're not caught between a rock and a hard place when it comes to software compatibility.

Archeion will support up to 56 optical drives. Each drive provides one gigabyte on-line storage. What's more, Archeion has removable media. One drive can service many gigabytes of data.

Because it utilizes WORM technology, Archeion's media has a useful life of 30 years or more. And it's virtually indestructible. Data is actually burned into the disk so it's as safe as if carved in stone. This means data integrity like you've never known.

All this, for a fraction of the cost of magnetic disk

storage.

The end result is simple: if you want a low-cost, reliable way to store your valuable on-line database, buy EMC's Archeion Database System.

Or get your chisel ready.

For more information on EMC's Archeion family of optical subsystems, call

#### 1-800-222-EMC2

(in Massachusetts, 617-435-1000).

#### $EMC^2$

The System Enhancement Company. EMC Corporation, 171 South Street, Hopkinton, MA 01748-9103

> VAX is registered trademark of Digital Equipment Corporation. Archeion is a registered trademark of EMC Corporation.

CIRCLE 382 ON READER CARD

#### StorAGE

ments Committee (SPARC), and the Standards Management Committee (SMC) are responsible for the functions their names describe.

Requests to work on interface projects are initiated in a subcommittee and are moved up the chain to SPARC, where they are perused and either recommended to X3 for approval or returned to the requesting committee.

Responsible for budgeting, approving officers, and developing operating procedures, SMC is the interface between X3 and the Secretariat. The SMC makes the rules by which the Technical Committees (TCs) operate, and the policy on the procedures to follow. The TC membership fees are set by the SMC, and are used as income to offset the cost of the Computer Business Equipment Manufacturers Association (CBEMA) services.

As with all management structures, SMC has been criticized for not understanding what the troops need to get their jobs done. This was more true in the past than at present. The SMC is now more responsive to the changing needs of the working committees.

When the Board of Standards Review (BSR) receives a document for approval to distribute for public review, it is assigned a number by ANSI by which it will eventually be known as a standard. Getting a proposed standard to this point is an uphill battle. Public review represents the beginning of the downhill run for the proposal to become a standard.

Even more important, the BSR verifies that the proposed standard was developed in an open and non-exclusive manner. It is important that ANSI standards represent the thoughts and opinions of all participants, and offer the opportunity for all interested parties to comment on the technical content. All types of legal implications and liabilities could result from a national standard that was developed otherwise.

To this end, ANSI has procedures that ensure consensus on the content of the standard. That does not mean unanimity must exist as that would enable any party that did not get exactly what it wanted in the standard to prevent the acceptance of the standard.

This is not to say that disagreement by any party is lightly regarded. Negative votes against a proposed standard are cause for concern, and every effort is made to resolve them. All correspondence relating to objections and responses from the committees are retained for review by the BSR, to ensure that everything possible was done to settle the reasons behind a negative vote.

Our first personal contact with the X3T9 standards activities came when it was a hotbed of political infighting over the attempted standardization of the IBM Block Multiplexer Channel. Fortunately, since then, no other serious problems of negative votes have caused concern to BSR on proposed X3T9 standards. They have all been forwarded with unanimous approval.

The charter of the Information Systems Standard Board (ISSB) is to manage the activities of several accredited standards organizations in information processing. It is the only point of interoperation between organizations such as IEEE, EIA, and other ASCs. As such, its primary task is to resolve conflicts and duplications in the standards arena.

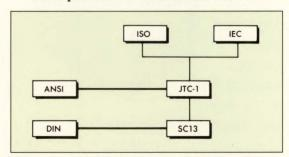
CBEMA is the Secretariat for the ANSI X3 committees. It levies the fees on members of the working committees to raise money for the administrative services that they perform for the committees. CBEMA issues all X3 documents for public review.

Keeping track of all the TC projects is a massive task because X3T9 is but one of the many X3 TCs. Dozens of others develop standards in different arenas.

The Standards Planning Management Committee (SPMC) is made up of member companies that belong to both X3 and CBEMA. It may be simplest to describe it as an adviser to CBEMA on matters covering the operation of the Secretariat.

So much for the American structure. There is another one for international standards as shown in Figure 2.

The equivalent to X3T9 in the Interna-



This represents the hierarchy of the standards organization worldwide and to one another.

"RESPONSI-BLE FOR BUDGETING, **APPROVING** OFFICERS, AND DEVE-LOPING OP-**ERATING** PROCE-DURES, SMC IS THE IN-TERFACE BE-TWEEN X3 AND THE SECRE-TARIAT."

#### StorAGE

"ANSI
STANDARDS
CAN BECOME ISO
STANDARDS
BY GOING
THROUGH A
PERIOD OF
DEVELOPMENT SIMILAR TO
THAT FOR
AN ANSI
STANDARD"

tional Organization for Standardization (ISO) is SC13, an abbreviation for Subcommittee 13. Deutsches Institut fur Normung (DIN) is the standards organization in Germany, and it operates as the Secretariat for SC13.

The equivalent to X3 used to be Technical Committee 97 (TC97) but due to recent changes, TC97 is no more; it has been rolled into Joint Technical Committee 1 (JTC-1), a joint committee of ISO and the International Electrotechnical Commission (IEC). The IEC is the international equivalent of the EIA. Presumably, standards approved by JTC-1 will be both ISO and IEC standards.

Activities in the international arena are by country, and ANSI is the U.S. member to IEC and ISO, as well as Secretariat of JTC-1. JTC-1 is in charge of standards projects for all information processing subcommittees, and covers the activities of IEEE and EIA as well as the X3T9.

Almost all activities in the X3T9 committees are projects within SC13. ANSI stan-

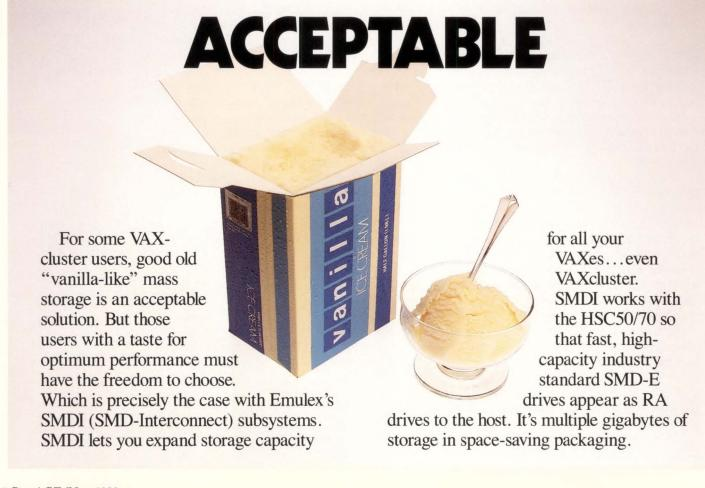
dards can become ISO standards by going through a period of development similar to that for an ANSI standard.

To avoid duplication of effort and expedite events, an alternative known as the Fast Track procedure has been introduced. Fast Track permits a national standard to begin the process of balloting by member countries without going through a development cycle. Experience to date with X3T9 standards is that Fast Track has yet to prove itself.

How does all of this affect the average user of interface standards?

Not at all. Most of this has no bearing or influence on those developing interfaces to ANSI and ISO standards. However, it does explain why sometimes the documentation you must order to obtain the latest copy has some strange numbering scheme.

All documentation in committee is given a number. Typically, this consists of the subcommittee number, the year, and a number assigned serially. As an example, the



working document for SCSI-2 is known as X3T9.2/86-109. Several copies of the working document are generated over the time that an interface standard is being developed. These are treated as revisions. The original SCSI documentation included 17 revisions before leaving X3T9.2 for the last time.

When a proposed standard is forwarded by a subcommittee to X3T9, the document is given a new number-X3T9/88-sss. This identity is in force until ANSI issues a new number such as BSR.yyy-19xx. The yyy is a number assigned serially and xx stands for the year in which it is approved.

A proposed standard can be known by several different document numbers at the same time. The following fictitious example might help:

X3T9.2/88-73 Rev 7A X3T9/89-124 BSR X3.178-19xx

X3.178-1990

The confusion continues even after approval, and the interface becomes known

officially as X3.178-1990. The process has taken so long that a popular, proposed standard is already well known by its original committee number. Unfortunately, the committee number is useless when it comes time to order a copy of the approved standard.

After ANSI accepts a proposed standard and the BSR number is assigned, it is referred to as a Draft Proposed American National Standard (dpANS), and copies are sold by Global Engineering Documents (800-854-7179 or 714-540-9870). In some cases (such as the current effort on SCSI-2), special arrangements make the draft working revisions also available from Global.

There it is. More than you ever needed or wanted to know about the structure of the standards committees.

As we review the status of interfaces in future columns, there will be references to procedures, committees, and acronyms that can be confusing. Hopefully, this column will give you a better understanding.

Reader Interest Level

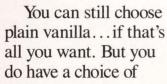
High Circle No. 267

Medium Circle No. 269

Low

Circle No. 271

# EXCEPTIONAL



much more variety with Emulex's SMDI.

See us at DEXPO/Spring—Booth #1115

Call (800) EMULEX 3 or (714) 662-5600 in California.

CIRCLE 492 ON READER CARD



**Emulex Corporation** 3545 Harbor Blvd. Costa Mesa, CA. 92626



Regional Offices: Anaheim, CA (714) 385-1685 Atlanta, GA (404) 587-3610 Burlington, MA (617) 229-8880 Chicago, IL (312) 490-0050 Dublin, CA (415) 829-1170 Teaneck, NJ (201) 836-3717 Washington, DC (703) 264-0670 International Offices: Bracknell 344-484234

Munich 89-3608020 North Sydney 2-957-1669 Paris 134-65-9191 Tokyo 3-234-8951 Toronto (416) 673-1211

VAX and VAXcluster are registered trademarks of Digital Equipment Corp. ©1988, Emulex Corporation, Inc.

# READ/WRITE HEAD ADVANCES

# **ENSURE RELIABLE HIGH-CAPACITY STORAGE**

TINY ELECTRONIC TRANSDUCERS MOUNTED INSIDE YOUR WINCHESTER DISK DRIVE SENSE SUBTLE CHANGES IN MAGNETIC FLUX TO DENOTE THE PRESENCE OR ABSENCE OF STORED DATA AND ARE KEY ELEMENTS THAT HELP DRIVE DESIGNERS KEEP PACE WITH THE DEMANDS FOR SPEED, CAPACITY, AND RELIABILITY

BY PETER GOVE, Peripheral Components International

"IN-CREASING STORAGE CAPACITIES AND PER-**FORMANCE** ARE **ACHIEVED** BY IN-CREASING THE NUM-**BER OF** TRACKS PER INCH (TPI) AND THE NUMBER OF MAGNETIC **REVERSALS** PER INCH."

ith a growing need for instant access to large volumes of information to satisfy the voracious appetite of the information age, manufacturers of storage devices are creating fast, reliable, high-capacity disk drives.

But, users are demanding more than exacting performance—lower costs per megabyte are equally important. But enhanced performance doesn't come cheaply. To this end, disk drive manufacturers are employing new methods and materials to meet the demands.

#### **The Key Element**

One of the pacing factors of disk drive performance, and recording technology in general, is the read/write transducer or head. This technology has been evolving for the past ten years, and even more rapidly in the past three.

How the read/write head is constructed influences, and has a direct correlation with, the industry's ability to tap increased recording density. In fact, the head is the single most important element in a disk drive.

#### **Basic Drive Operation**

To understand the importance of the

heads, consider the basic mechanics of a disk drive. The head, or the read/write mechanism, is an electromagnet and rides on a cushion of air above the aluminum disk, which rotates at 3600 rpm. To record data, the head magnetizes a small section of the disk surface. Reversals in the direction of this magnetism establish a code of ones and zeros, recording the data. When the magnetized areas of the disk platter induce an electric current in the electromagnet, the head reads the stored data.

Disk drive technology isn't new. Thirty years ago, IBM introduced RAMAC, the first disk drive. This system was comprised of 50 disks, each 24 in. in diameter, stored in a 6-ft.-long cabinet. RAMAC had a storage capacity of 5 Mbytes—the equivalent of about 2000 double-spaced, typed pages.

RAMAC was a significant achievement for its time, but clearly a white elephant by today's standards.

Increasing storage capacities and performance are achieved by increasing the number of tracks per inch (tpi) and the number of magnetic reversals per inch. The latter boosts the number of bits per inch (bpi) recorded on each track.

For example, five years ago, 800 tpi and 15,000 bpi were considered state of the art. Today, storage densities have increased to 1400 tpi and 25,000 bpi, and are projected to

be as high as 2500 tpi and 35,000–40,000 bpi by 1990.

#### **A Choice of Technology**

There are three types of heads now in general use: monolithic, composite, and thin film. Each has unique characteristics, but no single one is best for all applications. Head construction is at the heart of the issue. Linear densities of the heads are limited by gap thickness, flying height, and media properties. The smaller the gap and the lower the flying height, the greater the recording density.

Monolithic heads represent where the industry has been. Thin-film heads point to the future. Composite heads are, in many ways, a transition between yesterday's monolithic heads and evolving thin-film heads.

#### **Technology in Threes**

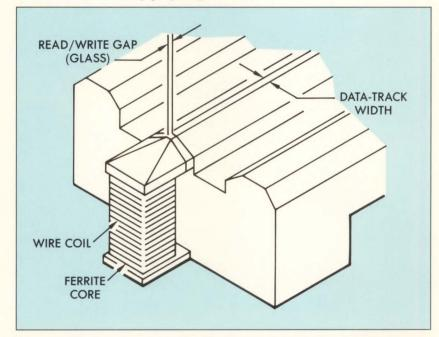
A monolithic head is made almost entirely of ferrite; the only non-ferrite parts are the wire coil and glass used in creating the gap, as well as the material used to bond the pieces together (Figure 1). The ferrite material is brittle and cannot be machined easily or economically to meet the precise tolerances required for higher track densities. The coils of the electromagnet-inferrite heads are wound by hand under a powerful microscope—a slow and expensive process. In many cases, ferrite heads have reached the limits of their capabilities.

A composite head (Figure 2) uses a smaller ferrite core than a monolithic head. The core is made separately, then glassbonded into a hard, ceramic slider-housing. This technique protects the gap area with glass and ceramic material that allows for lower flying heights and, therefore, higher track densities. A composite head can handle narrower tracks than a monolithic head, but the brittleness of the ferrite and limited precision in final machining sharply restrict its potential for any substantial increases in density.

Thin-film-head gaps are created through sputtering, a vacuum deposition process that permits the creation of extremely small gaps (Figure 3). With this advanced process, the gap area is completely enclosed in the sputtered material and, therefore, protected. The core material in the heads is very thin. The major advantage of thin-film technology is that it can handle more tracks

# Figure 1—When manufacturing a monolithic read/write head, the

techniques for melting and flowing glass, used to create the gap, impose limitations on the potential gap thickness. More importantly, the unprotected ferrite in the gap places severe restraints on reliable flying heights.



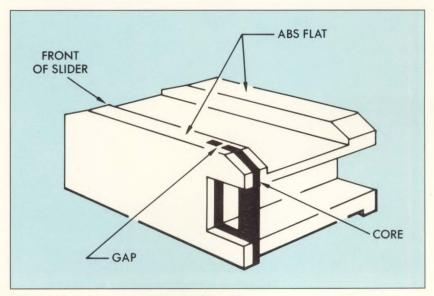
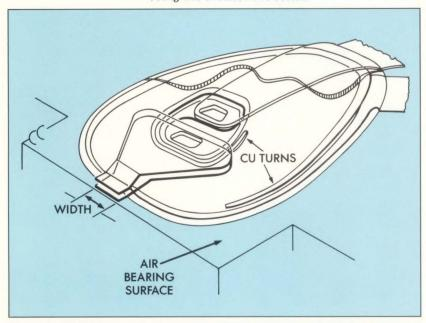



Figure 2—A composite read/write head is composed of a magnetic core and ceramic slider During manufacturing, the core is glass-bonded onto a hard, ceramic slider-housing.

#### Figure 3—Inductive thin-film heads,

when viewed in cross-section, show the relationship of the gaps to the air-bearing surface of the media. The recording gap, that space shown between the two pole tips, is measured in millionths of an inch—the notion being the smaller the better.





inspections.

Figure 4—From masked wafer to partially completed head/gimbal assembly, the thin-film-head manufacturing process requires a complete range of clean-room assembly operations and

per inch than other types of heads, while allowing higher recording frequencies.

#### **Benefits of Thin-Film**

Thin-film heads provide better inductance, higher frequency response, and enhanced track width and signal amplitude control than conventional ferrite heads. However, yesterday's ferrite heads do offer a slight performance advantage on lower frequency response and are still less expensive. Thin-film heads offer better areal density, amplitude, resolution, window margin, and ruggedness.

Thin-film technology provides better overwrite capability, and the shorter gap of a thin-film head permits support of much higher read/write densities. In short, thin-film heads provide superior control over many of the critical physical dimensions and permit the use of smaller form factors than conventional ferrite heads.

Unlike ferrite heads that can vary greatly from production run to production run—and even within a single run—variation in the production of thin-film heads is nil. This means that greater reliability, with established parameters of performance, can be achieved. Thin-film technology allows the drive manufacturer to control track width with micron accuracy. The recording gap, the space between magnetic poles, can be measured in millionths of an inch, and it can be replicated throughout the production run.

#### **How Thin-Film Heads Are Made**

Many techniques used in the manufacture of thin-film heads have been adapted from the semiconductor industry. Disk manufacturers concerned with quality test incoming materials to be certain that only those materials meeting the company's standards are used. In fabrication of the wafer substrate, manufacturers employ a series of detailed and complex masking steps using photolithography with precision aligners to ensure that the various layers of fine tracings are properly aligned. Precision cutting equipment slices the 3-in. wafer into 32 bars; each bar can be made into head sliders for 13 thin-film heads (Figure 4).

To ensure a consistent quality, precise slider matching is employed. In this step, automated, high-precision slicing machines and computer-controlled lapping systems are employed. Several proprietary lapping

techniques are used to enhance the dimensional accuracy of critical mechanical parameters.

The head assembly process includes ultrasonic bonding of the leads to the transducer and adhesive attachment of the slider to the gimbal. Flying-height analyzers are used to test aerodynamic integrity and automated production testers are used to check electrical performance of the equipment.

Competitive manufacturers always institute rigorous quality control programs to ensure uniform quality—regardless of design or length of run. Statistical process controls (the use of an extensive database to collect and analyze product data) are used to track each part through the manufacturing process.

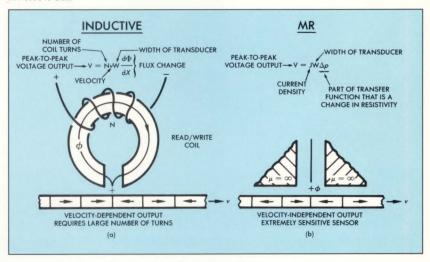
Each slider head is identified by its own serial number so that system and drive manufacturers can trace the manufacturing lot number, wafer number, and date of manufacture even after a head slider has been installed in the field and is in operation. This allows a quality control team to compare the interaction of process and performance design parameters to determine the effects of processing changes on the performance of the product.

#### Magnetoresistive vs. Inductive

Currently, two types of thin-film technology are vying for attention: inductive and magnetoresistive (MR). MR heads have four terminals, while inductive heads have only two. The read and write functions in an MR head are two separate functions, making optimization possible—it writes wide and reads narrow. The read and write functions are combined in an inductive head and optimization is difficult since the read and write widths are identical. An MR head is two to five times as sensitive as the typical inductive head and its sensor is flux-velocity independent.

The MR head offers greater throughput, sharper readback pulse, and a more sensitive flux sensor; however, at the present stage of development, this type of head is sensitive to corrosion, stray fields, and discharge. Nonetheless, MR heads offer significant advantages—even over inductive heads.

The output noise in an MR head produces a low inductive pickup noise; the older inductive head has a high inductive pickup noise for a large number of turns (Figure 5). figure 5—Most disk drives use some form of an inductive read/write element—head (a). This type of head, in order to sense flux changes in the media, is dependent on the movement of the media. The recorded bits moving past the inductive head induce, hence the name, a current in the coil of wire on the head. A magnetoresistive (MR) head (b), on the other hand, is independent of media movement and can indeed sense extremely subtle changes in the flux of stationary media. Rather than induce a current in the MR transducer the resistivity of between the poles changes, thus denoting a change in flux—a written bit.



Input impedance is low in an MR head and it has a high data rate capability. The inductive head has a medium impedance rate and is capable of high data rates.

Be aware, however, MR heads aren't an off-the-shelf technology. It is, however, beginning to move from the engineering lab to the disk designer, where a number of sensory techniques are being evaluated. The results may be available within the next two to three years, permitting the design of 3.5-in. disk drives with capacities above 100 Mbytes.

Peter Gove is director of marketing for Peripheral Components International (PCI), a wholly owned subsidiary of Control Data, based in Minneapolis, MN. PCI designs, manufactures, and markets sophisticated recording heads, head/arm assemblies, media, and other disk drive components for the OEM market.



# 10 MB Formatted 5.25 inch Floppy Disk Drive

Konica Technology, Inc. Main U.S. Office 777 North Pastoria Ave. Sunnyvale, CA 94086-2918 Telephone: 408-773-9551 FAX: 408-720-9288

#### Features:

- ▼ 10.7 MB formatted capacity
- ▼ Reads and writes data onto disk at 480 TPI
- ▼ Uses 5-1/4" floppy media with standard floppy jacket
- Read-compatible with IBM PC standards: reads 360 KB and 1.2 MB floppies
- ▼ Average access time:75 ms
- Embedded SCSI controller (Small Computer Systems Interface)
- Half-height 5-1/4" form factor

The Konica KT-510 combines Winchester disk drive performance with the convenience and economy of floppy diskettes.

This advanced floppy disk drive stores 10.7 MBytes of formatted data on a standard 5-1/4" servo-written floppy diskette, and can read the 360 KB and 1.2 MB floppy diskettes used in today's popular personal computer systems. With a 75 ms average access time and an embedded SCSI controller, the Konica 5-1/4" half-height drive sets an evolutionary new standard in floppy disk drives.

The Konica KT-510 has the high capacity and Winchester-like performance to make it ideal for software distribution and data backup.

# GEORGE LANGWORTHY'S INSIGHTS TO OPTICAL STORAGE

The 120mm (4.75-in.) shiny plastic disk that plays up to 74 minutes of music is a high-technology "miracle." It is the media portion of a VLSI-chip-based, 660-million-byte, read-only computer system. Low-end audio versions now sell for as low as \$100. In the volumes bought by record companies, the cost per disk (with label and packaging) is less than \$2.

Since Compact Disc Read Only Memory (CD-ROM) technology is all-digital except for the digital-to-analog output conversion circuitry, general use by the computer world was logical. It began in November 1984 with the Comdex, Las Vegas, introduction of prototype CD-ROM drives from Phillips, Sony, and Hitachi, with 80–90% of the components identical to the audio versions.

A CD-ROM data format has two key elements: an 8-bit status byte designating which of 256 possible types of information is to follow, and up to 330,000, 2048-byte blocks of data. Although there is a lot of other information on the disk that is used for error correction and various audio purposes, only these two elements are required to grasp the concept of using CD-ROMs for computer storage.

#### What's It Good For?

Anything you can process and store on a digital computer system, you can process onto a CD-ROM. The first CD-ROM application uses large alphanumeric databases from centralized time-sharing systems, such as those from Dialog (Palo Alto, CA).

The most attractive market for conversion to CD-ROM today, however, is information stored on paper and microforms, which constitutes 98% of all mankind's recorded information. CD-ROM production costs are less than .1% that of unprinted paper; estimates are that this cost is even 1% or less that of microfilm or microfiche. Thus, cost makes CD-ROM a compelling storage media.


For an individual school district, a custom CD-ROM could be created to record every kindergarten-through-12th-grade-level (K-12) textbook plus key reference material such as dictionaries. Obviously, there are copyright and licensing issues that must be negotiated by book publishers and school

administrators, but the potential for a student's self-directed study is too great to pass up.

#### **What Took So Long?**

With extremely low media and disk drive costs on an absolute and per-megabyte basis, immediate acceptance and production would seem to follow. Not so. It's more than three years since its introduction, and the first large-volume *personal* computer manufacturer, Apple Computer Inc., has just entered the market.

The Apple CD-SC is compatible with any current-production Macintosh machine, uses an Apple II SCSI interface card, and retails for \$1,119. Grolier (Danbury, CT) announced the first consumer-oriented CD-ROM product—the Electronic Encyclopedia—in Chicago during the summer of 1985. Until the spring of 1988, only Digital Equipment Corp. had a CD-ROM drive available as part of an integrated hardware/software system. Apple has been working on its CD-ROM product for more than two years.



The Apple HyperCard product and concept are well suited for use with CD-ROM data, image, and audio information retrieval. This first entry will undoubtedly be followed by other Apple CD-ROM-based products. Apple's penetration of school and individual education markets could be significant considering the use of CD-ROMs for K-12 classroom material.

Tandy Corp. (Dallas, TX) is distributing the Hitachi CD-R1503SUY CD-ROM drive, with Microsoft Corp. (Bellevue, WA) MS-DOS extensions, interface card, and cable, for \$995. Tandy is on a 48-hour, order-to-delivery cycle, with the units centrally stocked. This is an important benefit to the MS-DOS system integrator. The CD-ROM add-on or the entire system can then be ordered, trained for, and serviced by the nearest of several hundred Radio Shack Computer Centers.

Egghead Software (Bothel, WA), the large discount software retailer, is selling CD-ROM hardware and software. Here is a major independent software provider willing



CD-ROM:
TAKING ITS
FIRST STEPS
OR PUTTING
ON
RUNNING
SHOES?

to pioneer CD-ROM with a view toward longer-term, high-volume sales.

**Multiuser Access** 

The low cost makes CD-ROM well suited to one-on-one access with a personal computer. Database searching is interactive and the "slow" access time (in tenths of seconds) is fine for specific users; however, some will want multiple terminals to access more than one CD-ROM drive. An expensive database—some cost up to \$25,000 per year—need not be duplicated. Restriction for security purposes is another purpose of accessing through a multiuser sign-on procedure.

DEC was the pioneer in multiuser access to CD-ROM with several internal applications, one of which is SOFTbase, a central catalog and description of software product business solutions. DEC claims that this provides faster access to remote locations than delivery over a wide-area network. DEC offers a complete design, build, test, and produce package for CD-ROM databases should the user want a DEC-based, one-stop source.

Early in 1988, DEC extended its Network Applications Support facilities to the Macintosh, MS-DOS, and OS/2 operating systems and users. A CD-ROM drive attached to one of these PCs can be accessed by others on that network.

Meridian Data Inc. (Capitola, CA) is one of several companies recently introducing networked CD-ROM drives. Meridian's small- and medium-volume user system is called CD Net. One, two, or three drives are integrated using Ethernet, ARCNET, or token ring protocols and hardware. The larger user has CD Server, a network board with Intel 80286 or 80386 microprocessor, DRAM storage, software, and space for six halfheight CD-ROM drives. Meridian Data originally established itself with CD Master, a computer, tape drive, and disk drive system designed especially to organize and format data for mastering and producing CD-ROMs.

Reader Interest Level

"INFORMA-

VIDERS CAN

**NOW MAS-**

TER A SIN-

GLE DISK

THE VAX.

MS-DOS,

COM-

PUTERS."

THAT CAN

BE READ BY

AND APPLE

**FAMILIES OF** 

TION PRO-

High Circle No. 307

Medium Circle No. 309

Low Circle No. 311

#### **CD-ROM Standard File Format**

In March, Apple, DEC, and Microsoft announced plans to support the International Standards Organization (ISO) 9660 CD-ROM volume and file format standard. In early 1986, the USA-vendor-sponsored High Sierra group hammered out a volume and file description format standard so that one CD-ROM could be read by any system adher-

ing to the standard. It was presented to the ISO, slightly modified, and is now supported as ISO 9660 by all CD-ROM drive manufacturers.

Information providers can now master a single disk that can be read by the VAX, MS-DOS, and Apple families of computers. Although this "standard" covers traditional forms of computer data, it doesn't fully address compressed image, audio, and full-motion video CD-ROM formats. Extensions to ISO 9660 and additional standards to address these areas are important to the expansion of CD-ROM applications.

#### **Significant Installations**

CD-ROM applications excel when they enable the user to do something that would otherwise be impossible.

For example, in December 1987, the U.S. Postal Service (USPS) installed 438 ZIP+4 CD-ROM address-retrieval systems in 200 locations. Each disk has compressed 109-million addresses blocked within 25-million range records. This allows automated equipment to sort down to the carrier route level and improves computer generation of forwarding-address labels.

The hardware is a Telex MS-DOS PC clone and Hitachi CD-ROM drive with keyboard and video display. This system was designed and installed by First Data Resources (Omaha, NE) under a competitive bid contract and replaces a central computer, telecommunications, and remote terminal system performing some of the same functions.

Both Arthur Andersen & Co. and Arthur Young & Co.—two of the "big eight" accounting firms—announced customized CD-ROM systems.

Arthur Andersen sends MS-DOS-based PCs along with its auditors to speed up responses to auditor and client questions.

Arthur Young's field personnel take Macintosh computers with them. The Arthur Young Reference Series uses the HyperCard in connection with a search engine developed by Knowledge Set. Included on the disk are Federal and State regulations, Arthur Young audit standards, and IRS and court decisions.

#### **First Steps or Running Shoes?**

CD-ROM is taking its first steps. It is a very healthy and fast-growing baby.

First steps? Yes, and they are steps of a Paul Bunyan in the making.

# **HC/WG LABS ADDS A**

# WINCHESTER TO YOUR MACINTOSH

THE FEBRUARY ISSUE OF HARDCOPY SHOWED YOU HOW TO ATTACH AN APPLE MACINTOSH TO YOUR VAX, BUT TO DO SO YOU HAVE TO MAKE SURE YOU HAVE ENOUGH LOCAL STORAGE TO CONTAIN ALL THE NECESSARY PROGRAMS. TO THIS END, WE DECIDED TO SHOW YOU HOW TO MAKE THE UPGRADE.

BY RICHARD STEINCROSS, Senior Respondent—Hardware

hether you're planning on using your Apple Macintosh as a workstation attached to a larger system, or as a standalone unit, you need sufficient storage to take advantage of all the software tools available. And a fast Winchester disk drive is just the ticket.

You can, of course, purchase the Macintosh with a built-in drive, or buy the necessary add-on units from a number of vendors (Table 1).

You can also take advantage of any number of discount drives available; and, if you're an OEM or a value-added reseller, upgrade the Macintosh with your own add-in Winchester. This article is the result of such an exercise that we undertook at the HC/WG Labs.

There are two integration tasks that you have to face when you elect to add your own drive:

- mechanical and electrical attachments, and
  - software drivers.

The latter element can be the toughest to resolve and is the most confusing.

#### **Planning the Integration**

Like any hardware or software task, preplanning will save you a great deal of time. For this project you will need the following items:

- 1. A soft surface to lay the Macintosh on 2. A 3.5-in. Winchester disk drive Small Computer Systems Interface (SCSI)
- 3. A resistor terminator for the SCSI port (see text)
- 4. A Torx-style T-15 screwdriver
- 5. Mounting hardware




Figure 1—The configuration shown is a Macintosh SE with an Apple hard disk (a). What you need to identify are the drive power connector (b) and cable harness for logic board power (c). Note that the logic board is normally located at point (d).

- 6. An 8-in. SCSI data cable
- 7. DC power cable for drive
- 8. Driver software

What you are going to do is take advantage of the space inside the Macintosh chassis (Figure 1) to add a drive. Although it would appear that you can just "plop" the drive into the existing space, you do have to worry about proper mounting hardware.

Before we began mounting the drive, we determined what the necessary mounting bracket should be. Although there are commercial brackets, you may find (as we did) that they aren't available in small quantities, and you may want to create your own. Our choice was the latter, and we designed the necessary mounting plates for our drive (Figure 2).

The drive we used is a Conner Peripheral Inc. CP-340, and it should be mounted 0.2 in.

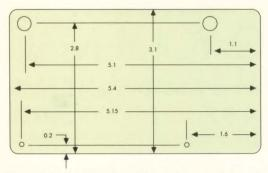


Figure 2—This template is a replica, albeit smaller, of the mounting brackets we devised at HC/WG Labs. We found that MacDraw and a laser printer were sufficient tools for creating the desired mechanical.

above the lower floppy drive. To copy our bracket, you will need two pieces of 0.030-weight aluminum, measuring at least  $3.5~\mathrm{x}$  5.5 in. Notice in the drawing that we rounded

the edges. We recommend this to avoid sharp corners and to achieve an easier fit.

Once you have machined two mounting brackets, set them aside for later use.

#### **Beginning the Integration**

To begin the integration process, you'll need a Torx-style T-15 screwdriver that is at least 6 in. long.

Remove the two silver screws located beneath the handle. Remove the two black screws located in the lower rear of the Macintosh (near the mouse and speaker connectors).

You are now ready to open the Macintosh case. This isn't easy. You will need a non-marring, preferably soft plastic, lever to pry the front and rear halves apart. A burnishing tool used by graphic artists works quite well. Don't use a screwdriver as it will damage the case.

Company	Product	Formatted Capacity	Media	Price
AlphaMicro Video Tech Div. P.O. Box 25059 Santa Ana, CA 92799 800-992-9779 or 800-821-0612 in CA Circle No. 152	Videotrax	80-240 Mbytes	Beta/VHS	\$399 or \$1,100 w/VCR
AppleCrate 6850 Vineland Ave. N. Hollywood, CA 91605 800-543-5808 or 800-323-9994 in CA <b>Circle No. 153</b>	AppleCrate	20-80 Mbytes	Fixed	\$560- \$1,249
CMS 1372 Valencia Ave. Tustin, CA 92680 714-259-9555 Circle No. 154	MacStack SD Series ProSeries Expandable Series	20–140 Mbytes 20–300 Mbytes 150 Mbytes to 1.2 Gbytes	External fixed Internal fixed Fixed w/opt. 60- Mbyte streaming	\$795- \$1,895 \$695- \$4,095 \$4,695- \$18,280
Cutting Edge Products P.O. Box 1259 97 S. Red Willow Rd. Evanston, WY 82930 800-443-5199 Circle No. 156	XL+ Series	30-70 Mbytes	tape Fixed	\$729- \$1,199
Jasmine Technologies Inc. 555 De Haro St. San Francisco, CA 94107 415-621-4339 Circle No. 157	MegaDrive InnerDrive Series DirectDrive BackPack	10 Mbyte/ floppy 40–160 Mbytes 20–300 Mbytes 40 Mbytes	5.25-in. megafloppy Fixed Fixed	\$999 \$999- \$1,499 \$649- \$3,995 \$1,299
Mass Micro Systems 550 Del Ray Ave. Sunnyvale, CA 94086-3528 800-522-7979 or 408-522-1200	DataPak Series  Mass 20e–100e	45 Mbytes 23–102 Mbytes	Removable fixed disk Fixed	\$1,775 \$649- \$1,649

Company	Product	Formatted Capacity	Media	Price
Microtech International Inc. 29 Business Park Dr. Branford, CT 06405 800-626-4276 Circle No. 160	Nova	20-120 Mbytes	Fixed	\$789- \$2,449
Mirror Technologies Inc. 2644 Potton Roseville, MN 55113 612-633-4450 Circle No. 161	ProStation 1024	300-900 Mbytes	Fixed w/40- Mbyte tape backup	\$5,495- \$21,395
NuData 4201 Burton Dr. Santa Clara, CA 95054 408-727-1049 Circle No. 164	Giga Cell	290-580 Mbytes	Fixed + tape backup	\$6,295- \$12,395
Personal Computer Peripherals Corp. 4710 Eisenhower Blvd.	MacBottom HD21	21 Mbytes	External 3.5- in. fixed	\$1,195
Bldg. A Tampa, FL 33634 800-622-2888 or	MacBottom HD32	32 Mbytes	External 3.5- in. fixed	\$1,395
813-884-3092 in FL Circle No. 164	MacBottom HD45	45 Mbytes	External 3.5- in. fixed	\$1,795
	MacBottom HD70	70 Mbytes	External 3.5- in. fixed	\$2,195
	PCPC IHD144	144 Mbytes	Internal 5.25-in. fixed	\$2,895
	PCPC Tape	2 Gbyte/tape	8mm tape	\$4,495
Racet Computes Ltd. 31550 E. Birch St. Brea, CA 92621 714-579-1725 Circle No. 165	PCMS High Performance Series	150 Mbytes to 1.2 Gbytes	Fixed w/streaming tape backup (150-Mbyte, .25-in.)	\$4,670- \$18,420
Tallgrass Technologies 11100 W. 82nd Overland Park, KS 66214 800-228-3475 Circle No. 167	TG-4040	40 Mbyte/ tape cartridge	Tape cartridge (w/opt. fixed disk)	\$1,195 (or \$2,595 w/opt. fixed disk)

We recommend that you begin prying the case loose above the CRT on the parting line. Put the burnishing tool in the groove between the front and rear case halves and gently twist—you only have to create about a ½-in. gap. Turn the Macintosh upside down and repeat the process.

Place a soft, folded towel or large piece of foam on your workbench and lay the Macintosh face down. Continue to pry around the periphery of the parting line. Make sure the Programmer's Switch has been removed from the left side; it is impossible to get the case apart without damaging the switch.

Once the case is loose, lift it gently off the Macintosh body, being careful not to damage the Radio Frequency Interface (RFI) shield. This part may come off with the case back, or stay on the frame around the main logic board. If it is still attached, note its orientation and gently lift the shield off and set it and the case aside.

At this time, it would be wise to discharge the high voltage on the CRT (or be extremely careful!). You may do this by connecting a clip lead to one of the CRT mounting screws and connecting the other end to a screwdriver, which you slide gently under the plastic high-voltage electrode cover on the side of the CRT. You will hear a loud crack when the CRT discharges.

Now you will need to remove the two




Figure 3—With the SE resting face down on a soft surface, remove the logic board. This reveals the bottom base-plate of the chassis and the four Philips-head screws (a). These must be removed in order to remove the disk drive assembly.

flexible disk drives and attach the hard drive's mounting brackets. To do so, unplug both gray cables that connect to the main logic board by pulling them gently away from the board. These are the extent—power and data—of the electrical connections between the drives and the computer's electronics.

Next, remove the cable connecting the power supply to the main logic board. Reach down into the floor of the Macintosh case, squeeze gently on the release latch of the multi-pin connector, and extract the power cable.

Once you have disconnected the necessary cables, take the logic board by its connectors and slide the board rearward (upward if the computer is lying on its face) about .5 in. It is now possible to disengage the board from its card guides by pulling it gently away from the frame (Figure 3). Move the board away from the computer until you can see the speaker connector. Observe the connector orientation and disengage it. Set the board aside.



Figure 4—This shows the new disk assembly as you put it together. Note the hard disk in the foreground and the flexible Sony drive in the background. In this picture we have already mounted the left bracket to both drives and are preparing to attach the right bracket.

#### **Setting Up the Drives**

With the logic board out of the way, you can remove the flexible disk drives. To do so, you will need a medium Phillips-head screwdriver. The four screws holding the drives are located below the chassis. Take care while removing these screws that the drives don't fall out or damage the CRT.

You remove the drive assembly by gently tilting it forward and lifting away from the chassis. Disassemble the drives by removing the two screws from the rear of the assembly and the bracket holding the drives together. Set one drive aside.

At this point, retrieve the mounting brackets you made earlier. If your Macintosh has Sony flexible drives (some use YE Data), it will be necessary for you to remove the small metric screws holding the drive in its metal housing—take great care since these drives are fragile. Keep the screws to use in attaching your bracket. Actually, these screws are too short if you use the existing washers, so plan on attaching the bracket without extra hardware (Figure 4).

With the mounting brackets in place on the flexible disk drive, you can mount the Winchester disk drive. It is important with all hard drives to allow their built-in suspension system to shock-mount the Head Disk Assembly (HDA). On the Conner drive we

used, four large rubber bushings—similar to grommets—float the HDA about ½6 in. above the drive frame. You need to mount the drive so nothing comes in contact with, or prevents movement of, the HDA. To do so, we have made spacers (they aren't really very good shock mounts) out of grommets and aluminum or brass tubing. The spacers ensure that no part of the mounting bracket will come in contact with the HDA.

To mount the Winchester in the brackets, turn it upside down and lower it between the brackets until the mounting holes line up. Use #6 Phillips-head screws of %-in. length. You want to mount the drive in this configuration to avoid having a twist in the data cable. In addition, this approach permits ready access to the device address jumpers on the drive Personal Computer (PC) board.

Since the Conner drive is a SCSI device, you need to establish a device address—we chose to call it device 4.

Now you can physically mount the drive assembly into the SE. The remounting is just the reverse of disassembly discussed earlier; slip it into place and reinsert the four screws through the base plate. Remount the Mac's main logic board and remember to connect the speaker cable. Reconnect the floppy drive cable to the main logic board. Install the SCSI data cable between the drive and the logic board. Brace the PC board from behind when plugging in connectors to lessen stress on the board. Connect a DC power cable to the hard drive and into one of the conveniently provided sockets on the Mac's power supply (video) board. Reconnect the Mac's main power cable to the logic board, bracing as before. Put the silver RFI shield in place, covering the logic board, and replace the case—it's a lot easier than taking it off. Replace the four Torx screws the silver ones go under the handle.

Since the Conner drive does not have terminators for the SCSI bus, we decided to plug our terminator into the DB25 connector on the rear of the computer. This connector is generally meant for connection of an

Additional information about the products mentioned in this article can be obtained by contacting the companies directly or circling the appropriate reader service number.

Adaptec Inc. 580 Cottonwood Dr. Milpitas, CA 95035 408-946-8600 Circle No. 148 Conner Peripheral Inc. 2221 Old Oakland Rd. San Jose, CA 95131 408-433-3340 Circle No. 149 Diversified I/O Inc. 1008 Stewart Dr. Sunnyvale, CA 94086 408-730-2171 Circle No. 150 Microscience International Corp. 777 Palomar Ave. Sunnyvale, CA 94086 408-730-5965 Circle No. 151 external hard drive, but since it parallels the internal 50-pin connector, a terminator here will do the job. We fashioned our terminator from two resistor packs—they were soldered to the back of a DB25 connector. A DB25 shell was used to cover the wiring, and the assembly was potted with hot, melted glue.

#### **The Software Connection**

Now that you have the hardware portion of the integration under control, all that is left is to mate the Apple operating system and the drive.

What we chose to do was employ a software driver from Diversified I/O Inc. This driver is designed to match the Macintosh with 40 different Winchester disk drives. Besides supporting a variety of disk drives, the software, priced at \$75, also works with an equally impressive number of controllers—including advanced Run-Length-Limited (RLL) versions.

Once it was mounted in the SE, the Conner drive was linked to the Macintosh operating system by following the simple instructions in Diversified's software. Since the Conner SCSI controller is built to operate only with the drive on which it is mounted, it does not have as many options as other controllers.

We set the drive jumpers to SCSI address four. Any but seven would be acceptable—it is reserved for the Mac. Usually a Mac hard disk is set to SCSI address one, but we were setting up tests where multiple drives would be attached at the same time.

When the Diversified software is started, it recognizes the Conner controller by its unique signature and identifies the SCSI address that it's using. The user need only select the FORMAT DRIVE option to initialize the disk drive and make it bootable. On the Conner, this takes just a few seconds. After exiting the program and ejecting the floppy diskette, the computer can be booted directly from the hard disk.

The list of drives and controllers supported is quite lengthy—especially when you consider all the combinations. The program we used has been expanded since our initial work with it. We didn't allow enough time to properly review the improved version prior to deadline.

Those wanting to build tape backup systems should contact Diversified, too, as a similar software package for SCSI tape drives is being offered. SA





### **DATA SHUTTLE 2000**°

The best shock-isolated, low cost design for commercial, lab and industrial applications.

### DATA SHUTTLE 3000"

Ruggedized for harsh environments not requiring the added cost of Mil-spec.

### DATA SHUTTLE 4000"

The most ruggedized, militarized, Tempest-certifiable removabledrive subsystem today.

See us at DEXPO/Spring—Booth #1100

# The new freedom of shock isolation & data portability.

With up to 760 MB per canister, MDB's Data Shuttle family provides mobility, infinite storage capacity, and Winchester reliability.

Designed to get you in and out of a wide range of environments from shock isolated commercial use, to the harshest requirements of Mil-spec, the removable canisters provide the ultimate in security and archiving as well as ease of software updating. You also gain maximum system uptime during disk replacement. Plus, all three models are equipped with a quick-release power down feature; no cables to disconnect.

As for flexibility, you can configure any 5¼" storage drive in canisters or specify one with a permanently mounted removable media back-up drive.

They come with a one-year warranty including shock related failure and are available with or without controllers or drives.

The DATA SHUTTLE family is for use with all computer systems. ESDI, ST506, RD5X and SCSI interfaces are jumper selectable. See what we're driving at. Call today for complete details.

— We put the State of the Art to work — Corporate Headquarters

IIIO W. Taft, Box 5508, Orange, CA 92613-5508 TEL: (800) 556-0222 In CA (800) 637-2028 FAX: (714) 637-4060 TWX: (910) 593-1339

FOR UNITED KINGDOM: MDB Systems, U.K., Ltd. Intec 2, Wade Road

Basingstoke, Hants. RG24 0NE TEL: 0256 464767 FAX: 0256 59748 TELEX: 858389 MDBSYS G


FOR WESTERN EUROPE: MDB Systems, IRL., Ltd. Portumna Co., Galway, Republic of Ireland TEL: (353) 509 41163/41413 FAX: (353) 509 41447 TELEX: 50918 MDB EI

Data Sbuttle 2000 3000 and 4000 are trademarks of MDR



## DATA SHUTTLE 2000™

Shock Isolated, Removable Mass Storage
Disk Chassis/Subsystem



#### Data Shuttle 2000

#### Features:

- One or two 5¼" disk drives shock mounted in individual removable canisters
- Disk drives have shock mount protection when removed from chassis
- Low Insertion Force Connectors; No cables to disconnect!
- Automatic individual turn-off of DC power to disk and head parking when removing canister
- Available with or without disk controllers
- Can be attached to almost any computer system
- Disk drives can have ESDI, ST506, RD5X, or SCSI interface
- Interconnection cable connects to a single rear mounted 50-pin sub-miniature "D" connector for one or both drives
- Disks with capacities up to 760 Mbytes unformatted can be installed in canister (over 1.5 Gigabytes total)
- Canister resident Write Protect switch

#### **Data Shuttle Variations:**

#### MDB-DS2000-ES21

A version of the Data Shuttle 2000 chassis that has a self contained SCSI to ESDI converter module to allow direct connection to computers/workstations that have embedded SCSI controllers, such as Sun Microsystems.

#### MDB-DS2000-SP-CHASSIS

A version of the Data Shuttle 2000 chassis that will allow each of the canisters to be controlled by two different computers.

#### **Specifications:**

#### **Electrical**

Input Power 115VAC or

115VAC or 230VAC, 47 to 400 Hz

Both at 230 Watts

Mechanical

Depth 20.70" overall, 19.25" into rack

Width 17.00", 19.00" overall

Height 5.25"

Weight 35 Lbs With 2 canisters installed

Options Slides (MDB-DS2-SMO)
Mounting Rails (MLSI-RMO)

**Disk Chassis or Subsystem?** 

The Data Shuttle 2000 can be provided as a Disk Chassis or as a Disk Subsystem. The disk chassis includes one or two disk drives but does not include a disk controller or cables. It is computer manufacturer independent and can be connected to a variety of computers that have the appropriate disk controller.

The Data Shuttle can also be purchased without drives. For this configuration, basic chassis and empty canister kits are supplied.

#### **Disk Canister:**

Each canister contains interface specific (ST506, ESDI, SCSI) internal cabling between the disk I/O signal and power leads and the low insertion force connector. A Write Protect switch and indicator is located on the front of each canister.

The left canister is typically Drive 0 and the right canister is Drive 1. Two DIP switches in the chassis, one for each canister, can be used to change drive addresses. This is particularly useful when the Data Shuttle is used with controllers that support more than two drives.



Canister for Data Shuttle 2000

# PHIL DEVIN'S ROTATIONS

The 3.5-in. hard disk market brought out the best in conservative market forecasting. The computer industry appeared at a loss as to how to package these little drives, and production economies were slow to meet the costs associated with 5.25-in. products. Even the history of this poor, little waif has proven to be controversial, and may require court judgment to resolve its origins.

#### **Who Invented What?**

The first mention of a 3.5-in.-diameter disk drive was in a Sony Corp. paper presented at Dataquest's Computer Storage conference in October 1981. This paper, "The Emerging 3.5-in. Floppy Market," by Sony's Mr. Kikuchi, was the first announcement of Sony's 3.5-in. floppy disk drive and media design—now the industry standard. Sony's forecasts included 3.5-in. rigid drives with shipments beginning in 1983. Capacities revealed ranged from 3 to 100 Mbytes. Market researchers have strived to be as accurate as this man proved to be!

Actually, Rodime Inc. announced and shipped first production volumes of such a product in 1983. Control Data Corp. (CDC) announced its 3.5-in. Cricket drive in 1983, but its chirps were never heard by the public. It took Quantum Corp.'s (Santa Rosa, CA) subsidiary, Plus Development, to make a market for these small drives.

Plus introduced the 10-Mbyte Hardcard in 1985 and was promptly upstaged by Mountain Computer Inc., which, overnight, produced a 20-Mbyte card. These Drive-On-A-Card (DOAC) devices were offered with twice the capacity and at lower retail prices than Plus. It took two years to recover, but Plus now owns with the DOAC market.

Primary sales of the 3.5-in. drives in 1986 were into the DOAC market, but then the Apple Macintosh paved the way for system use of these small drives. Compaq stuffed a Rodime drive into a 5.25-in. ruggedized frame, and laptop computers offered a promising application. But it took IBM's April 1987 announcement of PS/2 Models 30 and 50 with 20-Mbyte drives to bring them into the real world of rotating storage.

#### **Forecast Revelations**

In June 1987, Dataquest estimated that demand for 3.5-in. drives would accelerate slowly. IBM's desktop PS/2 configurations were the first indication that the OEM world would turn toward the 3.5-in. rigid dimensions. Currently, little indication still exists of dealers stocking desktop computers with 3.5-in. rigid drives—high-end laptops and PS/2s (and clones) are the only ones.

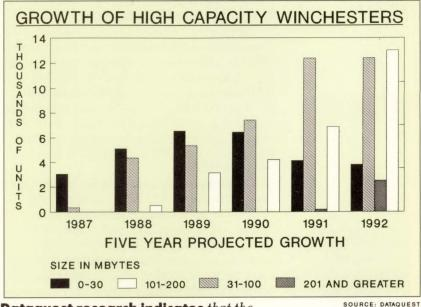
Miniscribe's leadership is still unchallenged. IBM's factory at Fujisawa, Japan, may be the first to approach Miniscribe's output. JVC's low-power drive found its way into early laptops, and the Western Digital/Tandon drives often found their way onto retail shelves as DOAC devices. Along with Plus, these companies were the only ones to sell high quantities of 3.5-in. drives in 1987.

Dataquest's latest forecast for 3.5-in. drives by capacity are sales estimates that include resale and captive production.

The average capacity of the overall 3.5-in. family in 1988 will be 35 Mbytes due to the rapid movement away from the 20-Mbyte



THE MOUSE IS ABOUT TO ROAR



Dataquest research indicates that the low-capacity, 20–25-Mbyte drives will dominate worldwide sales through 1989 due to their popularity in laptop computers and low-cost desktop PS/2 imitators.

"IBM'S FAST **MOVES TOWARD SMALLER** FORM-**FACTOR PRODUCTS** HAVE MADE THE 3.5-IN. HARD DISK **BUSINESS** THE FASTEST-RISING STAR IN THE HISTORY OF STORAGE FIRMA-MENT."

standard and the availability of 40-Mbyte drives from multiple sources. The use of runlength-limited data encoding and variablezone, bit-density recording techniques that increase recording capacities by 50% has become standard.

Dataguest research indicates that the low-capacity, 20-25-Mbyte, drives will dominate worldwide sales through 1989 due to their popularity in laptop computers and the low-cost desktop PS/2 imitators. The 31-100-Mbyte-capacity category has been pioneered by Conner Peripherals and copied by most of the new entrants. Quantum is the only announced producer with better performance specs and a chance at taking a substantial market share.

The more-than-100-Mbyte category is only beginning to take off. The original estimates of 300,000 unit sales in 1988 may have been optimistic, and management at Conner Peripherals agrees. If CDC and Maxtor Corp. start volume shipments to their established OEM customer base in 1988, there might be a windfall change in forecasts. Frankly, I don't look for the 100+-Mbyte market to materialize until 1989, delaying the 200-Mbyte drives until 1991.

#### Where Do We Put Our Money?

Let's take a brief look at the suppliers of 3.5-in. drives and their potential to become leaders in this newest of growth markets. Today, there are 34 producers.

Miniscribe has been the volume leader since 1986 and is destined to keep its leadership because of high production capacity and experience in the 3.5-in. field. Solid OEM relationships—such as Apple Computer for its Macintosh SE drives—provide Miniscribe with consistent profitability and growth. It's estimated that Miniscribe sold one million 3.5-in. drives in 1987 and will likely do 1.5 million this year.

IBM may become the largest producer of 3.5-in. drives in 1988. The Fujisawa factory turned out an estimated 750K 20-Mbyte drives last year and will probably double that in 1988. Seagate, the sleeper in this market, has recently announced an IBM contract for 3.5-in. drives, which probably indicates that IBM will not have higher-capacity products for another year. An intelligent interface 50-Mbyte drive with a sub-30-msec access time would fit IBM's plans perfectly.

Conner Peripherals is slowly breaking out of its role as Compag's drive house.

Production shipments of the 100-Mbyte drive and the new, low-power, 20-Mbyte product will supplement the strong 40-Mbyte offering. Dataquest looks for Conner to approach the 1.5 million production market in 1988.

The most promising new contender is an old favorite, too long out of the position of leadership: Quantum. Capitalizing on the Plus relationship with Matsushita Kotobuki, Quantum will build 40- and 80-Mbyte drives in the same Japanese factory. Intelligent, zone bit-density caching decreases access times to 13 msec. A 50,000-hour mean-time between failure will catch the attention of OEM buyers. Quantum is definitely back!

CDC's announcements at Comdex 1987 may have been premature. It's unlikely that we will see high-capacity 3.5-in. drives from CDC in 1988. Maxtor Corp.'s 170-Mbyte project was scrapped in favor of a higher-capacity drive and a more cohesive marketing plan. Maxtor will ship some high-capacity 3.5-inchers in 1988.

Kalok is the new kid on the block this year. A family of very inexpensive drives has been designed by the folks that gave us the Seagate ST-225 and the Lapine Spartan drives. Oriental Precision is building the drives in Korea with a goal of selling its 20-Mbyte products in the range of \$150 for very high quantities in the United States.

#### **Bigger Than Hula Hoops?**

IBM's fast moves toward smaller formfactor products have made the 3.5-in. hard disk business the fastest-rising star in the history of the storage firmament. Faced with an industry over-capacity situation in late 1988, actual sales will climb to 9.8 million drives, an increase of about 190% over 1987 sales.

With PS/2 compatibles being announced hourly, there is no doubt that these forecasts will hold up. To make profits and retain the necessary quality for OEM relationships, any vendor must provide:

- capacities of 40 Mbytes and greater,
- access times of less than 30 msec.
- less than 9 watts of power

consumption.

- ship-to-stock reliability programs, and
- competitive prices.

Since we don't live in a perfect world, I fear some disappointments are in store, but there is little doubt that this market is a SA rocket on its way up.

Reader Interest Level

High Circle No. 257 Medium Circle No. 259

Circle No. 261

# AMAZING PDP-11 MIRACLE REVERSES THE AGING PROCESS.

Now your PDP-11/04, 24, and 34 can perform like kids again.

You can increase system performance by up to 300%, thanks to the miracle of the QED 11/90 CPU upgrade. It will improve your memory, too. The QED 11/90 can address 4 Mbytes of memory and comes standard with a 16K cache, so its J-11 processor can run flat out. That'll mean a real performance boost if your PDP is configured as a multi-user system.

Your software is safe, too. Our CPU upgrade is 100% compatible with your existing

applications and peripherals. It even supports floating

point operations.

Surprisingly, the QED 11/90 can be installed in any PDP-11 in just a couple of minutes, because it fits all existing CPU's with no backplane changes.


All of this comes with a one year warranty and nation-wide on-site service (overnight replacement available). Best of all, it's thousands less than the competition.

And you thought your PDP-11's were getting senile.



225 RIVERVIEW AVENUE WALTHAM, MA 02254-9025 TELEPHONE: 800-237-1185 IN MA 617-647-3800

# Q/SCSI TM Tape Host Adapter



#### Fastest Microprocessor Offered Today

Cascade's Q/SCSI is a super-intelligent tape host adapter. This dual-wide board is MU driver compatible across the entire DEC Q-bus® line.

By using the fastest microprocessor offered today, the Q/SCSI Adapter manages high-speed operations such as data transfer without the overhead that other host adapter designs require.

In fact, Q/SCSI can transfer data at over 2 MEGABYTES/SECOND!

Its MULTI-BLOCK CACHE

BUFFER uses a unique algorithm which automatically matches the data transfer rate of the peripheral device and the host computer.

# Maximum Product Flexibility

The Q/SCSI Tape responds transparently to DEC's TMSCP® commands and assures complete DEC system compatibility, even responding to DEC diagnostics. Q/SCSI bootstraps from standard DEC commands and performs a comprehensive self test on power up.

Q/SCSI is designed as a "universal" Q-bus Host Adapter. The

same printed circuit board will connect any sequentially organized SCSI peripheral to the host bus as a TK50® or TU81E®.

Q/SCSI provides OEMs and Distributors alike, Single Stock-keeping Unit (SKU) flexibility.

#### Q/SCSI Shipping Now!

EXABYTE's, Fujitsu's & Patriot 3480's can look like TK50's to Q-bus.

OEM volume discounts up to 60% being offered!

For more information, contact:

Technology Corporation<sup>T</sup>

# CASCADE CIRCLE 438 ON READER CARD

New Directions in Computer Engineering . . . 19400 West Ten Mile Road, Suite 217, Southfield, MI 48075 (313) 353-3200



## Creating complex reports with the tools at hand

oolbox departs from Digital: Command Language (DCL) this month to bring you a handy tool for creating complex reports. Related subjects that need elaboration include the allocation of virtual memory via the system services LIB\$GET\_VM and LIB\$FREE\_VM, the use of the MES-SAGE facility, and the MACRO assembler.

The module, dubbed PAGER, provides a mechanism for programmers to create a virtual report page, place data on that page, and then retrieve the page's contents for output.

ten on a line-by-line basis. Each re-: port line is assembled and then output to a print device or a file. This works well in most cases. However, a report sometimes requires more complicated manipulation of the input data; that is, rather than having similar lines written in succession, it might require information from several different databases.

For example, an invoice form would, typically, have spaces reserved for ship-to address, bill-to address, invoice number, terms, etc. To illustrate the problem, let's look at : the ship-to and bill-to addresses. Report programs tend to be writ-: They are usually two separate boxes: file.

on the form in a parallel position. When printing the form, the company name for the ship-to and bill-to address must be printed on the same line, the address lines follow.

PAGER allows the programmer to define a page as an array of lines and columns. This page then becomes a canvas where data may be placed—in the same way that direct cursor addressing allows data to be positioned anywhere on the screen. After the page is assembled (that is, data has been written to complete the entire report page), PAGER will return report lines to be output to a printer or

#### The Ins and Outs of PAGER

PAGER is written in VAX MACRO and has several entry points. Each is discussed in the order normally invoked. Some special-purpose entry points are discussed for more advanced applications.

#### ODS\$PAGER\_INIT

ODS\$PAGER\_INIT is called to initialize the PAGER environment. This is usually called once during the use of the PAGER. It has two arguments, returns a completion status, and is called as follows:

#### ret\_status = ODS\$PAGER\_INIT( rpt\_lines, rpt\_columns )

rpt\_lines: a longword passed by reference; indicates the number of lines on the virtual report page.

rpt\_columns: a longword passed by reference; indicates the number of columns on the virtual report page.

ret\_status: a longword returned indicating completion status. Typical values returned might be:

SS\$\_NORMAL: Successful completion.

PAG\$\_INVARG: Invalid number of arguments.

PAG\$\_RANGE: Line or column out of range. Both line and column are limited to a maximum of 255.

PAG\$\_ACTIVE: PAGER environment is already active. This indicates that ODS\$PAGER\_INIT has been called previously without ODS\$PAGER\_END being called.

#### ODS\$PAGER\_PUT

ODS\$PAGER\_PUT is called to place data on the virtual report page at a specified line and column. This would be called many times to write the lines of the report. This entry point has three arguments and returns a : contains the report line.

completion status, and is called as follows:

#### ret\_status = ODS\$PAGER\_PUT( line, column, field )

line: a longword passed by reference; indicates the line on the virtual report page.

column: a longword passed by reference; indicates the column on the virtual report page.

field: a string passed by descriptor; contains the data to place on the report.

ret\_status: a longword returned indicating completion status. Typical values returned:

SS\$\_NORMAL: Successful completion.

PAG\$\_INVARG: Invalid number of arguments.

PAG\$\_NOTINIT: ODS\$PAGER\_INIT has not been called to initialize the virtual report page.

PAG\$\_RANGE: Line or column out of range. Both line and column are limited to a maximum of 255.

#### ODS\$PAGER\_LINE

ODS\$PAGER\_LINE is called to return a line of the report page. It's used in a loop, with the call returning the specified line number until all lines of the report are retrieved. Trailing spaces are trimmed from the returned line if the variable passed to receive the data is a dynamic string. This entry has two arguments, returns a completion status, and is called as follows:

#### ret\_status = ODS\$PAGER\_LINE( rpt\_line, line )

rpt\_line: a string passed by descriptor and upon return

line: a longword passed by reference; indicates the line on the virtual report page to return.

ret\_status: a longword returned indicating completion status. Typical values returned include:

SS\$\_NORMAL: Successful completion.

STR\$\_TRU: String truncation warning. The fixed-length destination string could not contain all of the characters copied from the report line.

PAG\$\_INVARG: Invalid number of arguments.

**PAG\$\_NOTINIT:** ODS\$PAGER\_INIT hasn't been called to initialize the virtual report page.

PAG\$\_RANGE: Line specified is greater than 255.

#### ODS\$PAGER\_END

ODS\$PAGER\_END ends use of PAGER and releases any resources allocated. This call would be made once, usually at the end of execution. It has no arguments, returns a completion status, and is called as follows:

#### ret\_status = ODS\$PAGER\_END

**ret\_status:** a longword returned indicating completion status. Typical values returned are:

SS\$\_NORMAL: Successful completion.

**STR\$\_TRU:** String truncation warning. The fixed-length destination string couldn't contain all of the characters copied from the report line.

PAG\$\_INVARG: Invalid number of arguments.

A program making use of PAGER would have the basic structure shown in Listing 1.

#### **More for Your Money**

Some additional features of PAGER are necessary for obvious reasons. It's uncommon for a report to be only one page, as the previous example shows. After the lines on a page are returned, the virtual report page is still intact. Thus, it must be cleared to start a new page. One could use ODS\$PAGER\_PUT using a rpt\_field filled with spaces the width of the report columns, looping for each line on the report—not very convenient. Neither is having to retrieve all 66 lines when only the first 60 lines contain data. There are two routines to address these issues.

#### ODS\$PAGER\_CLEAR

ODS\$PAGER\_CLEAR is called to re-initialize (blank) the virtual report page. It includes two arguments, returns a completion status, and is called as follows:

#### ret\_status = ODS\$PAGER\_CLEAR( begin\_line, end\_line )

**begin\_line:** a longword passed by reference indicating the starting line of the virtual report page to blank.

**end\_line:** a longword passed by reference; indicates the ending line of the virtual report page to blank.

ret\_status: a longword returned indicating completion status. Typical values returned are:

SS\$\_NORMAL: Successful completion.

PAG\$\_INVARG: Invalid number of arguments.

**PAG\$\_NOTINIT:** ODS\$PAGER\_INIT hasn't been called to initialize the virtual report page.

```
ret_status := ODS$PAGER_INIT( 66, 132 )

! declare a page of 66 lines by 132 columns
!
if ret status .ne. SS$ NORMAL then
    call LIB$STOP( ret_status by value )
else
    begin

ret_status := ODS$PAGER_PUT( 10, 10, "report data" )
if ret status .ne. SS$ NORMAL then
    call LIB$STOP( ret_status by value )

ret_status := ODS$PAGER_PUT( 11, 11, "report data" )
if ret status .ne. SS$ NORMAL then
    call LIB$STOP( ret_status by value )

ret_status := ODS$PAGER_PUT( 12, 12, "report data" )
if ret status .ne. SS$ NORMAL then
    call LIB$STOP( ret_status by value )

loop for line = 1 to 66

ret_status := ODS$PAGER_LINE( rpt_line, line )
if ret status .ne. SS$ NORMAL then
    call LIB$STOP( ret_status by value )
```

print to report\_device( rpt\_line )
end if

LISTING 2

end\_program

end

end\_if

end loop

ret\_status := ODS\$PAGER\_END

```
ret_status := ODS$PAGER_INIT( 66, 132 )
   declare a page of 66 lines by 132 columns
      ret status .ne. SS$_NORMAL then call LIB$STOP( ret_status by value
else
      loop for all_pages
            begin
                 ret_status := ODS$PAGER PUT( 10, 10, "report data" )
if ret status .ne. SS$ NORMAL then
   call LIB$STOP( ret_status by value )
                 ret_status := ODS$PAGER PUT( 25, 25, "report data" )
if ret status .ne. SS$_NORMAL then
    call LIB$STOP( ret_status by value )
                 ret_status := ODS$PAGER PUT( 40, 40, "report data" )
if ret status .ne. SS$_NORMAL then
   call LIB$STOP( ret_status by value )
                 ret_status = ODS$HIGH_LINE( high_line )
if ret status .ne. SS$ NORMAL then
call LIB$STOP( ret_status by value )
                 loop for line = 1 to high line
                       ret_status := ODS$PAGER LINE( rpt_line, line )
if ret status .ne. SS$_NORMAL then
   call LIB$STOP( ret_status by value )
                      print to report_device( rpt_line )
end_if
                 end loop
                 ret_status := ODS$PAGER_CLEAR( 1, high_line )
if ret status .ne. SS$ NORMAL then
   call LIB$STOP( ret_status by value )
           end
     end loop
end if
ret status := ODS$PAGER END
end program
```

PAG\$\_RANGE: Starting or ending line specified is greater than 255.

#### ODS\$PAGER HIGH LINE

ODS\$PAGER\_HIGH\_LINE is called to return the highest line number on the virtual report page that holds data. This entry point includes two arguments, returns a completion status, and is called as follows:

#### ret\_status = ODS\$PAGER\_HIGH\_LINE( high\_line )

high\_line: a longword passed by reference; on return, contains the highest line number that holds data.

ret\_status: a longword returned indicating completion status. Typical values returned are:

SS\$\_NORMAL: Successful completion.

PAG\$\_INVARG: Invalid number of arguments.

**PAG\$\_NOTINIT:** ODS\$PAGER\_INIT hasn't been called to initialize the virtual report page.

The basic structure has now been changed to incorporate two new calls—ODS\$PAGER\_CLEAR and ODS\$PAGER\_HIGH\_LINE (Listing 2).

#### **Installation and Linking**

Now that we know how to use PAGER, let's review its construction and integration. PAGER is made up of two source files: PAGER.MAR, the MACRO source; and

PAGERR.MSG, the PAGER error codes and associated messages. To assemble PAGER.MAR:

#### \$ MACRO PAGER

To create an object module for PAGERR.MSG:

#### \$ MESSAGE PAGERR

To include PAGER in with your code:

#### \$ LINK your\_module\_here + PAGER + PAGERR

PAGER may also be a shareable image. A shareable image is a previously linked image not intended to be executed by itself. To execute, it must be included as input in a linking operation that produces an executable image. This allows many programs to use PAGER without the PAGER code and messages being included in each program. To link PAGER as a shareable image:

\$ LINK PAGER + PAGERR/SHARE \$ RENAME PAGER.EXE SYS\$LIBRARY:

PAGER.EXE is moved to SYS\$LIBRARY where the linker expects to find shareable images. To link



# Comptrol at Your Fingertips

Imagine the touch of a key providing a manager with control of his business. We at Compu-Share call such control "comptrol" and offer it to you in our "Business Comptrol Series" of VAX accounting software. Now you can design your own financial statements showing virtually any comparison you might want; project your cash requirements for the next 90 days; analyze which vendor has the best delivery and terms record; or compare each of your division's profits over the last three quarters. The Business Comptrol Series does all this and much more. After all, the Series has been built on the principle that a computer system should afford you

control of your company-rather than the computer controlling you. Our software is fully interactive, checking for mistakes, providing information, and updating files instantaneously. Our customer service department is just as responsive, giving you the help you need, when you need it. Thorough training services equip your personnel to easily handle the system. Isn't it time you took "Comptrol"? Join the hundreds of other companies who have upgraded to the Compu-Share Business Comptrol Series, which includes GL, AP, PO, PR, AR, OE, IC, and FA. Call today to speak with one of our consultants. Comptrol is right at your fingertips!

Visit us at DEXPO/Spring—Booth #1134



(806) 794-1400 5214 68th Street Lubbock, Texas 79424

#### PAGER.EXE in with your program:

#### \$ LINK your\_module\_here, SYS\$INPUT/OPT SYS\$LIBRARY:PAGER/SHARE ^Z

The SYS\$INPUT/OPT notifies the linker that an option file is to be read from SYS\$INPUT, which normally would be your terminal. After typing in SYS\$LIBRARY:PAGER/SHARE followed by a RE-TURN, type a control-Z. This indicates end of file for option file.

#### Internals

LISTING 3

page lines = 4

For those who are curious about the internal workings of PAGER, we'll touch upon the more interesting topics.

When the call ODS\$PAGER\_INIT (Listing 3) is made, an area in the process virtual space must be set aside to hold the virtual report page. This is done using the RTL routine LIB\$GET\_VM. The total number of lines and columns are multiplied to calculate the bytes needed to store a virtual report page.

#### rpt\_lines \* rpt\_columns = bytes\_needed

LIB\$GET\_VM is called with bytes\_needed and it returns the base\_address in memory where those bytes are located. This area of memory can then viewed as an array (l,c), when l is rpt\_lines and c is rpt\_columns. In MACRO, :

.SBTTL ODS\$PAGER INIT - initialize virtual page

```
LISTING 4
 .SBTTL ODS$PAGER PUT - put field on virtual report page
 put_line = 4
 put_column = 8
put_field = 12
                                       ODS$PAGER_PUT
ODS$PAGER_PUT
               TRANSFER
                          ODS$PAGER PUT+2
              .ENTRY ODSSPAGER PUT, "M<R10>
                          #PAG$ INVARG,R0
#3,(AF)
50$
              CMPB
BNEQ
                                                                  ; are there three arguments? ; branch if not
                          #PAG$ NOTINIT, RO
                                                                  ;assume error
                                                                  ; are we in business? ; branch if not
             BEOL
                          #PAG$_RANGE,RO
             MOVL
                                                                  :assume error
                                                                  ;R4 = line number
;line number too small
;within range?
;out of range, go away
                          @put_line(AP),R4
50$
                          R4, max_lines
             BGTR
                          @put_column(AP),R3
50$
                                                                 ;R3 = column number
;line number too small
;within range?
;out of range, go away
             MOVI.
                          R3,max_columns
             JSB
                          MAKE POINTER
                                                                  ; go make the pointer
  R3 -> first position on page
                                                                  ;pointer to string header ;R2 = length of string ;no length, no string, exit ;R1 = length left in buffer ;will buffer overflow, R1 < R2 ;no, go ahead ; else truncate passed string
                          put_field(AP),R10 (R10),R2
              MOVZWL
              SUBL3
                          R3, end addr. R1
                          R2.R1
                          R1.R2
             MOVL
                                                                 ;number of bytes to start
;address of string
;any nulls here?
;no nulls, continue on
;change to space
;try for another
105:
             MOVL
20$:
                          #^A" ",(R1)
20$
305:
             MOVC3
                         R2,@4(R10),(R3)
                                                                 ;copy string into buffer
                          #SS$ NORMAL, RO
                                                                 ; okay finish
405:
            MOVL
505:
             RET
                                                                  ;back to caller
```

```
page_columns = 8
             . TRANSFER
                                       ODS$PAGER_INIT
                                       ODS$PAGER INIT
                          ODS$PAGER_INIT+2
             BRW
             .ENTRY ODS$PAGER_INIT, M<R10,R11>
             MOVL
                          #PAGS ACTIVE.RO
                                                                ;assume error ;are we active already?
                                                                 ;yes, that's no good
             BNEQ
             MOVL
                                                                ;assume error
;are there two arguments?
;branch if okay
;back to caller on error
                          #PAG$ INVARG, RO
             BEOL
5$:
105:
             MOVL
                          #PAG$ RANGE, RO
                          @page_lines(AP),max_lines ;get number of lines
20$ ;line number too small
max_lines, #range_lines ;within range?
             MOVL
             BLEO
             BGTR
                                                                 ;out of range, go away
                         @page_columns(AP),max_columns ;get number of columns
20$ ____,line number too small
max_columns,#range_columns;within range?
20$ _____,out of range, go away
             MOVL
             BLEQ
             CMPL
                         max_lines,max_columns,max_bytes
;max_bytes = # of bytes needed for page
base addr ;return base address here
max_bytes ;number of bytes to snag
#2,G^LIB$GET_VM ;go get virtual memory
            MULL3
             PUSHAB
             PUSHAB
             CALLS
                          R0,20$
                                                                ;oops! some kind of error
            BLBC
            ADDL3
                          max bytes, base addr, end addr
                                                                 ; calculate the end addr for boundary
                         ; checking

#0, #0, #^A" ", max_bytes, @base_addr

;fill the block with spaces
            MOVCS
```

; okay finish

;turn on okay flag for other calls;back to caller, RO = status

The code for PAGER is quite lengthy, consisting of more than 200 lines of code. If you're interested in using PAGER, it will be available June 15 on the Digital Village to valid Hardcopy subscribers. Full access details will be printed in the June issue.

MOVL

DECB

RET

20\$:

#SS\$ NORMAL, RO

active

it is more appropriate to view it as a string that is bytes\_needed long starting at memory location base\_address.

When ODS\$PAGER\_END is called, a call is made to LIB\$FREE\_VM to return the allocated virtual memory that is no longer needed.

When ODS\$PAGER\_PUT (Listing 4) is called to place field data on the virtual report page, a simple calculation determines the starting offset from the base\_address to begin placing the data. In the code, this is done by the MAKE\_POINTER (Listing 5) routine. For your convenience, we view the first position on the report as line 1, column 1. However, for our calculation, we must view the first position as line 0, column 0, since the first byte of the virtual page begins at base\_address, which is offset 0. So

```
LISTING 5

.SBTTL make_pointer - make pointer into buffer
;+
; pass R4 = line, R3 = column
;; on return, R3 = pointer

make_pointer:

DECL R3
DECL R4
MULL2 max_columns,R4
ADDL2 R4,R3
ADDL2 R4,R3
ADDL2 R4,R3
ADDL2 R5 = offset into page buffer
RSB

.END
```

the passed line and column must be adjusted in the formula:

```
offset = ((line - 1) * max_columns) + (column - 1)
```

This means that base\_address (offset) is the first byte to begin placing data, and the field data length is important now. If base\_address + offset + length is greater than end\_address (the end of the virtual report page allocated), the field data must be truncated so we do not write into hyperspace; that is, memory not allocated for this purpose.

The error codes mentioned above PAG\$\_various are defined in the source file PAGERR.MSG. The MESSAGE facility under VMS provides a mechanism to associate returned completion status codes with a message. When a status code is passed to the RTL routine LIB\$STOP, the data structure created by MESSAGE is scanned, the code is matched, and the error is signaled. The error is then displayed in the fashion shown below:

%PAGER-E-NOTINIT, ODS\$PAGER\_INIT has not been called %PAGER-E-RANGE, Line or column out of range %PAGER-F-INVARG, Invalid number of arguments

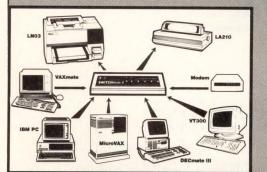
As always, we love to hear about variations and ideas from readers, so keep those cards and letters coming.

Share printers <u>automatically</u> and <u>save big</u> on printers and printer maintenance!

SWITCHmate II

SWITCHmate I

The only electronic printer switch designed to work with Digital printers and systems allows up to six systems to share the use of one or even two printers.



The SWITCHmate II provides completely automatic sharing of one or two printers by up to six systems, including IBM PC's, Digital DECmates and VAXes, and most other systems. Accessing two printers via a single connection to your system, you can economically take advantage of the latest in high speed laser printing and keep the impact printer you still need for multi-part forms, addressing envelopes, etc.

The SWITCHmate II is user installed in minutes, and requires no change to your system or printing procedures.

Call today and start sharing, and saving, tomorrow!



90-Day Total Satisfaction Guarantee I-Year Next-Day Air Replacement Warranty

Call 603-625-8518 • P.O. Box 186, Goffstown, NH 03045

SWITCHmate is a trademark of Gold Key Electronics, Inc. IBM-PC is a trademark of International Business Machines Corp. Digital, DEC, LN03, LA210, MicroVAX, DECmate, VAXmate, and VT300 are trademarks of Digital Equipment Corp.

**CIRCLE 490 ON READER CARD** 

intelligent Printer Switch

BRE MITTER AT

If you have an IBM® System/3X and a VAX, you more than likely have a connectivity requirement. You want your System/3X to communicate with your VAX, your SUN workstations, your PC's or any number of different vendor devices in your organization. You want to eliminate swapping tapes, wasting time on redundant tasks and duplicating effort—all caused by systems which can't talk to each other.

#### WE HAVE WAYS TO MAKE YOU TALK

Mitek Systems, a pioneer in connectivity solutions, now has a Product Group which allows your System/3X to communicate with a wide range of other devices via an Ethernet TCP/IP network. This means you can share data, expand the processing power of your organization



and improve performance without major hardware and software modifications. The Mitek Systems/3X Product Group functionality includes:

- file transfers to and from your S/3X and to and from your VAX,
- remote non S/3X host to S/3X host access,
- execution of S/3X applications from other vendor workstations on the network,

... and much more.

#### MITEK HAS S/3XPERIENCE YOU CAN DRAW ON

Mitek Systems products now reside in many of the world's largest and most complex data communication facilities, including many of the Fortune 500 companies. If you have a S/3X – VAX connectivity problem, we need to know about it. We're ready to help today.

(214) 490-4090



THE CONNECTIVITY SOURCE!

you can draw on!

**CIRCLE 417 ON READER CARD** 

# Linking the LAN for the Best Connection

As part of our ongoing series of making actual connections of systems via networks, we've asked Price Waterhouse's Alen Darr to perform the TCP/IP connection for us via the Excelan Ethernet system

by Alen Darr, Price Waterhouse

fter completing the integration of the Apple network with our MicroVAX II Local-Area Network (LAN) (see "HC/WG Labs Evaluates Alisa Systems' AlisaTalk, Part 1," Hardcopy, page 38, February 1988, and "HC/WG Labs Evaluates Alisa Systems' Alisa-Talk, Part II: Making the Final Connection," Hardcopy, page 54, April 1988), I was asked to install and integrate a PC-based LAN into the MicroVAX network. After some initial resistance on my part, I agreed to the project, but only on the basis that it would have to be more than just another PC-based LAN. What I received from Hardcopy exceeded my expectations—a complete Excelan PC networking system consisting of two PC LAN boards (which support both thin-wire and thickwire Ethernet connections) and a complete Transmission Control Protocol/Internet Protocol (TCP/ IP) implementation for both the MicroVAX II and the PC.

The Excelan networking boards are capable of: 1) creating a PC-to-PC network using one PC as a network file server, and 2) allowing a PC to become part of an Ethernet network (see Figure). If you are using PCs as development workstations, this product may be your connection to the network.

There's a lot to integrating a network. Before we get into the details of implementing the Excelan products, you may need to understand more of the basics of networking (see sidebar, "Why Network at All?).

Although step-by-step details for implementing the physical network connection are beyond the scope of this article, I would like to comment on the quality and quantity (measured in linear feet) of the documentation included with Excelan's product. The manuals are well prepared, easy to follow, and allow you to easily integrate the software and hardware. Briefly, the following steps are required to integrate an IBM PC/AT into an existing Micro-VAX II/Macintosh network.

The first step is to install the

EXOS 205T Intelligent Ethernet Controller into a 16-bit slot of the PC/AT.

Next, install the LAN WorkPlace network access software for PC-DOS on the PC/AT. Although this process is usually uneventful, it can involve the shuffling of about 15 disks in and out of the PC/AT.

You then make the physical connection of the PC/AT to the existing Ethernet network. This is a simple process of tapping onto the existing thin-wire with a T-connector and connecting to the Ethernet controller.

As mentioned previously, both thick-wire and thin-wire connections are supported on Excelan's Ethernet controller—most manu-

#### HARD FACTS:

Excelan PC Network System Product: EXOS 10642 (MicroVMS 4.1-4.5 TCP/IP software, Q-bus

controller board, board cable)

Price: \$4,195

Product: EXOS 1130 (Transceiver

Fan-Out Unit) Price: \$995

Product: EXOS 205T

Price: \$795

Product: LAN Workplace TCP/IP

Transport Price: \$100

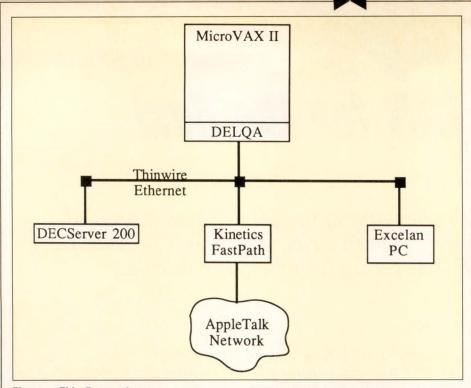
Product: LAN Workplace

HostAccess Price: \$150

- Supports both thin-wire and thick-wire Ethernet connections
- Complete TCP/IP implementation for the MicroVAX II and PC
- Create a PC-to-PC network using one PC as a network file
- Allows PC user to become part of Ethernet network

Excelan 2180 Fortune Dr. San Jose, CA 95131

408-434-2300 Circle No. 168



**Figure**—**This figure shows** our test configuration of the Excelan PC network. The Excelan network boards can also be connected to the network via thick-wire through a DELNI or through the Excelan EXOS 1130 Fan-Out Unit.

facturers have separate controllers for thick-wire and thin-wire.

Next, you must install the TCP/IP software for VMS onto the MicroVAX II.

Finally, you need to define the host names and Ethernet and Internet addresses on both nodes to allow the Ethernet devices to talk to each other.

The complete installation will entail approximately six hours.

The Excelan TCP/IP implementation, along with the EXOS 205T Ethernet controller, allows the PC/AT to become a peer member of an Ethernet network with a complete implementation of the Department of Defense standard DARPA TCP/IP protocols.

The TCP/IP software is downloaded to, and executes on, the EXOS Ethernet board. The Excelan TCP/IP software implements the following Department of Defense Internet protocols:

continued on sector 104

# Why Network at All?

This question is rarely asked.
Many Local Area Networks
(LANs) are implemented
when a modem or direct connection to a host will suffice. LANs
are particularly useful when you
must share files or hardware devices (such as expensive printers)
with users on multiple computer
systems. A LAN is a high-speed
connection that allows computers operating independently to
share resources in an organized
manner.

LANs can be differentiated from Wide Area Networks (WANs) in that LAN communications are usually confined to a relatively moderate-sized geography—typically a 5-10-mile area. More frequently, however, a LAN may be confined to a building, warehouse, or campus.

LANs consist of more than just the hardware needed to interconnect the communicating devices; the heart of the system is the software, or protocols, that links the systems together logically. Network protocols are the procedures and message formats that allow two or more systems to communicate over the same medium (Ethernet, coaxial cable, etc.).

#### Standard Protocols

Standard protocols for LANs have been slow to develop. In the early '70s, the Department of Defense (DoD) Advanced Research Projects Agency (DARPA) provided grants for the development of a communications protocol over its ARPAnet packetswitched WAN. With DARPA grants, several organizations, including Stanford University and the University of California at Berkeley, used Transmission Control Protocol/Internet Protocol (TCP/IP) to develop UNIXbased systems. As a result of this research, the DoD adopted TCP/ IP as its standard communication protocol, and it is now mandatory in most federal government and defense-related networks. With the dynamic growth of the computer industry since the '70s, computer vendors and users demand LAN protocol standards that exceed those capabilities originally provided by TCP/IP. The International Standards Organization (ISO), after working with computer vendors and users, has developed a seven-layer reference model for Open Systems Interconnect (OSI).

The OSI reference model, developed by members of the computer industry, provides a common standard for the interconnection of computer devices to the LAN. The IEEE developed standards for the physical and data link layers of the ISO model. Standards for the following three models that have been accepted are:

IEEE 802.3—Ethernet IEEE 802.4—Token Passing Bus Networks

IEEE 802.5—Token Ring Network

continued on sector 101



# The leader in DR11-W connectivity just entered the VME world.

We've been solving connectivity opportunities in the DEC world since 1982 when we introduced the MDB DR11-W. And we've been the technology leader in parallel DMA I/O connectivity since, thanks to MDB's proprietary DMA Throttle which prevents peak I/O rate CPU overloading during DMA transfers.

Because of its parallel data path with data transfer speed up to 5 Mbytes, the new VME DR11-W operates high resolution graphics terminals. Or, link VME based systems to other VME systems, or to DEC™ and Data General Computers, or to stand alone workstations such as Sun Microsystems. It means connectivity is no longer limited to LANs

See us at DEXPO/Spring—Booth #1100

such as Ethernet or serial interfaces.

Its performance is equally impressive. Burst and Block Mode capabilities with programmable boundaries allow DMA transfers up to 128 Kbyte blocks anywhere over a 16 Mbyte address range. Plus, switch selectable Asynchronous/Synchronous modes allow greater throughput when connected to computers or other devices with similar capabilities.

Like all members of MDB's DR11-W family, its VME module is 100% DR11-W compatible, and also has a switch selectable DRV11-WA mode. This means VAX or MicroVAX users who are migrating to VME systems will have a much easier task of

software driver conversion from DEC systems to VME.

Now that you've entered the VME world, it's good to know the leader in connectivity is already on-board.

Data General, DEC and Sun are trademarks of their respective companies.

VAX and MicroVAX are trademarks of Digital Equipment Corporation.

- We put the State of the Art to work -

Corporate Headquarters 1110 W. Taft, Box 5508, Orange, CA 92613-5508 • TEL: (800) 556-0222. In CA (800) 637-2028 • FAX: (714) 637-4060 • TWX: (910) 593-1339

\*\*FOR UNITED KINGDOM\*\*

MDB Systems, U.K., Ltd. Intec 2, Wade Road, Basingstoke, Hants. RG24 ONE • TEL: 0256 464767 • FAX: 0256 59748 • TELEX: 858389 MDBSYS G

\*\*FOR WESTERN EUROPE\*\*

MDB Systems, IRL., Ltd. Portumna Co., Galway, Republic of Ireland • TEL: (353) 509 41163/41413 • FAX: (353) 509 41447 • TELEX: 50918 MDB EI

CIDCLE 200 ON DEADED CA

GRAPHICS
PLUS
GP-220









The most versatile text and graphics terminal available today.

- ► Accurate Tektronix 4014, 4010 emulation.
- ► Full DEC VT220, VT100, VT52 emulation.
- ► Fully programmable VT220 style keyboard.
- ► 1024x780 high resolution display.
- ► Four level gray scale.
- Extended graphics capability such as pan, zoom, area erase, area move, seed fill, 4 to 16 frame animation and conic section draw.
- ► Two 200K byte display memories.
- ►75 pages of off-screen, scrolling memory.
- ▶80 or 132 columns.
- ▶ 24 or 50 or 66 lines.
- ► Four complete set-up configurations.
- Printer support with built-in print buffer.
- ► Transparent mode with History Buffer.
- Optional Mouse and digitizing tablet.

**Northwest Digital Systems** 

P.O. Box 15288 Seattle, WA 98115 (206) 524-0014 continued from sector 98

#### The Protocol Library

Despite the efforts of ISO in developing a set of standard protocols for LANs, a commercial product has not yet been developed that meets the OSI standards, although all major vendors in the market have agreed to implement the standard.

Without a commercially available product, TCP/IP, SNA, XNS, and DECnet have become the de facto industry standards. Each protocol meets varying portions of the OSI standards. A brief overview of each of these protocols follows:

- TCP/IP was developed with a DARPA grant as a wide area networking protocol and is used as a de facto standard by most workstation vendors utilizing the UNIX operating system and by the DoD.
- SNA was developed by IBM as its protocol architecture for wide area networking and is supported by vendors desiring IBM connectivity.
- XNS was developed by Xerox and is designed as a high-performance, office automation protocol. XNS hasn't been accepted as rapidly as other protocols since Xerox has only published XNS standards through the transport level, with the higher levels still being retained by Xerox as proprietary.

• DECnet was developed by Digital Equipment Corp. as a high-performance protocol to connect DEC computers in both LANs and WANs.

According to the 1986 International Data Corp. report on the number of terminal-based LANs, the previously mentioned protocols represent more than 90% of the implemented LAN protocols.

#### The Physical Connection

Most DEC-based LANs are physically connected through Ethernet (primarily because of DEC's involvement with Ethernet). Ethernet is the preferred medium for LANs, because of its continued on sector 102

# Introducing a growing family of high quality, cost-effective, Ethernet LAN connection devices.



ANC-20 2-port Ethernet Transceiver.

ANC-80 8-port Ethernet Fanout Transceiver.

ANC-10: easy, inexpensive, compact 10 Mbps CSMA/CD direct connection between two Ethernet stations (within 100 meters).

ANC-20: dual AUI ports connecting two Ethernet stations, replacing two DEC H4000 transceivers. ANC-80: provides 8 Ethernet connections per unit, or up to 64 when cascaded; functions as a stand-alone 8 (or 64) station LAN, or plugged into an existing Ethernet LAN with AUI cable; direct replacement for DEC DELNI.

### The smart connections in LAN

AMERICAN NETWORK CONNECTIONS 462 Oakmead Parkway, Sunnyvale, CA 94086 ■ (408) 737-1511 ■ FAX (408) 737-0359 ■ TELEX 6503340732 MCI UW



**CIRCLE 451 ON READER CARD** 

# DON'T GET ZAPPED!

High inrush current can **destroy** your sensitive VAX CPUs and peripherals **in less time than it takes to flip a switch.** 

#### THE SOLUTION?

Power up with **Z-LINE TPC 115-10 MTD™** the smallest power distribution and control system available.

Z-LINE\*

POWER UP



Our proprietary Multiple Time Delay™ circuitry sequences your power-up to protect your systems from the spikes and surges that destroy your hardware and erase your data. And our remote on/off and emergency shutdown gives the power control back to you.

All Pulizzi Engineering MTD™ controllers are compatible with DEC and UPS systems.

PRICED FROM \$436 TO \$305

DON'T WAIT UNTIL IT HAPPENS, CALL TODAY!

#### PULIZZI ENGINEERING INC.

3260 S. Susan Street Santa Ana, CA 92704-6865 (714) 540-4229 FAX (714) 641-9062

CIRCLE 415 ON READER CARD



The Electronic Timesheet is a VAX-based software solution to the process of filling in timesheets and producing related reports: \*project costing \*labor \*expense \*client billing and other project management reports.

Lab Tested By:





Reprints Available

# Evaluate ET on your VAX

An evaluation kit including the Electronic Timesheet Software, Users Manual, and a video cassette containing an on-line demonstration is available for \$95.00

for more information... the Management Science Corp. 871 Bathurst Street, Suite 3000 Toronto, Ontario, Canada, M5R 3G2

(416)534-6878

**CIRCLE 452 ON READER CARD** 

continued from sector 101 relatively low cost and high speed.

In 1980, DEC, Xerox, and Intel joined together to create the specifications for Ethernet. This specification was issued to encourage a standardized approach to the design of LANs and maximize communication between a variety of equipment available from many manufacturers.

The access control method utilized by Ethernet is called the Carrier Sense Multiple Access with Collision Detection (CSMA/ CD). The multiple access feature of CSMA/CD allows any node to send a message immediately upon receiving the signal that the channel is free of traffic. This, in turn, permits a substantial portion of the waiting time for token access methods to be eliminated. Carrier sense is the ability of each node to determine that there's no traffic on the channel. However, because of the time it takes a signal to travel across the network, it is possible for two nodes to determine that the channel is free at exactly, or close to, the same time. In such a situation, a collision between the messages occurs. This collision changes the energy level on the channel, allowing the collision detect mechanism of each node to stop transmitting the message, wait a random interval, and then retransmit the message. The fewer collisions on the channel, the more efficient the network. Since there is no predetermined order of access by nodes in CSMA/CD. no guarantee of a maximum wait time is given before getting access to the channel.

#### **Ethernet Wiring Alternatives**

Although there's more than one standard access method to the LAN (such as Ethernet, token ring, or token bus), the physical wiring methods for LANs are the same. The following types of wiring options are available:

twisted pair;

• fiber optic cable;

 broadband coax (allowing multiple channels for video and voice, in addition to digital data), more commonly called thickwire; and

• baseband coax, more commonly called thin-wire.

Your selection of wiring media depends on your specific environmental factors—such as:

The data to be transmitted. If voice or video is to be transmitted along with digital data, a broadband coax or fiber optic cable is usually required.

Broadband coax is capable of transmitting three concurrent 6-MHz channels, with fiber optic cable recently being implemented to transmit additional channels.

The length of cable required. Each of the Ethernet media have maximum cabling requirements between repeaters, with twisted pair being the shortest, followed by baseband coax, broadband coax, and fiber optic cable. The maximum distance can range from 500 ft. to more than a mile.

The number of nodes allowed on the cable is a function of the length of the cable and the mandatory spacing requirement of 3 meters between nodes. Therefore, in congested areas, it may be appropriate to use broadband cable and multi-port repeaters to allow additional node connections.

Security options must be considered. If unauthorized access to the cable must be detected, then fiber optic cable may be required because it's very difficult to tap or monitor, and unauthorized access can easily be detected and pinpointed.

Redundant cable paths are required. To minimize network downtime in the event of failure, broadband coax is a more suitable cable; broadband coax allows redundant data paths to be configured for maximum network availability.

# A Short History of TCP/IP

ransmission Control Protocol/Internet Protocol (TCP/ IP) is a highly specific set of network communications protocols derived from the Department of Defense (DoD) Advanced Research Projects Agency (DARPA) project, ARPAnet. TCP/IP was developed to allow the diverse networks of DARPA contractors to communicate seamlessly with the DoD and networks of other DARPA contractors. TCP/IP was designed to allow communication between any two networks that transmit and receive data.

The universal adaptability of the TCP/IP protocol was achievable only with the extensive resources of DARPA. TCP/IP is the protocol of choice for the DoD and defense contractors; as such, the marketplace for TCP/IP will continue to grow with the size of government budgets. However, it is the use of TCP/IP in the commercial field that is of greatest interest. The ability of TCP/IP to interconnect diverse computer systems and its connectivity to a wide range of transport mediasranging from the Hyperchannel to T1 lines—have allowed TCP/ IP to penetrate many business and technical environments.

The definition of TCP and IP protocols is so comprehensive that it has allowed many vendors to implement them on a wide range of dissimilar computer systems yet satisfy many varied communications environments. TCP/IP is used with X.25, and numerous vendors have lavered higher-level protocols on top of it, including IBM NETBIOS, the X.400 Message Exchange Standard. Sun Microsystems' TOPS. and Excelan's EXOS. TCP/IP is an integral part of the UNIX operating system.

TCP/IP has gained accep-

tance from a cost and performance standpoint due to the availability of dense, integrated circuits that allow the complex TCP/IP protocol to be implemented. As more and more companies demand the connection of dissimilar computer systems, TCP/IP will continue to grow in acceptance. The major remaining obstacle for TCP/IP is its acceptance over the International Standards Organization's (ISO's) model that is slowly being implemented on other systems—especially the ISO Transport Protocol, which is well specified with less associated overhead than TCP.

When comparing TCP/IP to the Open System Interconnect (OSI) standard by the ISO (see Figure), TCP/IP consists of the Network Layer's Transport (Level 3) and Network (Level 4). IP provides the equivalent of the ISO Level 3 Network Layer. IP handles all the routine of information and is responsible for providing a network-wide system-naming standard, hiding the naming conventions of the individual subnets from the higher levels. The IP manages the availability and status of the individual subnets and their respective hosts to provide availability and failure information.

TCP implements the ISO Level 4 Network Layer. TCP provides the end-to-end connectivity of the network and simulates a virtual circuit, hiding the underlying network architecture from the user levels. This allows TCP/IP to be used on a wide variety of media (such as T1, Hyperchannel, Ethernet, and StarLAN).

#### OSI/ISO Network Model

		ISO	Excelan EXOS
Interface	7	Application	File Transfer Protocol (FTP), Remote Shell (RSH), Simple Main Transfer Protocol (SMTP), TELNET
	6	Presentation	
User	5	Session	

vork	4	Transport	Transmission Control Protocol (TCP), User Datagram Protocol (UDP)	
Netv	3	Network	Internet Protocol (IP), Internet Control Message Protocol (ICMP)	

sical	2	Datalink	I.E.E.E. 802.3 Ethernet and StarLan
Phy	1	Physical	Thinwire Coax Thickwire Coax

Figure — This depicts the implementation of Transmission Control Protocol/Internet Protocol (TCP/IP) compared to the Open System Interconnect Standard (OSI) by the International Standards Organization (ISO).

VAX/VMS

#### SITE MANAGEMENT

Regain control of your single VAX, VAX cluster or network. Let our fully integrated, distributed management system streamline, automate and simplify your operations.

ACT - Usage Accounting and Chargeback SCHEDULE - Automated Job Initiator PROJECT - Control and Accounting ARCHIVE-2000 - File Manager MEDIA - Tape/Disk Librarian VAULT - Saveset Manager

Prices from \$900, available for MicroVAX through VAX 8800.

INTERNATIONAL STRUCTURAL ENGINEERS, INC.

Box 241740 Los Angeles, CA 90024-1740, USA Telephone (213)837-8339 TXW 910-340-6449 (ISE LA) TLX 322616 (ISE LA UW)

**CIRCLE 489 ON READER CARD** 

MicroVAX, VAX/VMS trademarks of Digital Equipment Corp.



he following pin outs were used to connect the IBM asynchronous communication serial port to the standard RS-232 connector of the LNO3. The same pin outs can also be used to connect the IBM PC to the RS-232 connector of the LA210. With the exception of the new cable, no additional hardware is needed, provided the IBM PC has been configured with a serial port (optional on the PC, standard on the XT).

MEANING	IBM	то	LN03	MEANING
Ground	1		1	Ground
Trans Data	2		3	Rcv Data
Rcv Data	3		2	Trans Data
Reg to Send	4		4	Reg to Send
Clear to Send	5		11	Sec Reg to Send
Data Set Ready	6		20	Data Term Ready
Data Term Ready	20		6	Data Set Ready

SWITCH #	SET	TING
1-1	OFF	Serial Input
2	ON	
3	OFF	9600 Baud
4	ON	
5	OFF	8 Data Bits
6	OFF	Parity Disabled
2-1	OFF	
2	OFF	LN03 Device ID
3	OFF	
4	OFF	Auto Wrap Off
5	ON	Restraint
6	ON	Restraint Inverted

IIIe LA	2 TO primer	settings should be:
SWITCH	# SETT	ING
A-1	OFF	Restraint
2	OFF	No Modem Control
3/4	OFF/OFF	No Action on Paper Fault
5	ON	EOT Disconnect
6	ON	XON/XOFF Enabled
7	OFF	Print Error Default Character
8	OFF	NVR Storage Switch
B-1	ON	
2	OFF	
3	ON	9600 Baud
4	ON	
5	OFF	
6/7	OFF/OFF	Space, No Parity
8	ON	8 Data Bits

Have you devised a quick and easy solution for a nagging technical hiccup? If you have, we want to know about it—and we'll pay you \$25. Send your "Hardcopy Pointer" to:

"Hardcopy Pointers" 1061 S. Melrose Ave., Ste. D Placentia, CA 92670-7180 104 HARDCOPY/May 1988



continued from sector 98

- Internet Protocol (IP)—IP provides packet routing, fragmentation, and reassembly of information though the data link layer of the OSI model.
- Address Resolution Protocol (ARP)—ARP is used to translate the Internet address utilized by TCP/IP into the hardware-specific address used by Ethernet devices.
- Internet Control Message Protocol (ICMP)—ICMP is used, in conjunction with IP, to convey control and error information.
- Transmission Control Protocol (TCP)-TCP provides full-duplex, application-to-application data stream connections and IP as its inter-network service. TCP adds reliability, flow control, and multiplexing protocols to each connection.
- User Datagram Protocol (UDP)-UDP provides simple IPbased datagram services; adds checksum and additional application-to-application addressing information to each packet.

#### Is This Product for You?

TCP/IP is most beneficial to users with UNIX networks that are currently utilizing TCP/IP. For these users, TCP/IP on the PC is a natural extension of the network. For VAX/VMS installations, TCP/ IP does not provide a "seamless" network for PC users. These users will have to learn a new syntax for file transfer, remote host login, and print serving. For those of you wishing to utilize the VAX as a remote file-server, this product doesn't provide that support. Instead, the VMS Services for MS-DOS would be a more appropriate product for you.

Next month, we will be monitoring the performance of the Ethernet network utilizing Excelan's LANalyzer 5500. I look forward to measuring the impact of adding the AppleTalk and TCP/IP components to the network.

Alen Darr is a management consulting services manager in the Sacramento office of Price Waterhouse.

# SOFTCOPY SOFTCOPY

MENU

OPEN

PAGE

# DIALING IN ON SYSTEM UTILITY PROGRAMS

If your VAX is overloaded and response time is dropping fast, you might consider tweeking performance by using a tuning utility. We asked HC/WG Labs Respondent Moses Sun to look at two of these programs and give us his analysis.

## **ADA TOOLS**

The ADA programming language is specified for most government contracts. This report by software specialist Mark Duval compares various versions of ADA for VAX and microcomputer environments.

#### **COLUMNS**

Serrano's PC Workbench

Fast programs with Instant C

Schimpf's UNIX Environment

Michael Wharton's The All-In-One Workbook

**Bowerman's System Notebook** 

SoftCopy® is a trademark of Seldin Publishing Inc.

AUGIST 1880 IN



# HC/WG Labs Reviews Data Technology's TakeTen High-Capacity Cartridge Disk Drive

#### by Chris Serrano, Senior Respondent

f you are looking for add-on storage for your Macintosh, PC, or VAXmate workstation, you might want to consider Data Technology Corp.'s TakeTen subsystem. The 5.25-in. storage subsystem provides a reasonable alternative to Winchester disk drives, but as we discovered at the labs, the use may be limited by application.

There are four factors of major importance when you consider purchasing a mass storage device:

- · size.
- · speed,
- security, and
- use as a back-up device.

Although manufacturers tend to claim that their disk or tape drives do indeed meet these needs, most devices fall short in one or more categories.

The Data Technology TakeTen cartridge disk subsystem, however, appears to adequately address all four needs.



Using 10-Mbyte (formatted) flexible media with a pre-written serve track encased in a protective hard shell, the Data Technology Corp. TakeTen storage subsystem is an adequate alternative to Winchester disk drives. The 5.25-in. drive accommodates a track density of 333 tpi and an average seek time of 65 msec. The drive is easily attached to any system via SCSI.

#### HARD FACTS:

TakeTen Storage Subsystem

Price: External unit (single-drive) \$995, (dual-drive) \$1,695; internal unit (single-drive) \$795, (dual-drive) \$1,545; cartridges \$39.95 each

- · Average seek time: 65 msec
- Track density: 333 tpi

- Capacity: 10 Mbytes formatted and 12.75 Mbytes unformatted
- Back-EZ Backup Software included

Data Technology Corp. 2551 Walsh Ave. Santa Clara, CA 95051 408-727-8899 Circle No. 256

#### Multiple Capability

TakeTen is available as either an internal or an external, 10-Mbyte, removable-cartridge disk drive system. The initial market is for IBM PCs and similar systems. However, the drive isn't limited to one market segment but fits nicely into any workstation environment due to the small computer system interface (SCSI).

The system supplied to HC/WG Labs includes the TakeTen drive in its own external case with power supply, the cable, and the interface card that plugs into the IBM bus. Also included are documentation, software utilities, and Back-EZ software by EZ-Logic (Los Altos, CA) to perform hard disk backup or mass file transfer. Currently, this is the only software supplied with the system. OEMs are expected to supply the necessary drivers and support software for other systems such as the MicroVAX.

#### Easy to Integrate

As supplied, TakeTen is aimed at the end user and the documentation supplied supports this orientation. The 94-page, spiral-bound users guide, for example, contains clear, complete instructions for the step-by-step software installation and use. Hardware installation instructions, contained in an appendix, are simple and straightforward.

One disk of utilities contains programs to set up and to use with the TakeTen system. A shell program that surrounds DOS is included to make running the utilities simple.

#### A SCSI Device

TakeTen is a SCSI device. Thus, a SCSI host adapter is needed to match the drive to the computer. Data Technology supplied us with an IBM PC/AT host adapter. We also connected the drive to a Micro-VAX using the TD Systems Inc. (Lowell, MA) QTO. Additionally, we attached the drive to an Apple Computer Inc. (Cupertino, CA) Macintosh SE by plugging directly into the computer's SCSI port—no other modifications were necessary.

Even though SCSI does ease integration pangs, there still seems to be a need to have selectable configuration jumpers on the interface card supplied by Data Technology. The configuration jumpers are grouped into two areas and arranged in groups of eight and four.

Data Technology does make some basic assumptions about your system. It assumes that it's an IBM PC/XT, AT, or similar system. Thus, the jumpers on the interface card are preset to reflect the necessary interrupt line (INT 13) and address space as well as alternate ROM address. Alternate DMA/INT addresses can be jumper selected.

Unfortunately, all jumpers may need to be changed when you install the host adapter in your PC-it depends greatly on what other devices you may have installed. We used a basic PC/AT consisting of a Winchester, a floppy drive, and an EGA video adapter. Thus, TakeTen was easily integrated with the standard factory settings on the host adapter. Should you find it necessary to change the jumpers, the manual does give detailed instructions. For the TD card in the MicroVAX, we changed nothing and, essentially, plugged in the drive. Interfacing to the Apple Macintosh was equally simple and required no changes.

#### Making the System Talk

A device driver is required to allow the PC system access to the TakeTen drives. The Macintosh SE, using Apple's HyperCard, handled the drive with no other modifications.

The PC-compatible software utilities provided are a format program, a diagnostic program, and a copy program. These specialized programs are necessary since the actual media within the TakeTen cartridges have a pre-written servo track. By use of this servo track, the alignment accuracy required to reliably read and write 78-sector/333-track-per-inch media can be achieved. Because of the pre-written servo, these cartridges may not

### The Test Environment

The HC/WG Labs tested the Data Technology Corp. Take-Ten storage subsystem in the following environment:



#### Equipment

- 16-MHz 386 system equipped with 12 Mbytes of RAM memory; two 40-Mbyte Winchesters; one 360-Kbyte, 5.25-in., flexible disk drive; one 1.2-Mbyte, 5.25-in., flexible disk drive; and an EGA video adapter
- MicroVAX II running VMS
- Apple Computer Inc. Macintosh SE with 1 Mbyte of memory
   Software
  - Apple's HyperCard
  - Ashton-Tate's dBase III
- HC/WG Labs modified hard disk test program



#### Tests

- 1. Shared volume test of 40 Mbytes of records across six cartridge volumes
- 2. Seek and transfer tests
- 3. Multiple cartridge insertions and point seek test

be bulk erased or formatted using standard format programs as both destroy the servo track.

To this end, Data Technology's format program, DFORMAT, validates track location and establishes logical sectors within the limits of the pre-established track data controlled by the servo. Similarly, the copy program, DTCXCOPY, supplied by Data Technology takes advantage of the capabilities of the drive. DTCXCOPY also provides a menu-driven user interface to guide you through the copy process.

Although Data Technology recommends the use of the software it supplies, any copy program that can read or write to a DOS device works with TakeTen. The only exceptions you might have to consider are those programs that bypass the operating system and access the drive directly though the BIOs ROM. Typically, this method is used for performance testing and we don't expect it to be a problem.

#### Compatible Operation

Within the PC environment, the TakeTen device driver is loaded into the computer's configuration file (CONFIG.SYS), which reads the information on the SCSI host-adapter ROM. Once booted, TakeTen works as a normal DOS device with all standard commands: COPY, COMPARE, CHKDSK, DIR, and so forth.

One utility not used is FORMAT. The TakeTen cartridges are pre-formatted and the DFORMAT program supplied by Data Technology is used to initialize them. DFORMAT takes less than 30 seconds (22.6 seconds average by our measurements of 25 formats) to prepare a disk. When finished, DFORMAT reboots the computer.

This is not a problem on most machines. However, on the HC/WG Labs 386 PC, which is configured with 12 Mbytes of memory, the reboot takes several minutes—just to count memory. This can become annoying if several disks need to be prepared.

Data Technology claims an average seek time of 65 msec for this drive; this is comparable or slightly faster than the PC/XT drive. In using TakeTen at HC/WG Labs, we found the performance to be comparable to the PC/XT drive when doing large file copies (see Table).

#### Extensible Storage

Ten Mbytes was the size of the original PC/XT hard disk and has proven to be adequate for many users. Obviously, the amount of data accessible on a TakeTen removablemedia drive is limitless—10 Mbytes at a time, spread over multiple volumes/cartridges.

A 20-Mbyte, dual-drive TakeTen system, for example, indeed offers unlimited storage possibilities, depending on how your files are arranged. This concept is important since it does imply some careful planning, especially if it's necessary to cross over volume boundaries in a database.

To test the viability of crossing volume boundaries, we moved a 40-Mbyte database from our host VAX to the 386 PC, in comma delimited format. The names were ported into a list management application written in Ashton-Tate's (Torrance, CA) dBase III. Ten-Mbyte segments were created based on alpha criteria for logical breaks. The final files (six total) were then moved to six TakeTen cartridges.

Normally, the dBase application expects to find all the records on one

volume or within logical volumes linked in some relational manner not on removable media. With the dual-drive system, logical JOINslinking of database files—could be accomplished as long as the two online volumes were indeed linked (e.g., Volume 1 in Drive D covers A-D, Volume 2 covers E-H, etc.). The burden, of course, is on you to properly manage the cartridges. The single-drive system becomes more manageable since you need only to insert the next logical cartridge. To make this work, it is necessary to create dBase command files that recognize the end of real data and prompt for a new cartridge.

#### The Right Fit

Although TakeTen provides extensible storage, it isn't ideal for managing large databases. However, it does fit in environments where many users have their own databases and a minimum storage system—one TakeTen.

Within this context, users can have their own individual cartridges that boot up the system in their preferred configuration. Unsophisticated users may have only one, or a menu of, applications while others can have a totally different selection and environment. Users have sole access to their data, providing security from accident and inadvertent disclosure.

#### Speed, Security, and Backup

In regard to speed and single disk size, TakeTen is just your average drive. But it has the very large advantage of providing two more attributes: backup and remounting. TakeTen is its own backup device. A simple disk copy, (DTC)xcopy, or backup provides an exact, usable duplicate. The advantage of providing backup on the working device is tremendous. Tape drives are often used to back up hard disks. The large disadvantage is that an expensive device is infrequently used and that it occupies space and bus slots that might be better used. A backup on TakeTen is immediately available where a tape backup may not be accessible for some time because it must be re-installed.

Transfer Times	WAR DISTRICT	
360-Kbyte Floppy	10-Mbyte DTC TakeTen	40-Mbyte Hard Disk
200 msec	65 msec	29 msec
250 Kbit/sec.	275 Kbyte/sec.	5 Mbit/sec.
	360-Kbyte Floppy 200 msec	360-Kbyte 10-Mbyte DTC TakeTen 200 msec 65 msec

Note: Measurements were made using 1000 random seeks and 1000 seeks from track 0 to track 100 on all devices. Transfer rates were measured using 1-Kbyte block size.

Everyone recognizes the advantages of hard disks for mass storage. Very few give forethought to security and backup. In many environments where security and security clearances are traditional, removable hard disks and large (10-Mbyte) flexible disk cartridges such as the TakeTen are popular. Most business applications fail to properly consider the value of the data stored on their mass storage devices.

Security and portability are often two sides of the same coin. As the media is removable (portable), it is securable in conventional security devices (safes). In applications where the data is classified or proprietary, it can be quickly and easily removed and secured.

Tape cartridges are commonly used to transport data from one hard disk to another. Similarly, a disk cartridge is easily taken to another machine to transport data or to continue operations suspended due to other hardware failure. Time is often a priceless commodity and TakeTen provides instant security, portability, and recovery.

TakeTen can help provide a high-security environment. Most users would not notice any difference in speed of operation if their existing hard disk was replaced by a TakeTen. This makes TakeTen a very good mass storage device in high-security work environments where it is necessary to secure data in a safe. Putting a .25-in cartridge in the safe is a lot easier than storing your whole computer in the safe. Many government contractors live daily with this requirement.

#### Checking the Reliability

To some extent, TakeTen can be viewed as just another disk drive. Indeed, it's like the 3.5-in. drives now popular in PCs and Macintosh computers—only bigger. The cartridges are .23-in. thick and have a sliding metal guard over the head access port. This guard is opened only when the cartridge is inserted in the drive and the drive lock button depressed to protect the media.

Two write-protect tabs are built onto each disk. One is meant to protect the first 2 Mbytes on the disk cartridge; the other the remaining 8 Mbytes. This is a nice feature that is not found on any other flexible or cartridge disk system and it is supposed to allow you to conveniently protect part of a disk. Unfortunately, Data Technology chose not to implement this unique feature, instead allowing either one of the write-protect tabs to protect the entire disk.

One difficulty in using a cartridge-type system is the centering hub on the cartridge. The TakeTen

cartridge has a locking centering hub similar to that used on 3.5-in.type disk cartridges. Data Technology claims that this, in concert with the embedded servo, ensures a registration repeatability of the hub/spindle within 200 microinches. It's a claim we can't dispute. We tested the drive with 100 insertion/removals and rewrites and erasures of cylinder 150, alternating between an ASCII A and Q, with no detected errors.



# 2.5 Gigabytes Unattended Backup

Digi-Data's GIGASTORE™ provides 2.5 Gigabytes of data storage on a single T-120 VHS video cartridge. That permits backup of your largest disk drive on off-hours without an operator.

Utilizing true read-after-write coupled with very powerful error correction, GIGASTORE gives you an unsurpassed error rate of 1 in 10<sup>23</sup> bits. In addition, you get a high speed search capability not available in most 9-track drives.

GIGASTORE can be provided with an interface for DEC computers, such as VAX and Micro Vax, for operation under VMS. It is also available with an IBM PC interface, operating under MS/DOS.

Call Digi-Data, an organization with a 25 year history of manufacturing quality tape drives, at (301) 498-0200.

TMGIGASTORE is a trademark of Digi-Data Corporation.



DIGI-DATA CORPORATION 8580 Dorsey Run Road Jessup, MD 20794-9990 (301) 498-0200 Telex 87-580

.. First In Value

In Europe contact: Digi-Data Ltd. • Unit 4 • Kings Grove • Maidenhead, Berkshire England SL6 4DP • Telephone No. 0628 29555/6 • Telex 847720

#### Supporting Software

Another item supplied with the TakeTen system is Back-EZ, a software utility to back up a hard disk or one DOS device to any other DOS device. Back-EZ moves complete copies or selective files from a hard disk to any DOS device. It writes DOS-readable files, unlike some backup software. Back-EZ will copy an entire disk or a directory (including or excluding subdirectories), se-

lecting files by archive status, date, or size.

The natural comparison when using Back-EZ is to the backup and restore programs provided with DOS. One other program supplied with DOS has many of the same functions. XCOPY has been supplied with DOS since V. 3.2. It allows file copying, including subdirectories, by archive bit status, time, and date.

Back-EZ is designed to work with removable-media disks of any size. Should you have files larger than 10 Mbytes, Back-EZ can split them onto multiple disks. Both command-line and menu-driven operation are available with Back-EZ and the command-line syntax is compatible with DOS BACKUP, allowing easy conversion of existing batch files.

Back-EZ, DOS BACKUP, and DOS XCOPY were all used to transfer 9,879,552 bytes from a fast, hard disk to the TakeTen removable-disk cartridge system. XCOPY writes normal DOS-readable files and completed our test transfer in 15.5 minutes. BACKUP was able to finish in less than 12 minutes. Back-EZ did the job in only 7.5 minutes—clearly the fastest of the three.

Many conditions affect the speed obtained during file transfer. The type and basic speed of the machine (8-bit PC/XT or 16-bit PC/AT) and hard disk are significant. These tests were done on a PC/XT with a 28-msec drive.

We agree strongly with the preference for saving data in exactly the same logical form and functionality, especially when used with TakeTen, which saves data on physically identical media. Back-EZ provides desirable speed and convenience of operation to augment the benefits found in the TakeTen system.

The only reservation we have about using Back-EZ is its use of memory. The amount of memory used by Back-EZ depends on the size of the two storage devices being backed up (i.e., a 360-Kbyte drive vs. the 10-Mbyte TakeTen) and the number of files and directories involved. Since Back-EZ may fail at any time due to an increase in the number of files or directories in use, even with 640K of memory, there is no security. Hard disks are getting larger and the software (or DOS versions of it) to support larger volume sizes is here. Until Back-EZ supports paged memory to disk or expanded/extended memory, it is sufficient only for fast backup of reasonably sized systems. All gigabyters will have to look elsewhere for backup software.

# GigaTape

2.33 Gigabyte Unattended Back Up Procedure

GigaTape Back Up Procedure Keep for Reference

> 1. Start Back Up. 2. Go home.

#### Back ups will never be easier or more cost-effective.

Now you can back up 2.33 Gigabytes, the equivalent of 21 TK-50 cartridges, 7 TK-70 cartridges, 14 GCR ½" tapes, or 17 QIC120 ¼" cartridges on ONE 8mm cartridge.

The **GigaTape** from Summus Computer Systems, with it's high capacity performance, can save you hundreds of hours and thousands of dollars in annual operator and media costs.

Featuring advanced 8mm technology, the *GigaTape* is fast – sustained data rates of 246 kilobytes per second. Accurate – error rates of less than one in 10<sup>13</sup> bits read. Reliable – 20,000 hour MTBF. Compatible – TMSCP protocol, VMS software transparent.

Priced from \$5,495, there's a *GigaTape*, in standard 51/4" form factor, for every VAX model.

Ready for delivery with One-Year Warranty and 30 day return privilege. A full range of maintenance support options are available through our award winning National Support Group.

TK-50, TK-70, TMSCP, VMS, VAX are trademarks of Digital Equipment Corp. Summus, GigaTape, & GigaBox are trademarks of Summus Computer Systems

Look for us at DEXPO/Spring—Booth #603

The **GigaTape**, in 5/4" form factor, integrates easily into highcapacity data storage systems such as our **GigaBox**, and uses standard 8mm data cartridges.

Let us show you how to get home faster with the *GigaTape*. Call our hotline today for a **FREE** cost analysis and product guide. Rep inquiries welcome.

1-800-255-9638




P.O. BOX 820549 • HOUSTON, TEXAS 77282-0549 TEL: (713) 589-9772 • TELEX: 6254352 - Answer Back: SCSSUM



presents

# DISK/TEST 88

# JUNE 16-17, 1988 SAN JOSE HYATT HOUSE



Testing a highly complex and sophisticated piece of equipment like a disk drive is no simple task. It does not help that intelligent interfaces such as SCSI and IPI isolate the buyer from intimate contact with the internals of the disk drive and make testing even more difficult.

- How does the builder and the user test intelligent drives?
- Can embedded SCSI drives incorporate their own testability?
- Are window margins useful or are they of exaggerated importance?
- What progress is being made on testing thin film heads and media?
- Does Run Length Limited Coding exacerbate the issue of identifying and handling defects?

Specific test issues to be covered during the seminar include:

- Phase Margin
- Window Margin
- Defect Analysis
- Test Data Correlation
- Qualifying the Interface
- Run Length Limited Codes and ECC
- Correctable vs Non-correctable Errors
- Data Access with Intelligent Interfaces

DISK/TEST 88 is aimed at those involved with engineering, manufacturing, and marketing of disk drives as well as those responsible to evaluate, suppliers, repair centers, controller companies, system integrators and test equipment suppliers will find DISK/TEST 88 a valuable forum for the interchange of ideas and technology.

There is more than talk at DISK/TEST 88. The Exhibitors Reception allows attendees the opportunity to compare competitive and complementary products side-by-side in a convivial atmosphere. Attendees can question both users and suppliers of test equipment on their respective merits.

In addition to exhibitors, speakers include representatives from system integrators and major disk manufacturers:

ACT/Shugart
Adaptec
Applied Magnetics
AVA Instrumentation
Cambrian Systems
D-Designs
Datapoint

Data Systems Technology

Flexstar

Hewlett Packard IBM

I/O XEL JCS Technology

KODE Luctor

Magnetic Peripherals

Maxtor

Memory Technology

Micropolis

Pacific Electro Data Peer Protocols Pioneer Research Prime Computer Seagate Three Phoenix

Three Phoenix
Wilson Laboratories
Zeissner Consulting

Only **DISK/TEST 88** can supply the information you need to evaluate the components, the drive and the interface. Register now:

Please register me for	DISK/TEST 88 🗆		Further Information: 408-554-7889					
Name:		Company:						
Street:								
			Phone:					
Signature:								
Registration: \$495	Check Enclosed:	Purchase Order No: _						
Dlease add my nan	ne to the mailing list for future in	formation						

# NGKA FOR DEC USERS

Managing Your DEC Systems. It's No Game. You demand peak productivity from your

DEC equipment. You need special training to get it. That training starts with DEXPO Spring 88. See applications and enhancements for your MicroVAX\* or VAX\* system. For DEC PCs, PDP-11s\* — and more. Find integration

products that link all your systems. Connect to PCs, Macs, mainframes, supercomputers and

workstations. Compare 10,000 DEC-computing innovations.

Over 200 vendors help you find the best

solutions for your DEC system needs. And it takes only

one solution to improve productivity.

Cover All the Bases ... Attend DECUS\* and DEXPO. DECUS Spring Symposia attendees are admitted to

DEXPO Spring FREE. Attend both. It's the best way to evaluate new technologies. Learn new techniques.

Take advantage of show savings. And sharpen your competitive edge. For serious DEC users, it's more

than spring training. It's a grand slam! Free Show Preview & V.I.P. Tickets.

Call 800-628-8185. We'll send you a FREE Preview

of over 100 DEC computing products. We'll also send

money-saving V.I.P. tickets. (DECUS is not affiliated

with DEXPO and requires separate registration.)

FREE Show Admission for

**DECUS Attendees!** 

REGISTER TOLL-FREE AT 800-628-8185

Organized by Expoconsul International, Inc., 3 Independence Way, Princeton, NJ 08540 tegistered tradernark of Digital Equipment Corporation. DECUS is not sponsored by or attiliated with DEXPO. Macintosh is a trademark of Apple Computer Inc.

Cincinnati Gardens Cincinnati, Ohio May 17-19.

# P RODUCT FOCUS

# Time is of the Essence to Your VAX

oes your VAX have the precise time? The National Bureau of Standards (NBS), the nation's official timekeeping organization, does and you can tap into the NBS broadcasts of Coordinated Universal Time—the replacement for Greenwich Mean Time—with the Time Source from Precision Standard Time Inc. The Time Source receives, decodes, and converts the radio signal into a digital format.

The Time Source isn't a clock, however. Rather, it is an auto-adjusting combination precision radio receiver and digital processing unit.

Due to the signal-locking circuitry of the Time Source, drift and accuracy degradation are avoided. The company claims accuracy within 10 msec of the world standard. The Time Source also serves the function of a clock, showing time on the built-in display.

#### Why a Time Clock?

The Time Source is not just another gimmick add-on clock, rather, it serves the very real purpose of providing any accurate system time stamp.

Computers, standalone or networked, need a continual synchronization reference to ensure a proper operational control. For example, an accurate clock reference for network timing avoids degradation. To illustrate, data files in a networked database are partially identified by a time stamp showing when they were stored. When nonsynchronized computers on a network attempt backup or deletion functions, the wrong files can be deleted due to date and time mismatches. The Time Source prevents this by synchronizing the file



**Precision Standard Time Inc. recently announced** software that permits a DEC VAX computer equipped with a Time Source unit to operate as a network time server, synchronizing DEC net nodes to a standard time signal.

time stamps across the entire network, preventing inadvertent data loss.

Craig Fredericks, vice president of marketing and sales, SBE Inc. (Concord, CA), a company that deals in real time, explains: "By accurately time-stamping data, an event can be played back." Fredericks says one of the problems in simulations is accurately time-stamping the data sets. "Ideally, you want to capture data in real time and play it back the same way," says Fredericks.

#### **How It Works**

To minimize reception difficulties, NBS broadcasts the world standard time on five radio frequencies from Ft. Collins, CO, and Kauai, HI. Precision's Time Source continually scans all five. Then, using Digital Signal Processing and sophisticated comparison algorithms, the frequency with the best data content is selected, ensuring

accuracy of the received timing beat.

Once the Time Source receives and decodes the NBS signal, it converts the signal into an 8-bit analog format that is compatible with computers or instrumentation, via standard interfaces, such as RS-232 or 8-bit parallel.

The Time Source also makes use of the received timing data to keep its own internal, battery-backed-up system clock accurate—an important factor since it is the accuracy of this clock that sets the heartbeat for the en-

tire system. Should power fail, this battery-backed-up clock allows resynchronization with NBS once power is restored.

Self-adjusting capabilities of the Time Source automatically set time changes: time zones, daylight savings, and leap year, including seconds. It records year, month, day, hour, minute, second, and tenths-, hundredths-, and thousandths-of-seconds.

#### **Locking Onto Time**

The main constituents of the Time Source family are the VAX Time Source, the Modular Time Source, and the Integrated Time Source.

The VAX Time Source includes a complete unit to set, update, and continually monitor the calendar clock on a DEC VAX. Installing VAX Time Sources on networked computers synchronizes processors, improving systems operations.

The Modular Time Source is suitable for integration into instruments, controllers, and other products. Interfaces are provided to computers, peripheral digital equipment, visual displays, and audio speakers.

Precision's Integrated Time Source, a complete time-receiver system, has an integral display, speaker, and power supply with battery backup.

#### HARD FACTS:

The Time Source Family Price: \$695-\$1,495+ (Quantity 1)

- Continuous time reference: time and data information for activities demanding synchronized, accurate time
- Unattended operation: sets itself when power is

applied; adjusts for time zone (user selective), daylight-savings time, leap year, and leap seconds

• Accurate to within 10 msec of UTC

Precision Standard Time Inc. 105 Fourier Ave. Fremont, CA 94539 415-656-4447 Circle No. 137

# P RODUCT NEWS

#### Instant Relief for I/O-Bound VMS Systems



A powerful new version of the TurboDisk-Plus—the Model II—consists of Clearpoint Inc.'s 16-Mbyte QED/16 memory board and EEC Systems Inc.'s TurboDisk-Plus Software V. 2.2. You can install the single, quadwide QED/16 module into the Qbus backplane of your VMS-controlled MicroVAX II or MicroVAX 3000 and configure RAM disks of up to 256 Mbytes.

By partitioning main memory into two parts—one VME-controlled and one TurboDisk-controlled—you can create a virtual RAM disk. The TurboDisk software dedicates a portion of the main memory to be accessed as an I/O device (up to 256 Mbytes in increments of 16 Mbytes). This RAM disk, of course, has access times comparable to main memory, which is sever-

al orders of magnitude faster than a true disk. Clearpoint Inc. 99 South St. Hopkinton, MA 01748 617-435-5395 Circle No. 251 EEC Systems Inc. 327 Boston Post Rd., Ste. E Sudbury, MA 01776

617-443-5106 Circle No. 252



Clearpoint's QED/16 hoard
utilizes reliable 1-Mbit ZIP
DRAMs and features the reliability of on-board errordetection code.

#### 80-kVA UPS With 20-Year Money-Back Performance Guarantee

The new 80-kVA UPS system from LorTec Power Systems Inc. ideally suits large minicomputers and small mainframes so popular today. This unit, however, is half the size of previous designs of equivalent capacity and can handle both threephase and single-phase loads simultaneously. The system incorporates fewer, larger inverter modules, reducing the overall footprint to 60 x 30 x 80 in., without diminishing system reliability.

The LorTec Model 603CRK UPS delivers 80 kVA at temperatures as high as 40°C (104°F) or even in environments with ambient temperatures up to 50°C (122°F). The system's delta-regulated inverter can handle 100% unbalanced loads as well as ex-



LOTIEC'S 80-KVA UPS system
Can support all types of
loads, including nonlinear
and high-crest-factor loads
as well as loads with power
factors from 0.8 leading to
0.8 lagging (without
correction).

tended system overloads. Designed for use with an external standby battery plant, the new 80-kVA UPS includes a solid-state inverter, battery charger/rectifier, and a solid-state, automatic static switch.

LorTec Power Systems Inc. 145 Keep Court Elyria, OH 44035 216-327-5050 Circle No. 254

#### Compact 600-Ipm Line Printer Allows Mainframe Performance from Your PC



MIS personnel in the PC and mini/mainframe worlds might want to consider Output Technology Corp.'s (OTC) Model 2161 compact 600-lineper-minute (lpm) matrix printer for heavy-duty and networking environments. The OTC 2161 features an open architecture, modular design, and a unique twoline-per-pass printing technique that is able to deliver output at a consistent 600lpm speed while printing upper- and lower-case characters using OTC's proven Tri-Matrix three-headed print mechanism. Two complete lines of text are delivered with a single pass of the print mechanism, using the OTC proprietary, two-line-perpass printing technique.

Standard features of the

OTC 2161 include two expansion slots for user-installable option cards, dot-addressable graphics, built-in bar codes, downloadable fonts and font cartridge capabilities, and both Centronics and Dataproducts interfaces.

Output Technology Corp.

E. 9922 Montgomery, Ste. 6
Spokane, WA 99206
509-926-3855 Circle No. 253



The rugged construction, compact styling, and light weight (80 lb.) of the OTC 2161 allow for heavy-duty, yet reliable, service.

Emulex Corp. entered the VME-compatible market with five new products for data storage and data communications. Shown here (left to right) are the VT01 tape controller, and the VM31 and VM21 disk controllers.

#### **Emulex Jumps Onto the VME Bus**

Well known for producing high-performance controllers and subsystems for use on DEC, IBM PC, and SCSI buses, Emulex Corp. has undertaken plans to offer the VME user its proven controller technology. New VME-compatible products from Emulex include:

• VM21 and VM31 disk controllers with the highest transfer rates available— 20-24 MHz, • VT01 VME Pertec-compatible tape controller,

• VH01 SCSI-to-VME host adapter that incorporates Emulex' ESP chip, and

• VS02 VME 16-line asynchronous communications multiplexer.

Emulex Corp.
3545 Harbor Blvd.
P.O. Box 6725
Costa Mesa, CA 92626
714-662-5600
Circle No. 255

#### **DEC-Compatible Systems**

#### 386-Based AT-Compatible System

SMS 3000 Model 40; high-performance, single- or multi-user computer utilizes the Intel 80386 motherboard and CPU, runs all UNIX and MS-DOS applications, and is functionally compatible with an IBM PC/AT; designed for the factory floor and can withstand the vibration, high temperatures, and electromagnetic interface typical of industrial applications.

The SMS 3000 Model 40 contains a high-capacity 250W power supply and two cooling fans; all peripherals are shock-mounted and the card guides and supports ensure reliable seating of components; optional memory boards for a total of 16 Mbytes of RAM can be added; \$4,500-\$7,900; available sec-

ond quarter 1988.

Scientific Micro Systems, 339 N. Bernardo Ave., Mountain View, CA 94043, 415-964-5700. Circle No. 279

#### **Storage Devices**

#### **Quad Density Tape Drives**

9610/9612; quad density hybrid streaming, start/stop .5-in. tape drives are 8.75-in. high; 9610 has an industrystandard (Pertec) interface; 9612 has a SCSI interface: both drives include a 50-ips start/stop tape speed, a streaming speed of 100 ips, 800/1600/3200/6250 bpi densities, automatic speed control, 100% data verification on-the-fly, up to 270 Mbytes capacity, self diagnostics, and a maximum reposition time of 43.5 msec; both drives also feature an auto threading and loading system with front tape insertion that loads small or large reels with no failures.

9612 features a 256-Kbyte cache SCSI controller for continuous streaming, single-ended or differential drivers for wide applications, and operates in asynchronous/synchronous modes matching system performance.

Kennedy Co., 1600 Shamrock Ave., Monrovia, CA 91016-4247, 818-357-8831.

Circle No. 281

#### Floppy Disk Drives

Model SA310, Model SA310-16; 3.5-in. micro floppy disk drives have capacities of 1.0 Mbytes and 1.0/1.6 Mbytes, respectively; both list track density of 135 tracks per inch; SA310 has a recording density of 8717 bits per inch (bpi) and a data transfer rate of 250 Kbits per second; SA310-16 has a recording density of 8717/14,184 bpi and a data transfer rate of 250/500 Kbits per second.

Both drives feature lead screw activating head movement and accurate track positioning by a PM-type stepping motor; high-precision rotation is achieved using a direct-drive system with a brushless DC motor; custom CMOS gate arrays are incorporated.

Shugart Corp., 9292 Jeronimo, Irvine, CA 92718, 714-770-1100. Circle No. 283

#### **O-bus ESDI Disk Controller**

ESV22; disk controller will interface most ESDI disk drives to the Q-bus using DEC MSCP emulation; supported under TSX-Plus and many versions of UNIX; available with a DEC RM03 and/or RM05 emulation; packaged on a single quadheight Q-bus printed circuit module; can handle disk drives with data rates up to 20 Mbits per second; implements seek optimization techniques and dynamic bad-



## A Whole New Breed

TPTool is the practical, inexpensive alternative to traditional word processing on VAX/VMS.

- Extensive built-in printer support, and customizable to virtually any printer
- Unmatched price/performance
- ♦ 80+% of traditional word processing features at a fraction of the price
- ◆ Priced from \$345 to \$1295 per CPU
- ◆ Free on-line demo available

Another fine software product from:




(206) 285-7414

**CIRCLE 381 ON READER CARD** 

# LOOKS AND BRAINS THE PERFECT COMBINATION THE PERFECT COMBINATION DEC COMPATIBILITY WITH NEW STATE-OF-THE-ART FEATURES FROM THE COMPLETE LINE OF SINGLE PHASE POWER CONTROLLERS/CONDITIONERS. Line noise, voltage surge & translent voltage protection All solid state low voltage control switching Electrostatic (ESD) discharge protection Variable time sequencing from 2 to 40 seconds Up to 3 remote input connectors and 1 output remote for 'Daisy Chaining' multiple controllers or external in an enclosure Field changeable universal mounting brackets provide flush, recessed, left or right side offset Each unit is 100% electrically stress tested under maximum load 18 month warranty FOUR DAY DELIVERY ON STANDARD UNITS POWER TECHNIQUES UNIQUE DESIGN ALLOWS OUR STANDARD UNIT TO BE-COME YOUR CUSTOM UNIT...YOU DECIDE WHAT YOU NEED!!! Power Techniques, Inc. 40 Aero Camino, Goleta, CA 93117 Phone: (805) 685-0533 FAX: (805) 685-9439 In the U.K.: Phone (0602) 385485 FAX (0602) 389973 TWX 379317 DEC is a registered trademark of Digital Equipment Corporation

See us at DEXPO/Spring—Booth #804 CIRCLE 373 ON READER CARD



**CIRCLE 398 ON READER CARD** 

#### PRODUCT NEWS

block replacement.

Unique proprietary double-buffering technique allows the ESV22 to operate at high data rates and store data without an interleave on most ESDI drives; \$950.

Genroco Inc., 205 Kettle Moraine Dr. N., Slinger, WI 53086-9407, 414-644-8700.

Circle No. 284

# Data Input and Display Devices

#### **Data Acquisition Peripheral**

IDAC/1000; data acquisition peripheral works with VAX computers over a standard RS-232 port at speeds up to 19.2 Kbytes; has a 32-Kbyte firmware operating system and will capture eight channels of single-ended or four channels of differential analog input; up to 16 channels of digital I/O are jumper-selectable for input or output in groups of eight; offers 12-bit analog/digital resolution and

a maximum sampling rate of 3600 conversions per second (aggregate) within voltage ranges of  $\pm 10$ ,  $\pm 5$ ,  $\pm 2.5$ , 0-10, and 0-5 volts.

.........

The IDAC/1000 supports Type J, K, and T thermocouples and has standard screw terminals for connecting field signals; mounting facilities provide for passive signal conditioning components; options are available to tailor the device to specific application requirements; \$995.

International Data Acquisition + Control Inc., Four Limbo Ln., P.O. Box 397, Amherst, NH 03031, 603-673-0765. Circle No. 285

#### Bilingual VT220-Compatible Terminal

B3022; bilingual (Arabic/ Latin) VT220-compatible terminal conforms to British standards BS5750 and 6204 and IEC standards IEC 435 and 950; provides all features offered by the DEC VT220/

#### POWERFUL TEAMMATES



5.25" DISK STORAGE ENCLOSURE DA 50

- Mounting for four 5.25" Peripherals on slide plates
- Easy Installation and Removal of Peripherals
- Chassis Slides with full extension
- •50 Watt Power Supply for each 5.25" Peripheral
- Control Console with Write Protect/Ready functions
- Disk Access Indicator
- Audible and Visible Thermal Protection Alarm
- I/O Panel with 2 C size cutouts...bridges allow for 4 B size cutouts
- Remote Input Connector for power control by remote device



10.50" SYSTEM ENCLOSURE DA 523

- Cardcage with 12 Slot "CD" Q-Bus Backplane
- Mounting for five 5.25" Peripherals on slide plates
- Vertical Cardcage for easy module access
- •500 and 50 Watt Continuous Power Supplies
- Control Console with Write Protect/Ready functions
- Audible and Visible Thermal Protection Alarm



5.25" SYSTEM ENCLOSURE DA 23

- Cardcage with 8 Slot "CD" or "Q22" Backplane
- Mounting for two 5.25" Peripherals on slide plates
- Tilt-Up and Locking Cardcage for easy module acces
- •350 Watt Continuous Power Supply
- Control Console with Write Protect/Ready functions
- Audible and Visible Thermal Protection Alarm
- Drive Access Indicator
- Power Supply Voltage Monitoring and Indicator
- I.E.C. Multi-Voltage AC
- Remote Output Connector

See us at DEXPO/Spring—Booth #1148
CIRCLE 374 ON READER CARD

#### MINDUSTRIES

11949 Sherman Road, North Hollywood, CA 91605 Phone: 818-983-1833, 800-272-3557 in CA 800-423-2024 outside CA 0438 TWX: 910 499 4745

#### TRIMMINDUSTRIESLIMITED

2-6 Giltway, Giltbrook, Nottingham NG16 2GN England Phone: (0602) 385485 FAX: (0602) 389973 Telex: 378317

DEC. CD. Q22 and Q-Bus are registered trademarks of Digital Equipment Corporati

100/52 terminals plus many extra features that enhance operation and improve performance; provides full ANSI X3.64, AMSO 449, and SASO 429 compatibility; has 14-in. amber or green screen with tilt and swivel and a heightadjuster option.

B3022 supports a wide range of printers such as Epson, Citizen, Star, and Brother, with on-board, downloadable Arabic Character Set; additional printers are supported.

Rocketfield Computer Systems, 86 Birch Hall Ln., Manchester M13 0XZ, U.K., 061-224-4032.

Circle No. 286

#### Manufacturing/ **Industrial Control**

#### **TK50 Tape Duplication**

ImageMaker; tape duplication system supports Digital Equipment Corp.'s TK50 .5-in. cartridge tape drive; in .5-in formats, it supports 800, 1600, 3200, and 6250 (GCR)

formats; in .25-in. formats, it supports most quarter-inch compatibility formats; can be used with a SCSI host adapter for duplication of SCSIcompatible tape or optical drives; copies and verifies information in a single operation using simultaneous bitmap verification techniques; proprietary bus transport network allows high-speed parallel operation.

ImageMaker features powerful menu-driven software; proprietary utilities speed routine production tasks, while continuously updated displays let the user monitor copy production and drive status; with four TK50 drives and expanded hard disk drive storage \$83,000; available 30 days ARO.

Applied Data Communications Inc., 14272 Chambers Rd., Tustin, CA 92680-6998, 714-731-9000. Circle No. 287

#### **Robotic Disk Handler**

CopyMaker Plus; multifunction robotic disk handler

# DON'T BUY A VAX SPREADSHEET

Without trying GRAPHIC OUTLOOK from Stone Mountain Computing.

If you are looking for LOTUS-like capability on the VAX, try GRAPHIC OUTLOOK. It's powerful. It's useable. And it's affordable.

GRAPHIC OUTLOOK provides

- A LOTUS command mode that makes it as easy. to operate as 1-2-3.
- · Automatic transfer of worksheets to and from 1-2-3 (versions 1A and 2) and Symphony.
- · High-quality business graphics on most popular graphics terminals, plotters, and laser printers.
- · 2-user, 6-user licenses, a lease plan and right-tocopy discounts for clustered VAXes.
- · Probably more capability than you've ever seen in a spreadsheet program.

Call about our demonstration package. GRAPHIC OUTLOOK. Tomorrow's VAX spreadsheet program that's available now.



Stone Mountain Computing See us at P.O. Box 1369 Goleta, CA 93116

(805) 968-3838

DEXPO/Spring Booth #1215

VAX is a registered trademark of Digital Equipment Corporation. LOTUS and 1-2-3 are registered trademarks of Lotus Development Corporation

**CIRCLE 394 ON READER CARD** 

# O-BUS SYSTEM PACKAGES

Zoltech's modular design allows literally thousands of configurations to be built with its V-series family of system chassis. Zoltech will deliver anything from empty metal shells to completely tested turnkey systems: You decide what you want to do and Zoltech will do the rest. Q-Bus and VME systems are our specialty, but we also do custom designs.

See us at DEXPO/Spring—Booth #244

## ZOLTECH DELIVERS — CUSTOM OR STANDARD





7023 Valjean Avenue, Van Nuys, California 91406 USA (818) 780-1800 Telex 755451

CIRCLE 504 FOR VME PRODUCT INFORMATION CIRCLE 505 FOR QBUS PRODUCT INFORMATION

#### PRODUCT NEWS

for duplicating, printing, and labeling 3.5-in. diskettes is targeted at any volume diskette duplication application where a custom-printed and automatically applied label is required for each diskette; provides a way to support Macintosh and PS/2 computers that aren't directly connected to a VAX or VAXcluster; for double-sided, doubledensity Mac diskettes, the

average throughput rate is 64 seconds with complete memory test and verification of copied data; without verification, throughput time is 31 seconds per diskette; average throughput rate for single-sided disks is 36 seconds with memory test and verification and 19 seconds without.

CopyMaker Plus interfaces to any Macintosh Plus/ SE/II, IBM PS/2, and ADC DataLink high-speed duplication system; for printing labels, it uses an internal nine-pin dot-matrix printer capable of printing 15 lines by 23 characters per line of ASCII text; Macintosh-style wrap-around labels or flat labels can be used; labeler capacity is 1000 wrap-around labels or 1600 flat labels; \$15,590.

Applied Data Communi-

cations Inc., 14272 Chambers Rd., Tustin, CA 92680-6998, 714-731-9000. Circle No. 288

# Data Communications And Interconnects

#### **Long Distance Line Printing**

RDS100T, RDS110R; allow placement of high-speed line printers 1000 feet from the line printer driving device, with no modifications to existing hardware or software; compatible with all Dataproducts parallel I/O and Centronics parallel I/O printers and use standard cabling.

Remote Data Systems, 589 Pearl Harbor St., Bridgeport, CT 06610, 203-384-0553.

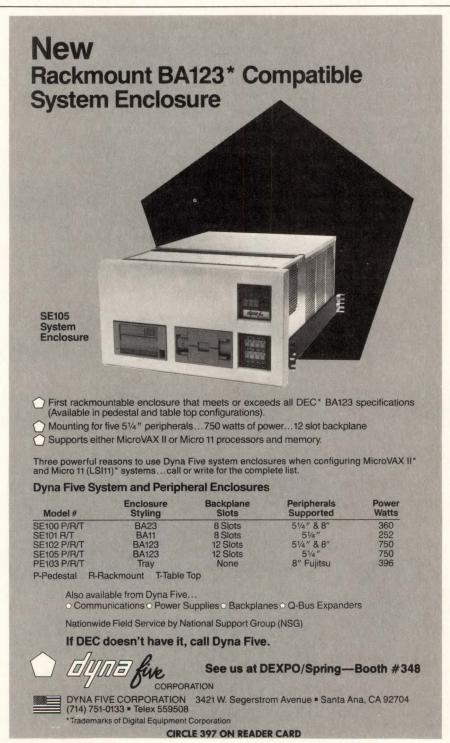
Circle No. 289

#### **Network CD ROM Drives**

CD Net, CD Server; enable multiple CD ROM drives and databases to be integrated into a LAN; both products can be configured for token ring, Ethernet, and ARC-NET, and support Novell and MS Net software.

CD Net is for small-tomedium-sized LANs and features three half-height 5.25in. slots, a network board with an 8088 microprocessor, integration/operation software, and a power supply all integrated into one cabinet; software is downloaded from PROM; each storage device appears as a logical drive on the network; by installing hard disk storage, end users benefit from improved performance, a by-product of the system's caching software; seven CD Nets can be daisychained in a single LAN configuration.

CD Server is for medium-to-large-sized LANs and LAN environments that require Winchester-like access to CD ROM databases; combines the same features in CD Net with additional computing capabilities; can process incoming data from all sources on the LAN; includes six half-height 5.25-in. slots, a network board with a 286 or 386 microprocessor, integration/operation software, and



# AVERAGE DISK ACCESS TIME... 6.39 msec.

What can this kind of performance do for you? Add one of **MasterDisk's** disk storage systems to your DEC computer and discover what you can do with significantly increased speed and storage:

- ■Make a MicroVAX II outperform a VAX 8600\*
- ■Double the number of users on the system and get a better performance for each user\*
- ■Improve disk system throughput by as much as 450%\*

MasterDisk is the most convenient and cost effective means available to attain the maximum throughput from your existing DEC system.

Storage Capacities - 152 megabytes to 2.93 gigabytes

Compatibility - All Q-Bus and Unibus systems including MicroVAX II, & 3000s; PDP-11s, and VAXs

Warranty - Exclusive TWO YEAR WARRANTY with Nationwide service and support

Mounting/Packaging - Rack mount, floor stand, table top or internal mounting

Delivery - Within 30 days, complete and ready for simple customer installation

\* Actual field application data reported by some of our enthusiastic customers

Visit us at DEXPO/Spring—Booth #1608

Master Disk®

Call Department H2 for information.

(617) 443-7711



American Digital Systems Inc.

75 Union Avenue, Sudbury, MA 01776-9990



#### **Network DEC to UNIX?**

What You Didn't Know-Will Help You!

TCP/IP Networking Software...

Did you know that most UNIX computers already support industry-standard TCP/IP

Did you know that most UNIX computers already support industry-standard TCP/IP networking protocols? And that Process Software Corporation gives you TCP/IP networking solutions for more DEC operating systems than anybody?

## For VMS, RSX, RT-11, IAS, And TSX-Plus...

Network to UNIX using just our TCP/IP software and your standard DEC Ethernet hardware on the UNIBUS, Q-bus, VAXBI, or the new MicroVAX 2000. And run concurrently with DECnet, LAT, or LAVC.

Designed To Benefit You...

Say goodbye to special hardware, messy installation, and unneeded layers of software. Our TCP/IP products are modular, efficient, and designed for the operating system they run on. You benefit from ease of use, simple installation and virtually no maintenance.

For Every Application...

And we support the full range of popular TCP/IP applications, including FTP (File Transfer), TELNET (Virtual Terminal), TCP, IP, and UDP programming interfaces, and others.

You won't find a better lower-cost way to connect DEC to UNIX anywhere!

Interested? Call Process Software Corporation today.



413-549-6994

35 Montague Road • PO Box 746 • Amherst, Massachusetts 01004

DEC, IAS, RSX, RT-11, UNIBUS, VAX, and VMS are Digital Equipment Corporation trademarks. Unix is an AT&T trademark. Ethernet is a Xerox Corporation trademark. TSX-Plus is a S&H Computers trademark.

**CIRCLE 468 ON READER CARD** 

#### PRODUCT NEWS

a power supply; one slot must hold a floppy disk drive because software is downloaded from floppy disks; can be configured with up to 2.4 Gbytes of hard disk space; CD Net \$2,995; CD Server (with 40 Mbytes of hard disk space) \$5,995.

Meridian Data Inc., 4450 Capitola Rd., Ste. 101, Capitola, CA 95010, 408-476-5858.

Circle No. 290

#### Out-Dial/Dial Backup Device

EM-2410; extended capability version of the EM-2400 Integrated Modem/Pad provides synchronous X.25 outdial/dial backup capability; acts as an X.32 synchronous autodial modem that is compatible with any V.22, Bell 212A, and V.22 bis modem and meets CCITT X.25, X.32, X.28, X.29, and X.3 standards; can connect to the backup network port of an X.25 Pad.

If the primary lease line



# Comptrol at Your Fingertips

Imagine the touch of a key providing a manager with control of his business. We at Compu-Share call such control "comptrol" and offer it to you in our "Business Comptrol Series" of VAX accounting software. Now you can design your own financial statements showing virtually any comparison you might want; project your cash requirements for the next 90 days; analyze which vendor has the best delivery and terms record; or compare each of your division's profits over the last three quarters. The Business Comptrol Series does all this and much more. After all, the Series has been built on the principle that a computer system should afford you


control of your company-rather than the computer controlling you. Our software is fully interactive, checking for mistakes, providing information, and updating files instantaneously. Our customer service department is just as responsive, giving you the help you need, when you need it. Thorough training services equip your personnel to easily handle the system. Isn't it time you took "Comptrol"? Join the hundreds of other companies who have upgraded to the Compu-Share Business Comptrol Series, which includes GL, AP, PO, PR, AR, OE, IC, and FA. Call today to speak with one of our consultants. Comptrol is right at your fingertips!

Visit us at DEXPO/Spring—Booth #1134



(**806**) **794-1400** 5214 68th Street Lubbock, Texas 79424

#### VMS SOFTWARE DEVELOPERS



# STEAL SALES BACK from PC SOFTWARE

Do you lose sales to small departments on large VAXes? Do you have trouble collecting license fees when customers upgrade their hardware so it will handle more users? Can your customers with a VAX Cluster access your software from many CPU's while paying for only one?

Box Office is the product that solves licensing problems for VMS developers. With Box Office you license your software by the number of users. Unlike other schemes for charging by user Box Office is never confused by a system crash or an improperly exited image and Box Office operates Cluster-wide.

So call for more information on Box Office today and take that first step toward producing more revenue for your company.



1335 Acacia Street Fullerton, CA 92631

714-956-9159

CIRCLE 396 ON READER CARD

# annual direct

0

From the boss

To: Marketing Stage Since we're in the DEC
Market, we can't afford to
Digital annual Directory

This year! Call Kirk Phillips @ 714-632-6924 ext 20 Closing date may 26, 1988

SUPPORT SERVICES
AND PUBLICATIONS

APPLILION

CABLES, FURNITURE, AND MISCELLANEOUS

AND ENGLUSO.

MORE THAN 4,900 PRODUCTS

THE DIGITAL ANNUAL DIRECTORY.®

WHERE DEC® BUYERS AND SELLERS MEET... WHEN THEY BOTH MEAN BUSINESS

SELDIN PUBLISHING • 1061 S. MELROSE, PLACENTIA, CA 92670 • 1-800-247-7930

\*DEC is the trademark of the Digital Equipment Corp. The DIGITAL ANNUAL DIRECTORY is a trademark of Seldin Publishing Inc.

#### PRODUCT NEWS

connection fails, the EM-2400 is immediately kicked into action by the next call request from the Pad, and then a dial connection is established and data transfer takes place over the dial backup line; no operator intervention is required and the operation is completely transparent to the connected users; in a packet switched data network environment, it provides out-dial capability, wherein, on receipt of the call, the EM-2410 automatically dials out to the remote user and establishes an X.25 session; \$845; avail-

Emucom Inc., 25 Industrial Ave., Chelmsford, MA 01824, 617-256-9871.

Circle No. 291

#### **Fiber Optic Channel Extenders**

FL2000 (up to 2000 meters), FL5000 (up to 5000 meters); fiber optic channel extenders attach control units, switching units, and channelto-channel adapters to byte and block multiplexer channels of IBM and IBM plugcompatible processors; both units come in two models: Standard Performance (SP) model features approximately 43 Kbytes per second at a distance of two kilometers and 60 Kbytes per second at one kilometer, and High-Performance (HP) model features 1.4 Mbytes per second (11.2 Mbps); \$17,500-\$44,500.

Network Systems Corp., 7600 Boone Ave. N., Minneapolis, MN 55428,

612-424-4888. Circle No. 292

#### Multibus for UNIX System V. 3

NP322; Multibus network protocol processor for the UNIX System V. 3 environment provides a full set of tools for TCP/IP processing; comprised of an 80136 microprocessor, 82586 LAN coprocessor, and 512 Kbytes of resident RAM on a single-slot Multibus I interface card; acts as an intelligent, high-performance front-end processor by incorporating all of the TCP/IP functions on the card.

NP322 fully supports Streams and AT&T's Remote File Sharing features for UNIX System V. 3, as well as Telnet, FTP, and R-utilities network services; includes a C-callable socket interface library that allows users to port and develop network applications under Berkeley 4.2; \$2.190; available now.

Micom-Interlan, 155 Swanson Rd., Boxborough, MA 01719, 617-263-9929.

Circle No. 293

#### Statistical Multiplexer Networking

SPL Hub; allows multiple SPL multiplexers to share a single communications line and is available in two-, four-, and six-port versions; remote "Hub" sites can be star or inline configurations; synchronous or asynchronous modems can be used on the tail circuits behind the remote Hub; remote setup of SPL multiplexers is supported through remote Hub locations; \$1,095.

Data Comm for Business, 807 Pioneer, Champaign, IL 61820, 800-637-1127 or 217-352-3207 in IL.


Circle No. 294

#### Graphics

#### **Graphics Software**

Adobe Illustrator 88; PostScript-based product assists both the professional and the novice artist in producing high-quality drawings; features a free-hand drawing tool; new features include color, a blending (or interpolation) tool, resolution-independent pattern fills, and masking; creates onscreen color images and color separations for output to a PostScript typesetter.

The Adobe Illustrator 88 blending tool allows the user to dynamically create effects such as highlighting, contouring, airbrushing, and shading, and can also be used to blend (or interpolate) shapes and line weights; pattern-fill feature provides the user with the ability to create PostScript patterns; masking tool enables the user to create



#### PRODUCT NEWS

a window of any desired shape and whatever design is behind it will show through; \$495; available now.

Adobe Systems Inc., P.O. Box 7900, Mountain View, CA 94039, 415-961-4400.

Circle No. 295

#### **Systems Security, Power** Conditioners/Supplies

#### **Power Protection Equipment**

PurePowrII, PowrTap, FerroPowr, PowrShield, SuperShield, PowrShare, Powr-PowrConverter: Watch.

PurePowrII is a solid-state power line conditioner that offers ±1% regulation over a +10 to -20% input range of nominal output with 97% efficiency; power ratings range from 5 to 50 kVA, single phase, and 7.5 to 1000 kVA. three phase, at all standard line voltages to 600 volts; features easily adjustable output voltages.

PowrTap is a solid-state power line conditioner that offers high speed, high efficiency, and low distortion for applications that don't require regulation any tighter

than 5% -3% accuracy is available as an option.

FerroPowr is a line of ferroresonant power conditioners; PowrShield and Super-Shield are shielded isolation transformers for applications where noise reduction is more important than regulation: PowrShare is a line of power distribution centers; PowrWatch is a comprehensive power center system status monitor and PowrConverter is a line of solidstate 400/415 Hz frequency converters.

Rapid Power Technolo-

gies Inc., Graysbridge Rd., Brookfield, CT 06804. 203-775-0411. Circle No. 296

#### Track User Access

Box Office; tracks the number of people using a software application program and prevents user access beyond a predetermined limit set by the software developer; is an external subroutine that works with any programming language supported by VMS: continues to operate correctly even if the program being protected crashes or is interrupted; is totally transparent to the user and can be easily incorporated into existing programs; controls program access across a VAXcluster network.

Box Office eliminates cluster piracy by preventing software from being copied repeatedly to the various CPUs on the cluster; addresses problem of collecting upgrade fees when users advance to larger CPUs because software developers can charge users only for software used; \$695.

Owen + Davis Systems. 3100 Airway Ave., Ste. 116. Costa Mesa, CA 92626, 714-540-8878. Circle No. 297

#### Failed H7100 Trade-Ins Accepted

Marway will accept failed DEC H7100 VAX 11/780 power supplies as trade-ins on its MPS 7100 replacement supply; substantial price reduction is available; 7100s are available now.


Marway Products Inc., 311 N. Clara St., Santa Ana, CA 92703. Circle No. 298

#### **UPS for Multiple Microcomputers**

Lifeline II; uninterruptible power system (UPS) features pulse width modulated technology for a quiet, reliable, efficient UPS; provides battery back-up for up to 25 minutes and has a built-in power conditioner delivering filtered, regulated AC sine wave power at all times-

# Andromeda's Winning Pair

- Controls 2 SMD Drives
- 25 Mbit/sec Data Rate



- Controls 7 EDSI Drives
- Controls 3 RX50/33 Drives
- 25 Mbit/sec Data Rate

- 1 MB Cache
- · Adaptive Readahead
- User Service Port
- Field Upgradable Microcode
- 16 MB Cache Expansion Board
- Dual Porting

If sheer, flat-out performance is what you are looking for, have we got a deal for you! Under typical system conditions Andromeda's cache controllers experience hit rates of over 80 percent. This means that, using either the ESDC or the SMDC, seek time and rotational latency are reduced to ZERO over 80 percent of the time. Thus typical disk accesses are up to FOUR TIMES faster.

Caching technology isn't the only area where Andromeda is setting new standards. The on board access port provides extensive disk diagnostics, a real time cache performance monitor and allows customer to upgrade controller microcode via modem. Thus, more advanced cache algorithms as they are developed by Andromeda's engineers are only a phone call away.



digital review TARGET AWARDS

9000 Eton Avenue, Canoga Park, California 91304 U.S.A. (818) 709-7600 • TWX-910-494-1248

**CIRCLE 395 ON READER CARD** 

# FILL THIS CABINET WITH A MICROVAX II

AND 2.88
GIGABYTES

# WITH ROOM TO SPARE

	DISK DRIVES W/CONTROLLERS	RAM	PORTS
POWER II			
STANDARD SYSTEM	173 MEGABYTES	5 MEGABYTES	8
EXPANDED SYSTEM	692 MEGABYTES	17 MEGABYTES	64
POWER IV			
STANDARD SYSTEM	380 MEGABYTES	9 MEGABYTES	16
EXPANDED SYSTEM	1.52 GIGABYTES	17 MEGABYTES	64
POWER VI			
STANDARD SYSTEM	720 MEGABYTES	17 MEGABYTES	32
EXPANDED SYSTEM	2.88 GIGABYTES	17 MEGABYTES	64

714 • 632 • 6986 FAX 714 • 632 • 9248



## **DATALEASE HAS THE SPACE**

Imagine your MicroVAX II System in a file cabinet size configuration with more capacity and capability than offered by DEC and at a much, much lower price.

Each DATALEASE power system comes complete with a MicroVAX II central processing unit, BA23 enclosure, 95 megabyte Tape Cartridge and a 24"H  $\times$  17"W  $\times$  27"D cabinet.

MicroVAX, PDP and DEC are trademarks of Digital Equipment Corp.



THE CASH CONSERVATION COMPANY

DATALEASE SYSTEMS & FINANCIAL • 1061 SOUTH MELROSE AVE • PLACENTIA, CA 92670

DISK DRIVES • TAPE DRIVES • SUBSYSTEMS • CONTROLLERS • MODEMS VIDEO TERMINALS • ADD-IN MEMORY • PRINTERS • LASER PRINTERS

# CHAMPAGNE AND **CAVIAR** FAST FOOD

BUDGET

A RENTAL **OR LEASE PROGRAM DESIGNED FOR DEC USERS** 

## DATALEASE HAS THE MENU

#### **APPETIZERS**

- ☐ Freedom to Upgrade
- ☐ Try Before You Buy
- □ 100% Financing
- Preserve Credit Lines
- ☐ Protect Against Obsolescence
- □ Lease Back Arrangements
- ☐ 90 day to 60 month Terms
- Credit Toward Purchase
- **Extended Warranties**

714 • 632 • 6986 FAX 714 • 632 • 9248

#### **ENTREES**

- DEC RA81CA and A.A.
- ☐ Disk Drives & Subsystems
- ☐ Tape Drives & Subsystems
- ☐ Esprit & Lanpar **Terminals**
- ☐ Xerox. Printronix & **Data Products Printers**
- Clearpoint & National Semiconducter Memory
- ☐ Emulex, Dilog & Spectralogic Controllers

VAX, PDP and DEC are trademarks of Digital Equipment Corp.



THE CASH CONSERVATION COMPANY

DATALEASE SYSTEMS & FINANCIAL • 1061 SOUTH MELROSE AVE • PLACENTIA, CA 92670

DISK DRIVES • TAPE DRIVES • SUBSYSTEMS **CONTROLLERS** • **ADD-IN MEMORY VIDEO TERMINALS LASER PRINTERS** 

#### PRODUCT NEWS

Lifeline II is always on-line; capacity is 1000W.

Lifeline II features battery charge status and output power status displays and alarms; internal batteries are maintenance free; additional exterior batteries provide longer run times; 28 x 10 x 22 in.; \$2,780.

ICS Inc., Electro-Pac Division, 520 Interstate Rd., Addison, IL 60101, 312-543-6200.

Circle No. 299

and built-in utilities.

C Optimizing Compiler V. 5.1 \$450; Macro Assembler V. 5.1 \$150; BASIC Compiler V. 6.0 \$295; FORTRAN Optimizing Compiler V. 4.1 \$450; Pascal Compiler V. 4.0 \$300; all available now.

Microsoft Corp., 16011 N.E. 36th Way, P.O. Box 97017, Redmond, WA 98073-9717, 206-882-8080.

Circle No. 258

#### Disk Defragmenter For VAXstation 8000

Diskeeper; on-line disk defragmenter keeps VAXstation 8000 disks from becoming fragmented and impacting processing capabilities; eliminates the fragmentation of files to allow data to be read at maximum speed while also grouping free space at the front of the disk for efficient and contiguous creation

of new files; \$249-\$3,250.

Executive Software Inc., 3131 Foothill Blvd., Ste. F, La Crescenta, CA 91214-2699, 800-346-4707 or 818-249-4707 in CA. Circle No. 301

#### File Compression/Expansion

FCX V. 1.0; file compression/expansion utility for use in VAX/VMS environments streamlines file-transfer operations; can substantially

#### **Systems Software**

**Language Family** 

Microsoft C Optimizing Compiler V. 5.1, Macro Assembler V. 5.1, BASIC Compiler V. 6.0, FORTRAN Optimizing Compiler V. 4.1, and Pascal Compiler V. 4.0; include the Microsoft Editor, CodeView, data browsing, and math libraries; support inter-language calling and very large program development in OS/2 environments.

C Optimizing Compiler V. 5.1 supports creation of dynamic link libraries and multi-thread, multiprocess applications under OS/2; includes in-line code generation for commonly used functions, removal of invariant code from loops, automatic register allocation within loops, and constant folding.

Macro Assembler V. 5.1 is 15% faster than V. 5.0; fully supports the 80386/387 instruction set and 80386 segmentation; interface to high-level languages has been simplified.

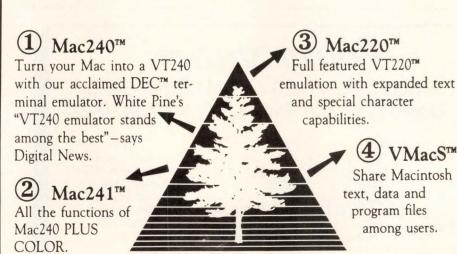
BASIC Compiler V. 6.0 offers customizable runtime libraries, selective runtime library linking, user-defined event trapping, and intermodule error handling.

FORTRAN Optimizing Compiler V. 4.1 is GSA-certified as being an error-free implementation of ANSI 77 FORTRAN; offers full OS/2 support, code optimization identical to that of Microsoft C, inter-language calling, and memory model support.

Pascal Compiler V. 4.0 features full OS/2 support, very large program support,

# "VAX-to-the-Macs" Specialists—With A Respected Family Tree!

White Pine Software offers a complete family of products for total two-way Macintosh™/VAX™ communication: text, graphics, file transfers and program access.



# WHITE PINE SOFTWARE

**5** Reggie<sup>™</sup> – Convert MacPaint<sup>™</sup>, MacDraw<sup>™</sup>, and Clipboard<sup>™</sup> images into ReGIS<sup>™</sup> or SIXEL<sup>™</sup> formats.

CALL (603) 886-9050 for your desktop communication solutions.

Mac240, VMacs, and Reggie are trademarks of White Pine Software, Inc., DEC, VT, VAX, are trademarks of Digital Equipment Corporation; MacDraw, MacPaint, and Clipboard are trademarks of Apple Computer, Inc.; Macintosh is a trademark licensed to Apple Computer, Inc.

Give yourself A

VAX/VMS

#### SITE MANAGEMENT

Regain control of your single VAX, VAX cluster or network. Let our fully integrated, distributed management system streamline, automate and simplify your operations.

ACT - Usage Accounting and Chargeback **SCHEDULE** - Automated Job Initiator PROJECT - Control and Accounting ARCHIVE-2000 - File Manager

MEDIA - Tape/Disk Librarian VAULT - Saveset Manager

Prices from \$900, available for MicroVAX through VAX 8800.



STRUCTURAL INC ENGINEERS, INC.

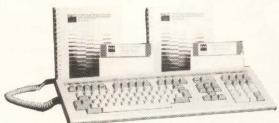
P.O. Box 241740 Los Angeles, CA 90024-1740, USA Telephone (213)837-8339 TXW 910-340-6449 (ISE LA) TLX 322616 (ISE LA UW)

**CIRCLE 375 ON READER CARD** 

MicroVAX, VAX/VMS trademarks of Digital Equipment Corp.

# Power Station

A Complete VT220 / VT241 Work Station Upgrade for the IBM PC/XT/AT and PS/2



"Now true 800 pixel wide VT241 display and support for VMS Services for MS-DOS.'

VT240 style keyboard and ZSTEM VT240 Emulation Software Optional WPS labelled keys (GOLD KEY MODEL) add \$30.

ZSTEM pe<sup>m</sup> - VT240 Emulator Emulation Software only. \$295 VT240/241 Emulation Software with all the features of ZSTEM VT220 plus ZSTEM 4014, sixel and ReGIS graphics.

PowerStation™ 220

VT220 style keyboard and ZSTEM VT220 Emulation Software Optional WPS labelled keys (GOLD KEY MODEL) add \$30.

ZSTEMpc™-VT220 Emulator Emulation Software only. \$150
All the features of ZSTEM VT100 plus 8-bit mode, downloadable fonts, user defined keys, full national/multi-national modes. Extended macros/script language. True 132 columns on Hercules, VGAs, Super EGAs, and standard EGAs using the EGAmate option. 128 columns on CGAs. 43 line support on EGAs. Enhanced keyboard support. Ungermann Bass Net/One and VMS Services for MS-DOS support.

EGAmate<sup>13</sup> Daughterboard option for 132 columns and true 800 pixel wide ReGIS display on standard EGA adapters.

Keyboard adapter cable for PS200 on PS/2 systems.

ZSTEMpc™-4014 Emulator
Use with ZSTEM VT100, VT220, or stand-alone. Interactive zoom and pan. Save/recall images from disk. Keypad, mouse, digitizer, printer, plotter, and TIFF support. 4100 color and line style color mapping. 640 x 400 and 640 x 480 on some adapter/monitors.

ZSTEMpc™-VT100 Emulator High performance COLOR VT100. True double high/wide, smooth scrolling. ISO and attribute mapped color. XMODEM and KERMIT, softkey/MAC-ROS, DOS access.

**KEA Systems Ltd.**#412 - 2150 West Broadway, Vancouver, B.C. Canada V6K 4L9
Telephone (604) 732-7411 Telex 04-352848 VCR Fax (604) 732-0715 Order Toll Free (800) 663-8702
30 day money back guarantee AMEX/MC/VIS

CIRCLE 431 ON READER CARD

#### PRODUCT NEWS

reduce the time and cost normally required to transfer files over local and wide area networks, as well as save disk space; permits one or more files of any type or size to be compressed into a single file, with space savings ranging from 30-70%; files can then be selectively expanded from the compressed format file to their original size; file transfers can be accomplished faster and at less cost by compressing at the sending node. transferring the compressed format file, and then expanding at the receiving node; multiple file transfers can be accomplished in a single transfer operation, resulting in reduced network traffic.

FCX supports compression and expansion of directories and directory trees, file selection by type and date, preservation of file characteristics and protection information, and full use of wild cards; available now.

Innovative Computer Systems Inc., 72 Crooked Ln., Cherry Hill, NJ 08034. 609-779-1422. Circle No. 302

#### **Applications Software**

#### dBase Clarified

Clear for dBase, V. 1.0; produces high-quality system documentation and clarifies the logic of dBase programs and applications; reads the source code of any dBase application and instantly produces the system tree chart, program flow charts, and formatted source listings; flow and tree charts can be output to a printer, screen, or file; automatically calculates the spacing, number of pages (or screens) required, and the placement of symbols for the flow chart; output to the screen uses a WYSIWYG approach; flow chart screen output is interactive.

Clear for dBase, V. 1.0 features powerful hardcopy controls, including background printing and optional HP LaserJet printing capabilities, and an option to run any DOS command; \$99.95+.

Clear Software Inc., 637 Washington St., Ste. 204, Brookline, MA 02146, 617-232-4720. Circle No. 303

#### IBM/DEC Connectivity

#### System/370 Linked to VAX

Enhanced FastPath; control unit can now connect an IBM System/370 simultaneously to a TCP/IP network, as well as to either a DEC VAX, a MAP/OSI network, a custom Ethernet network, or ASCII devices; connection to the VAX is through the highspeed DR11W/DRB32W interface; \$35,000-\$90,000.

Intel Corp., 3065 Bowers Ave., P.O. Box 58065, Santa Clara, CA 95052-8065.

Circle No. 304

#### Software Links VAX/MicroVAX To IBM DOS/VSE/Power

ezSNA/RJE; provides IBM 3777-4 SNA/RJE workstations functionality to VAX and MicroVAX systems; is a complete RJE subsystem for the VAX; uses standard DEC interface hardware; can operate on a single VAX system or, with its RJEnet option, provide RJE and file/transfer services to several VAX systems in a DECnet network and/or on a VAXcluster; MicroVAX 3000 and VAX \$7,500; MicroVAX II \$3,750.

Datanex Inc., P.O. Box 1728, Eugene, OR 97440, 503-687-2520. Circle No. 305

#### **Enhanced Community-DOS**

CommUnity-DOS V. 3; allows users to share computer resources, applications software, data, and peripherals on a DECnet Phase IV Ethernet network; enhancements include compatibility with DEC's VAX/VMS Services, File Access Listener (FAL), and support for Ultrix and RSX-11M computers on a DECnet Ethernet network: package including CommUnity-DOS software, media, and documentation, and an intelligent Ethernet controller is priced less than \$1,000.

Technology Concepts Inc., 40 Tall Pine Dr., Sudbury, MA 01776, 617-443-7311.

Circle No. 306

# Before anyone promises you the moon, take a good look at Saturn.

You'll see PDP and VAX software, plus excellent service to back it up.

- SATURN-CALC
   SATURN BASE
- SATURN-GRAPHSATURN-WP



We're so sure you'll want to see our software for yourself, we offer a program called Try-N-Buy.

**Try** thirty days of Saturn software and technical support. Try thirty days of working with us to solve your problem.

Buy, confident you have the best software for your DEC computer.

Let us show you how Saturn software and Saturn people can make the difference. Call 612-944-2452, ext. 121.



6875 Washington Avenue South • Minneapolis, MN 55435

Phone: 612-944-2452 • Telex: 290322 • FAX: 612-944-2503

**CIRCLE 388 ON READER CARD** 

Far-Reaching Solutions With Down-to-Earth Support



- ESDI Rev F drive interface
- High speed data transfer 17 Mbits/sec
- Dual access Command Packet Memory
- 64 Kbyte data buffer dual ported
- Command chaining without limitation
- LED display for RUN, HALT, FAIL
- Format soft/fixed sector
- FCC 32 bit

FOR MORE INFORMATION CALL (800) 233-1837 In Calif. (714) 261-8811

# NISSHO

17310 Red Hill Avenue, Suite 200, Irvine, California 92714 FAX (714) 261-8819, TLX 181-308

**CIRCLE 399 ON READER CARD** 

# IN THE QUEUE

The following products have been received by *Hardcopy* for review or HOW evaluation.

Access Technology Inc.

South Natick, MA Product: 20/20 Status: At review

Adobe Systems Inc. Mountain View, CA

Products: Adobe Type Library for IBM (1—Palatino, 9—ITC Garamond, 15—Trump Mediaeval); Adobe Type

Library for Macintosh (Newsletters, Publishing Pack 1); Adobe Illustrator

for Macintosh

Status: In HC/WG Lab

Aldus Corp. Seattle, WA

Product: Pagemaker for Mac Status: In HC/WG Lab

CIE Systems Irvine, CA

Product: CI-2500 Dot-Matrix Printer

Status: At review

Data Technology Corp.

Santa Clara, CA

**Product:** Crystall Print VIII

Status: At review

**Golden Bow Systems** 

San Diego, CA

**Product: Vopt Disk Orgainzer** 

Status: At review

Jyacc Inc.

New York, NY

Product: Jam V. 3.1 Development

Environment
Status: At review

Lightgate

Oakland, CA

Products: Felix; Post-mouse

Status: At review

Meridian Software Systems Inc.

Laguna Hills, CA

**Product:** AdaVantage Compiler

Status: At review

Microsoft Corp.

Redmond, WA

Products: Microsoft Works for IBM

PC; Microsoft Pageview Status: At review

Modgraph Inc.

Burlington, MA

Product: GX-2000 Graphics Terminal

Status: At review

Monolithic Systems Inc.

Englewood, CO

Products: 386 Motherboard; Memory

board; Multiport board Status: In HC/WG Lab

**Procyon Computer Systems** 

Torrance, CA

**Product:** Star Draw for VAX **Status:** In HC/WG Lab

Rational Systems Inc.

Natick, MA

Product: Instant C/16m for IBM PC

Status: At review

The Santa Cruz Operation

Santa Cruz, CA
Product: SCO Xenix OS

Status: At review

Soricon Corp. Boulder, CO

Product: Datasweep 1 PC Scanner

Status: At review

Techpower Inc. Santa Ana, CA

Products: Everex System; System 1800

Status: In HC/WG Lab

**Traveling Software** 

Bothell, WA

Products: LapLink Plus; Desklink

Communication Software

Status: At review

**VM Personal Computing** 

Danbury, CT

Products: Beyond.BAT; Relay Gold

Status: At review

White Crane Systems

Norcross, GA

**Product:** The Brooklyn Bridge Communications Program

Status: At review

# MRI COMPUTERS Dresents:

# A FOUR STAR PERFORMANCE!

USI/HSR

PEP-11

**PEP-70** 

CACHE-

NOW ADDEADING AT SELECTIVE SITES NEAD YOU

Including users such as: AT&T, Bell Labs, E.I. Dupont, Ford Aerospace, General Dynamics, NASA and many, many others...

# PERFORMANCE ENHANCEMENT PRODUCTS FOR DEC VAX AND PDP11 SYSTEMS

#### USI/HSR

(UNIBUS Segment Isolator / High Speed Repeater)

The USI/HSR was specifically designed to allow maximum UNIBUS utilization and freedom in system configurations. The unit is totally transparent to system operation and requires no hardware or software changes.

As a UNIBUS Segment Isolator, the Unit electronically breaks the bus into smaller segments, thus enhancing the reliability of UNIBUS transfers. The unit will virtually eliminate TRAP 4, UNIBUS TIME-OUTS and VECTOR 0 Interrupts. And as a High Speed Repeater, this 25 nanosecond device allows your UNIBUS to run as fast as your CPU and memory can push it. Installation is "Plug and Play". Unplug an M920 or M9202 and plug in a USI/HSR.

Now you can...

- Add a second UDA50 to your existing UNIBUS.
- Add up to 60 units of DC load.
- Eliminate the need for additional UNIBUS Adapters (DW7XX-XX).
- Plan a migration to new CPU technology with the UNIBUS devices you now own.

#### PEP-11

(The PDP-11 Performance Enhancement Package)

This performance package consists of an amazing new 5ns UFUM (ULTRA FAST UNIBUS MEMORY) and a USI/HSR (UNIBUS SEGMENT ISOLATOR/HIGH SPEED REPEATER). Your PDP-11/24, 11/34 and 11/44 systems now have growth potential beyond all expectations.

If you are using older DEC UNIBUS Systems such as PDP 11/40, 11/45, 11/50, 11/55, or 11/60 you can easily double or perhaps triple your system throughput.

The memory comes in either 1/4 or 1 mb static ram arrays on a single board. It directly replaces the memory now in the system.

The upgrade is simply "plug and play", while the associated costs are only a fraction of replacing your current system with a new one. There is no need to retrain your people, renovate your computer room or rebuild your files.

#### **PEP-70**

(The PDP 11/70 Performance Enhancement Package)

This package consists of a new static ram, 2 or 4 mb memory board with a 15 nanosecond access time and complete read or write cycle time between 100 and 200 nanoseconds.

The PEP-70 increases CPU and Bus throughput, thus allowing a previously CPU bound system to have the same User Response as a lightly loaded system. The additional UNI-BUS bandwidth allows you to increase I/O capacity, I/O transfer rates, and User loads. System performance has increased by factors of 25%-45% at various RSTS user sites.

The PEP-70, when installed, is fully compatible with present hardware and operating system software. Installation is a simple process with minimum system down time.

The new memory board directly replaces the DEC MK11-B, C or MJ11 style memory. It is physically plugged into slot 19 in the 11/70 CPU backplane. This elminates the need for the entire MK11 memory cabinet, thus reducing CPU footprint by 50%.

#### CACHE-70

(PDP 11/70 Hyper-Cache)

This two board set directly replaces the DEC Cache Control and DATA PATH modules (M8142 and M8145 respectively). It allows you to fully utilize the efficiency and speed of the PEP-70.

The Cache-70 reduces the time required for memory bus overhead handling required by previous PDP 11/70 memories.

This adds a new dimension of speed over the PEP-70 by a factor of 15-25%.



Write or call for information

MRI COMPUTERS

1520 N.W. 65th Avenue, Suite 2 Ft. Lauderdale, FL 33313

800-992-6340

FL. 305/587-7464 CIRCLE 372 ON READER CARD

DEC, PDP-11, VAX, RSTS and UNIBUS are registered trademarks of Digital Equipment Corp. USI/HSR is a registered trademark of Setasi Research and

Development.

UFUM & PEP-70 is a registered trademark of Digital Data Systems, Inc.

#### MINI MART

# **VAX° RENTALS**

#### MICROVAX II **VAX 700 SERIES VAX 8000 SERIES Systems & Peripherals**

- Fast Turnaround
- · Dependable Products
- · Upgrade/Add-On Flexibility
- Purchase Option Available

3 Months • 6 Months • 12 Months

#### **BROOKVALE ASSOCIATES**

do Digital Dealers Association

EAST COAST (516) 273-7777 (206) 392-9878

WEST COAST

CIRCLE 475 ON READER CARD

## Tape Share™ Tape Drive Tape Drive(s) Tape Share?

Easily connect several CPUs to 1 tape drive. Or several tape drives. Please call for our brochure.

(415) 969 - 5109



67 EAST EVELYN AVE. ASSOCIATES inc.

**CIRCLE 402 ON READER CARD** 

#### miniMAX<sup>TM</sup>

Data Storage Subsystem Minimal size with Maximum

2.3 Gigabytes

capacity using 5.25" devices

- · Compatible with Q-bus, Unibus, PC-bus
- VMS, UNIX, PS-DOS, RSTS Systems supported
- Rewrittable / Removable Magnetic Media

415-969-5109



67 EAST EVELYN AVE MT. VIEW. CA 94041 ASSOCHATES

**CIRCLE 439 ON READER CARD DEC LASER** 

**PRINTER OWNERS** 

**SAVE 50%** 

ON TONER SUPPLY KITS

Compatible with RICOH ENGINE Laser Printers: DEC LN03, AST,

WANG, TI, QMS, UNISYS, Etc.

Replacement Part # 5379-19

#### Announcing a Breakthrough In Computer Power Protection.

Spikes, sags, surges, noise, brownouts and blackouts cause downtime, lost data, increased service costs and shortened computer life

Eliminate these power problems and save money with a Best uninterruptible power system (UPS). We're the largest manufacturer in the world. Call or send for our new free catalog

Best Power Technology, Inc.

Necedah, Wisconsin 54646 U.S.A. (800) 356-5794, Ext. 3235 Wis. (608) 565-7200, Ext. 3235

# HONEY OF A DEC

4A-FP 785-AA										. \$5,500
4A-KA85-AA .										. CALL
4A-KA86-AA .										. CALL
4A-KA88-AA .				,						. CALL
4A-KA865-AA										. CALL
861-UP/AA										\$59,000
KA820-AA										\$15,000
L0111										. \$4,900
VAX 11/785 MC	)	I	J	L	E	S				CALL

**BUY-SELL-TRADE-EXCHANGE Immediate Delivery** 

(617) 275-6800 Louisiana Branch 800-331-6140 In Louisiana (504) 641-6140 FAX 617-275-6873

**CIRCLE 403 ON READER CARD** 

(Toner Kit 80). Price per Kit: \$57.40, Case Price \$47.95.

 Quantity discounts available. \* Price Subject to Change

#### TONER

SERVICE COMPANY 2128 Dolman St. Louis, Missouri 63104 (314) 776-1155 • 800-88-TONER CIRCLE 440 ON READER CARD

SOLEAD

generates business and presentation graphics on your VT220 and compatibles without additional hardware!

- Pie charts Line graphs Bar charts\*
- Clustered bar charts\* Stacked
- Also outputs to file or printer \* Horizontally and Vertically
  - Histograms\* bar charts\* Micro-VAX® and VAX-11® \$795.
    - **VAX® 8000** \$1495

CALL (408) 734-9511

WILLIAM A. PEDERSEN AND ASSOCIATES 1037 N. FAIR OAKS AVE. • SUNNYVALE, CA 94089 VAX\* is a registered trademark of Digital Equipment Corporatio

**CIRCLE 477 ON READER CARD** 



Connect your VAXBI to a VME BUS and get over 5 MB/Sec of data transfer operating under VMS.

**DEXPO BOOTH 440** 

For more details contact:

AEON SYSTEMS INC.

P.O. BOX 10300

Albuquerque, NM 87184 **CIRCLE 404 ON** (505) 828-9120 READER CARD

BUY/SELL/RENT

wanted:

VAX Systems

also Fujitsu/Emulex CDC/Kennedy

Computer Group Industries

26941 Cabot Rd. #103

Laguna Hills, CA 92653 (714) 582-7511

CIRCLE 441 ON READER CARD



# DATALEASE MICROVAX II SYSTEMS

#### **POWER II**

CPU — Floating point — 95MB tape with controller — 5MB RAM memory — high speed 173MB disk drive with controller — 8 ports in world box enclosure

.....\$27,05000

#### **POWER IV**

Same as Power II with 9MB RAM memory and 38OMB drive

\$34,62000



# **OR HAVE IT YOUR WAY!!**

- We will configure any system the way YOU want it.
- When you expand we will buy your old system or you can keep what you have and upgrade using our stock of peripherals, CPU's, tapes, disks, and modules.
- All equipment is available to lease or rent, as well as for sale.
   Our low rates amaze you.

# SUPER SUMMER SALE

Please call or mail a quotation for the following equipment:

Name
Title
Company
Address
City
State
Ext.
Mail to: Datalease

P.O. Box 6086C Anaheim, CA 92806









**XEROX** 



PRENTICE

digital TOSHIBA



**MMIST** 

**Datalease** offers a full line of DEC and DEC compatible products. Each product is designed to be a price/performance leader. We provide products from DEC and the leading manufacturers of DEC compatible terminals, printers, DISK subsystems, tape subsystems, add-in memory and communications equipment.

**Datalease** offers flexible leasing and rental programs with attractive purchase options. CALL US FOR DETAILS!

#### RENT, LEASE OR BUY, THE OPTION IS YOURS

**Datalease** has provided both long term and short term rentals on DEC and DEC compatible equipment for the past 15 years to a growing list of satisfied users.



#### **CABINETS**

D	E	C
		_

D

H9612-AA 40" Cabinet w/power Controller ...... 355.00

#### COMMUNICATIONS

	Contract of the second of the second		688							THE REAL PROPERTY AND ADDRESS OF THE PERSON NAMED AND ADDRESS
E	<u>C</u> DL11-A									25.00
	DL11-W									115.00
	DLV11-FA									145.00
	DLV11-J	 								205.00
	DM11-BB	 								395.00
	DZ11-E	 			 					325.00
	DZVI1-C	 			 					195.00
	DZ11-DP									325.00
	DMF32-DP	 								795.00

### **DISK CONTROLLERS**

DEC	
RH11-AB	350.00
RH70-AA	225.00
RH780-AA	495.00
RL11	
RLV11	
RXV21	
RXV11	
UDA50	
EMULEX	
SC01-B3	200.00
SC02-CX	
IB01	
SC04-LX	
SC21-B1	
SC21-BM	
SC41-MS	
SC70-B2	
QD32	

# **Available Only from**



The Xerox 4045 Laser CP Model 50 offers unparalleled laser printing performance and versatility for office and data processing users of networked or standalone personal computers, and minicomputers or small business systems. The Model 50 combines the finest contemporary styling and convenience with the quiet, fast, high-resolution text and graphics printing that only laser technology can provide. And with the Model 50 come powerful features available on top-of-the-line Xerox laser printing systems, including wide compatibility, multiple emulation modes, and versatile communications capabilities.

Table Top

LASER COPIET\*

For the DEC User!

#### Output

- ☐ Print speed
- Up to 10 pages per minute
- ☐ Resolution
- 300 × 300 spots per inch, nominal for text
- 300 × 300 spots per inch, nominal for graphics (with Extended Memory Option)\*

\$3495<sup>00</sup>

plus options

\* OPTION

## **DISK DRIVES**

DEC	NEW	USED
RA81-AA	11,000	9,995
RA81-CA	11,900	10,995
RCD51		525.00
FUJITSU	NEW	USED
M2351	8,875	7,100
M2361	9.250	7.400

TOSHIBA	NEW
	 5,865

#### **TAPE DRIVES**

DEC										
TE16AA										915.00
TU58CX										495.00
TU58EX										295.00

CALL FOR OUR	CABLE	
SPECIALS		\$25.00

KENNEDY 110	5.00 NATIONAL NS23S 1350.00
9100 1195	5.00 NS23S 1350.00
9300 1595	5.00 NS630BB 995.00
M891 2995	5.00 NS70/75 95.00

## TAPE CONTROLLERS

EMULEX		-
TC01-P	 <b>595</b> .	UU

#### **MODEMS**

Prentice 2424/SA 2400 Baud . . 395.00

#### **MEMORY**

DE	== 00
	MS11KE /5.UU
	MS11KD 150.00
	MS11MB 75.00
	MS780-DA 50.00
	MS820-AA 1295.00
	MSV11-DK 100.00
	MSV11-PL 150.00

## **MISCELLANEOUS**

DE	KE44-A		595.00
	KT24	. 2	205.00
	KW11P	. (	695.00
	KY11LB		
	KW11L		
	M9302		
	M9312		95.00

714-632-6986

# **BUY - RENT - LEASE**

#### **ESPRIT TERMINALS**

#### **OPUS 220:**

Express Windows 14" Flat Screen VT220 Compatible.

\$450

OPUS 3n1:

Enhanced connectivity through ASCII, ANSI & PC-term emulations, dual port technology and unique all-in-one keyboard,

2 programmable status/message lines. VT220 compatible......\$

Every OPUS is backed by the industry's first and only FREE 24-HOUR REPLACEMENT.

#### **TERMINALS**

FALCO	
F500-B/W	295.00
F500-Amber	
F500-Green	295.00
Fame II	105 00

## LANPAR

#### **VISION II-4250**

High impact,  $800 \times 360$  resolution Regis and Tektronix graphics, VT220 compatible. **995.00** 

#### **PRINTERS**

LA12-A	300.00
LA12-C	100.00
LA100-PC	
LA75-CA	650.00
DATA SOUTH	350.00
PP1 (80 col)	CALL
PP2 (157 col)	

#### **PRINTER OPTIONS**

ום	EC	
-	LA 12X-AL LA 120 20MA Option	55.00
	LA 12X RL	75.00
	LA 10X ET LA 210 IBM Int.	90.00
	LA 10X FL	40.00



If You Don't Find It Here CALL US!

714-632-6986 FAX: 714-632-9248

CIRCLE 405 ON READER CARD



"Hi! I'm Maggie Connelly, a purchasing manager at Midwest Systems. Please accept my 'invitation' to call us about purchasing your used or new DEC Equipment.

I think you'll be glad you called us, and for two very good reasons. The first, is that



"We'll pay you CASH for your unneeded DEC equipment"

we are active buyers... not shoppers. We buy well over 5,000 DEC products every month and are rated as the nation's largest purchaser of DEC equipment. The second reason is simple. We buy both individual DEC products and complete systems ... and make immediate cash payment.

During the nine years that I've been at Midwest, we've helped thousands of people and companies who were faced with the task of selling their unneeded DEC equipment. I'm sure that you'll also enjoy working with us and our 16 very courteous and helpful buyers."



2800 Southcross Drive West, Burnsville, MN 55337

DEC is a registered trademark of Digital Equipment Corporation.

Please accept our invitation... Call us today on our toll-free number: 1-800-328-7000, ext. 9904. (In Minnesota, call 1-612-894-4020). We look forward to talking with you

Maggie Connelly

**CIRCLE 442 ON READER CARD** 

We St Now!

#### **DIGITAL SYSTEMS**

LSI - PDP11 - VAX - BI

VAX 8550

VAX 8350

VAX 8200

VAX 11/785

VAX 11/780

VAX 11/750

Micro VAX II

CPU's - Options - Parts

BUY SELL • LEASE

#### **SPECIALS**

Disk & Tape Drives

RA81-AA 456MB . .8,995°° RA60-AA 205 MB 11,500°°

Communications

\*DEQNA-M ..... 2200°° \*DHUII-M . . . . . . . . 2850°°

Networking

\*DELNI-AA . . . . . . . . 1250°°

\*DSRVB-AA . . . . . . . 3350°°

\*NEW EQUIPMENT

# Clayton Computer Systems

271 Opportunity Street, Suite I Sacramento, California 95838 CIRCLE 479 ON READER CARD

(916) 925-5727

FAX: 916-925-7340

#### **FUJITSU PRODUCTS**

M2246E 171MB 51/4" . . 795°°

\*M2333K 337MB 8" . . 3495°°

\*M2344K 690MB 8" . . 6995°°

M2351A 474MB . . . . 5295°°

\*M2351A 474MB . . . . 7595°°

\*M2361A 690MB 101/2" 8450°°

\*M2372 824MB 8" . . . 7550°°

\*NEW EQUIPMENT

Controllers, Expansion Boxes & Subsystems Also Available

All Equipment Subject To Prior Sale





**COMPUTERS & PERIPHERALS** IN STOCK PROMPT DELIVERY

**NEW & USED** 

SYSTEMS • MODULES PERIPHERALS VAX • Q-BUS UNIBUS

COMPETITVE PRICING - CALL TODAY

617-547-4005 • 800-892-9230

FAX (617) 354-1417 TELEX 374-8460

**LET US QUOTE YOU** ON ALL OF YOUR DEC NEEDS OF DIGITAL DEALERS ASSOCIATION



# & Sons inc.

139 HAMPSHIRE ST., CAMBRIDGE, MASSACHUSETTS 02139 U.S.A.

**CIRCLE 480 ON READER CARD** 

VAX • UNIBUS • Q-BUS BUYING • LEASING • SELLING

CALL 305-771-7600

To DEC Users

Subscription to "DEC-BEST DEALS" our quarterly catalog packed with hundreds of great values on DEC equipment from small options to full systems, Q-BUS through VAX.

Call today for your copy--or mark your business card "BEST DEALS" and mail today.

CIRCLE 407 ON READER CARD

**Cataware** 1500 Northwest 62nd Street Suite 512

Fort Lauderdale, FL 33309 Telephone 305/771-7600

Dealers in computer equipment since 1974.

# **PUBLIC NOTICE!!** BOSTON BOARDS & SYSTEMS, INC.



8 Systems 55 Rear Main Street, Kingston, MA 02364

617-585-7777

Boston Boards

Our Guarantee Is Our Reputation!!

Systems

SPECIAL

VAX 11/780 XA-AE FCC

\$18,900

MICROVAX II

Systems & Peripherals

8000 SERIES

Systems

Peripherals

WE ALSO BUY NEW & USED **EXCESS \*DEC INVENTORY** 







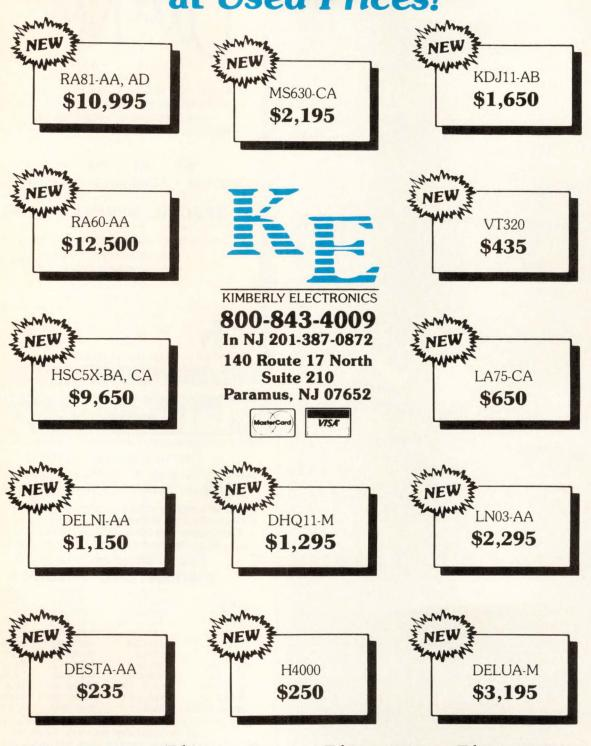


National Semiconductor

FAX #617-747-6255 Telex #920038BBS

**CIRCLE 443 ON READER CARD** Digital is a registered trademark of Digital Equipment Corporation

# Imagine Buying New Equipment at Used Prices!



Call Kimberly where what you imagine can become a reality!

DEC and VAX are Trademarks of Digital Equipment Corp.

#### California Boards—A Reliable Source For Buying And Selling DEC Equipment.

California Boards is one of the largest distributors of new and refurbished secondary and aftermarket equipment—our customers rely on our huge inventory of options, upgrades, terminals, modems, modules, spare kits and other hardware.

California Boards is one of the nation's largest buyers of used systems and peripherals—our customers rely on us to buy the hardware they've outgrown.

California Boards has one of the nation's largest and most comprehensive test facilities—our customers rely on the fact that our entire inventory of unused and used/refurbished hardware is tested and certified operational on our own test beds.

California Boards customers rely on our educated staff for all their computer needs including depot printer repair, leasing. financing and maintenance.

California Boards is promptour customers rely on our quick response. Whatever the need.

For more information, call or . PURCHASE write: California Boards 4030 Spencer Street

Torrance, CA 90503 (213) 542-3000

Fax (213) 542-4294 Telex 6502240619



AND PERIPHERALS

- SALES
- INSTALLATION
- DE-INSTALLATION
- MAINTENANCE
- PRINTER DEPOT REPAIR

WE DO IT ALL

# California Boards



CIRCLE 444 ON READER CARD

- We do more than Lease.
- We sell new and off-Lease DEC equipment.
- · Call us with your equipment needs-complete configurations or simple add-ons.
- We offer excellent service and competitive prices.

VAX · MICROVAX · PDP11 DEC W/P · TERMINALS · PERIPHERALS

SPECIAL: NEW VAX 8530'S

Buy · Sell · Lease · Trade

· COMPLETE SYSTEM INTEGRATION ·

Call 415/627-9682 415/627-9692

Fax: 415/627-4313

733 Front Street San Francisco, CA 94122

CIRCLE 481 ON READER CARD

For the best of service, when you buy or sell DEC equipment. call New York Computer Exchange.

You will receive prompt, up-front, direct answers combined with a willingness to serve your interests. We believe that extra care and service leads to long term, headache-free business relationships.

TOLL FREE: (800) 645-9109

#### CURRENT DEC\* SPECIALS

CON	TENI DEC	SELUI	MES
1173-BE	DHU11-AP	LA12X-AL	RA82-AA
1184-BA	DLV11-J	LA120-BA	RD54-AA
11750-FA	DMF32-LP	LA120-RA	RK07-PA
11780	DW780-AA	MS11-PB	RL02-AK
BC26V-50	DZ11-A	MS86-BA	RLV12
C1780-AA	DZ11-DP	MS630-BB	RM05-AA
CS11-F	DZ11-E	MS630-CA	RQDX3-AA
DD11-CK	H7112-A	MS750-CA	TK50-AA
DD11-DK	H9602-HA	MS780-FD	TK70-AA
DELUA-AA	KDJ11-AB	MS780-JA	UDA50-A
DEUNA-AA	KDJ11-BB	MSV11-QA	VT100-AA
DH630 Q2-Q5	KT24	RA81-AA	VT220-B

Only a partial list of our fully warranteed equipment for sale.
If you don't see what you need, please call.

CASH PAID FOR YOUR EXCESS NEW AND USED HARDWARE.

#### New York Computer Exchange, Inc.

**Corporate Offices** 130 Gazza Boulevard Farmingdale, NY 11735 FAX: (516) 752-9202



**New England Sales Office** 40 Beach St., Suite 105 Manchester, MA 01944 FAX: (617) 526-8293 (617) 526-8259



Telex: 146012 \*DEC is a registered trademark of Digital Equipment Corp.

#### RISK FREE TRIAL OFFER



The First Choice Reference Service of Professional Computer Hardware Buyers ... Worldwide!

## It Costs You Nothing!

Learn first hand why more and more industry professionals rely on **DIGITAL DIGEST** for the latest and most comprehensive computer hardware listings.

- Just about every piece of DEC and compatible used equipment available from any dealer is listed and updated daily.
- Tens of thousands of non-IBM hardware items are organized with prices, contacts and phone numbers.
- Acclaimed the most definitive Reference Service for Computer Hardware Buyers ... anywhere!



CST Largest & Best in the Industry!

Call Toll Free! 1-800-962-7009 312/390-7000

See Us at Dexpo Spring Booth #437

Ask Ray or Don About our Risk Free Trial Program

**CIRCLE 482 ON READER CARD** 

# MRI COMPUTERS

Performance Enhancement Products
USI/HSR

PEP-70

PDPII-SEP

NEW AND USED DEC\* EQUIPMENT

Buy . Sell . Lease

1520 N.W. 65th Avenue, Suite 2 Ft. Lauderdale, FL 33313

> 1 (800) 992-6340 In FL (305) 587-7464

000

CIRCLE 409 ON READER CARD

#### **DEC EQUIPMENT**

when you need DEC equipment, come to Meadowlark.

We can give you quality, service, dependability, guarantee
equipment, and the best prices!!

What more can you ask for?? For example - in stock now:

<b>8530</b> New, w 9 mo paid lic call
<b>8200</b> Used call
DV360T2AA New, MVAX 3000 in stock
PRO 380 New, w disk exceptional value
Vaxstation II GPX New, MVII in BA123 unbeatable price
KA630 New, in DEC box call
MS630-CA New, 8 MB DEC \$2200
<b>TK50-DA</b> New, Tabletop TK50 \$3000
<b>TQK50-AB</b> New, ctrllr for TK50 \$895
<b>RQDX3</b> New
<b>VAX750XA-AE</b> Used, 64K chip\$5000
<b>VT100-AA</b> Used
DECSA-DA Used, 32 line term. server \$8500
DECSA-CA Used, 16 line term. server \$6500
<b>CI750-BC</b> \$6000



#### MEADOWLARK ENTERPRISES

617-777-4666 37 High Street 800-DEC-DLER Danvers, MA 01923 FAX-617-777-8433

**CIRCLE 445 ON READER CARD** 



#### SOFTWARE

**EDITECH**, The one-stop source for <u>all</u> your DEC software needs, now offering:

# WORDPERFECT & WORDPERFECT OFFICE FOR YOUR VAX

- V 4.2 Fully Compatible With PC Version
- All-In-One Integration Exchange DOC with EDT & WPS, Electronic Mail
- WP OFFICE Calender, Scheduler, Phone Book, System Shell

CORPORATE DISCOUNTS
SPECIAL GOV'T, EDUCATIONAL AND CLUSTER PRICES
SOFTWARE LEASING

ORDER YOUR DEMO TODAY

#### EDITECH

310 Madison Ave, Suite 2008 New York, NY 10017

(212) 661-7178 (212) 949-9143

Authorized WORDPERFECT & DATABILITY DEALER

**CIRCLE 408 ON READER CARD** 

DEC™ USERS—

#### GET THE EFFICIENCY ADVANTAGE!

We'll Fix Your RX50 Faster, Better & For Less-Or Your Money Back!

FLOPPY DRIVE REPAIR



(Includes all parts/labor and 3-day turnaround)

Efficient Field Service is committed to making the repair and maintenance of your RX 50 as easy for you as possible. Special test equipment, comprehensive diagnostics and highly experienced personnel allow us to offer the best terms in the world-bar none!

Gain the Efficiency Advantage for all your other DEC repairs, too. Hundreds of DEC users from business, government and academia already benefit from savings of up to 50%. Efficient Field Service gives you the quality, personal attention and rapid turnaround you need to keep your system up and running-for less!

For immediate attention include your purchase order and ship to:



Efficient Field Service Corp.

11 School St., North Chelmsford, MA 01863

OR CALL 800-257-4745 (In Mass call 617-251-7800)

DEC is a registered trademark of Digital Equipment Corp

When you need repairs or maintenance on:

- · TK 50's
- · RA 81's
- · VAX 750
- · Micro VAX
- · LSI 1123/73
- · PDP 11
- · PDP 8

CALL EFFICIENT FIELD SERVICE!



# LP25/26/27 PRINTERS

REMANUFACTURED PRINTERS DIRECT FROM THE ORIGINAL MANUFACTURER



# Dataproducts.

Resale Department

Call Today (818) 888-4488

Ext. 650

000

CIRCLE 483 ON READER CARD

#### NEW for PRO 300

- NEW AFFORDABLE MEMORY BOARDS for PRO 350 / 380
- DISK DRIVES BIG & FAST for P/OS V2 and V3
- RAM-DISK SOFTWARE for Micro/RSX, 11M(+) & P/OS Call (415) 420-9579 Proto Systems 1238 Josephine St Berkeley, CA 94703 RSX, P/OS & PRO are trademarks

of Digital Equipment Corporation

DEC EQUIPMENT

**★ Immediate Delivery** ★ Fully Guaranteed ★ Lowest Prices

> ESS COMPUTER INC. 127 W. MAIN WEST FARGO, ND 58078



701-282-8380



#### 30-DAY WARRANTY OVERNIGHT DELIVERY

KO3-		
	A 14-KEYPAD NUMERIC LA-36	\$75
PAS.	WA 2301 PM DRUM PRINTER	750
DOG	N IDOS O IDOS CONTROLLER	450
D00	D MODIFIC ONLY COADCO VIT	200
PU8-	PMODULES UNLY SPARES KIT	300
P10-	A/U MODULES ONLY SPARES	550
.P15.	MODULES ONLY SPARES KIT	330
LPV1	M8027 PRINTER CONTROLLER	200
OP8-	EA M8366 LOP I/F MODULE	200
OP7	R INPNI & CARLE TO WITTE	625
OPO	AA DOINTED ACCDC LOD	650
COA	FA CONTROL 120001 PRINTER	550
201-	EACENTION 132COL PRINTER	220
128-F	M8342 W/CENTRONICS PRNTR	700
LS121	J 54-11023 LOGIC BOARD SPARE	5220
LT33-	DC ASR33 FRICTION FEED	250
T35-	CC KSR35 FRICTION FEED	350
ME11	G110 G231 H214 SPARES	300
ME11	ID O KW CODE W/DACKDIANE	100
MESS	LID SOUTH CORE W/ DACKFLANE	275
WIFI	-UD32KW CURE W/BACKPLANE	3/3
MELL	-UP 16K CORE W/BACKPLANE	2/5
MF11	-UR32KW CORE W/BACKPLANE	625
M18-E	N M847 BOOT FOR RK8-E	380
MI8-F	P M847 BOOT FOR RX01	375
M.111	-A M8147 MEM CONT MODILLE	\$580
M.111	-AM 16KW G235 G114 H217 C	450
M 111	-RM 32KW C235 C115 H224	850
MARA 4	1 CD CCC1 H221 DVW CCDC	200
I IAIIA	1-UF 6051,M221 8KW CUHE	1000
MMI	1-UP G652,HZZZ 16KW CORE	UUU
MM1	1-EG102,G103,G225,G226,H207,M729	120
MM1	1-F G102,G103,G225,G226,H207,M7290	150
MM1	1-L G110,G231,H214 8KW CORE	\$180
MM1	1-MG110.G231 H213 4KW CORF	\$80
MMI	1-S G110 G231 H214 8KW CORE	\$180
MM	A 14-KEYPAD NUMERIC LA-36 WA 230PM DRUM PRINTER N LPO1 & LPO2 CONTROLLER P. MODULES ONLY SPARES KIT. A/D. MODULES ONLY SPARES KIT. M8027 PRINTER CONTROLLER EA. M8366 LOP 1/F MODULE EA. M8366 LOP 1/F MODULE EA. CENTIOI 132COL PRINTER M5342 W/CENTRONICS PRINTER M5342 W/CENTRONICS PRINTER M5342 W/CENTRONICS PRINTER M535 FRICTION FEED CC. KSR35 FRICTION FEED CC. KSR35 FRICTION FEED CC. KSR35 FRICTION FEED UC. ASR35 FRICTION FEED UC. ASR37	376
MM	1_IID 22VD CODE CDADE MODULE	450
PEREN	11 A HARRISTE STAKE MUDULES	240
A IAIIA	11-A HZZ3/G653 4X16 CORE	240
MM8	-AA 8KW CORE PDP8-A	\$350
8MM	-AB 16KW CORE PDP8-A	\$750
MM8	-E 4KW CORE PDP8-E	.\$80
MM8	-EJ 8KW CORE PDP8-E	\$350
MMR	-IA 4KW X 12RIT MODULES ONLY	\$120
MR11	-DR M792 VE BOOTSTRAD LOAD	180
MD7	PC WOOD DOOR DOW FOR WOTE	190
MAD 7	DD WOOD DOOR & COMM OF THE	220
MIN / C	-BU WORD PROC & COMM OPTION	220
MINIC	-SL M1703,M1705 PARALLEL 1/F	320
MKV	1-AAM7942 4K x 16 ROM	280
MS11	-FP M7847-AD 8K MOS MEMORY	.\$70
MS11	I-JP M7847J 16K x 18 BIT RAM	\$90
MS1	I-KE M7984 64KB MOS	\$320
MSR.	AA MR311-YA IK RAM MEMORY	\$90
MCO	AD MR311 VD AV DAM DDDD A	
MCZ	O-DC Messo SAN MOC MEMORY	C770
11010		\$220
MACH	11 D ASTORA AN AC DIT DOS	\$220
MSV	1-BM7944 4K x 16 BIT RAM	\$220 \$380 \$70
MSV	11-B M7944 4K x 16 BIT RAM 11-CD M7955 16K x 16 BIT RAM	\$220 \$380 \$70 \$220
MSV MSV MSV	11-B M7944 4K x 16 BIT RAM 11-CD M7955 16K x 16 BIT RAM 11-DC M8044 16K x 16 BIT RAM	\$220 \$380 \$70 \$220 \$220
MSV MSV MSV MSV	11-B. M7944 4K x 16 BIT RAM 11-CD. M7955 16K x 16 BIT RAM 11-DC. M8044 16K x 16 BIT RAM 11-DD. M8044 32K x 16 BIT RAM	\$220 \$380 \$70 \$220 \$220 \$250
MSV MSV MSV MSV	11-BM7944 4K x 16 BIT RAM 11-CD M7955 16K x 16 BIT RAM 11-DC M8044 16K x 16 BIT RAM 11-DC M8044 32K x 16 BIT RAM 11-AC M8047 22KB & 2 1/F	\$220 \$380 \$70 \$220 \$220 \$250 \$375
MSV MSV MSV MSV MXV1	11-B	\$220 \$380 \$70 \$220 \$250 \$375 \$80
MSV MSV MSV MSV MXV1	1-B. M7944 4K x 16 BIT RAM. 1-CD. M7955 16K x 16 BIT RAM. 1-CD. M8044 16K x 16 BIT RAM. 11-DD. M8044 32K x 16 BIT RAM. 11-AC. M8047 32KB & 2 I/F	\$220 \$380 \$70 \$220 \$250 \$375 \$80
MSV MSV MSV MSV MXV1 MXV1	11-B. M7944 4K x 16 BIT RAM 11-CD. M7955 16K x 16 BIT RAM 11-CD. M8044 16K x 16 BIT RAM 11-DD. M8044 32K x 16 BIT RAM 11-AC. M8047 32KB & 2 1/F 1-A2. ROM SET TO MXV11AC AA/F TO GAMMA CAMERA	\$220 \$380 \$70 \$220 \$220 \$250 \$375 \$850
MSV MSV MSV MSV MXV1 MXV1 NC11 NNO1	1-B. M7944 4K x 16 BIT RAM. 1-CD. M7955 16K x 16 BIT RAM. 1-CD. M8044 16K x 16 BIT RAM. 1-DD. M8044 32K x 16 BIT RAM. 1-AC. M8047 32KB & 2 1/F. 1-A2. ROM SET TO MXVI1ACAA. 1/F TO GAMMA CAMERAB. ADC TRANSFERS SPARES.	\$220 \$380 \$70 \$220 \$220 \$250 \$375 \$850 \$650
MSV MSV MSV MSV MXV1 MXV1 NC11 NNO1 NPO3	11-B. M7944 4K x 16 BIT RAM. 11-CD. M7955 16K x 16 BIT RAM. 11-CD. M8044 3ZK x 16 BIT RAM. 11-CD. M8044 3ZK x 16 BIT RAM. 11-AC. M8047 3ZKB & 2 I/F. 1-A2. ROM SET TO MXV11ACAA. I/F TO GAMMA CAMERAB. ADC TRANSFERS SPARESLA. 2-ADC SPARES MODULES.	\$220 \$380 \$220 \$220 \$250 \$375 \$80 \$50 \$750
MSV MSV MSV MSV MXV1 MXV1 NC11 NNO1 NPO3 PC01	11-B. M7944 4K x 16 BIT RAM. 11-CD. M7955 16K x 16 BIT RAM. 11-DD. M8044 16K x 16 BIT RAM. 11-DD. M8044 32K x 16 BIT RAM. 11-DD. M8047 32KB & 2 1/F. 1-A2. ROM SET TO MXV11ACAA. 1/F TO GAMMA CAMERAB. ADC TRAMSFERS SPARESLA. 2-ADC SPARES MODULES. RDR/PUNCH W/O 1/F.	\$220 \$380 \$70 \$220 \$250 \$375 \$80 \$50 \$650 \$750
MSV MSV MSV MSV MXV1 MXV1 NC11 NNO1 NPO3 PC01 PC05	11-B. M7944 4K x 16 BIT RAM. 11-CD. M7955 16K x 16 BIT RAM. 11-DC. M8044 16K x 16 BIT RAM. 11-DC. M8044 32K x 16 BIT RAM. 11-AC. M8047 32KB & 2 I/F. 1-A2. ROM SET TO MXV11ACAA. I/F TO GAMMA CAMERAB. ADC TRANSFERS SPARESLÂ 2-ADC SPARES MODULES. RBR/PUNCH W/O I/F.	\$220 \$380 \$70 \$220 \$250 \$375 \$850 \$650 \$750 \$750
MSV MSV MSV MSV MXV1 MXV1 NC11 NNO1 NPO3 PC01 PC05	11-B. M7944 4K x 16 BIT RAM. 11-CD. M7955 16K x 16 BIT RAM. 11-DD. M8044 16K x 16 BIT RAM. 11-DD. M8044 32K x 16 BIT RAM. 11-AQ. M8047 32KB & 2 //F. 1-AQ. ROM SET TO MXV11ACAA. //F TO GAMMA CAMERAB. ADC TRAMSFERS SPARESLA 2-ADC SPARES MODULESLA 2-ADC SPARES MODULE SPARES MOULESRDR/PUNCH W/O I/F	\$220 \$380 \$70 \$220 \$250 \$375 \$850 \$650 \$750 \$450 \$250
MSV MSV MSV MSV MXV1 MXV1 NC11 NPO3 PC01 PC05 PC11 PC1X	11-B. M7944 4K x 16 BIT RAM. 11-CD. M7955 16K x 16 BIT RAM. 11-DC. M8044 16K x 16 BIT RAM. 11-DC. M8044 32K x 16 BIT RAM. 11-DC. M8047 32K x 16 BIT RAM. 11-A2. ROM SET TO MXVI1ACAA. I/F TO GAMMA CAMERAB. ADC TRANSFERS SPARESLA. 2-ADC SPARES MODULES. RDR/PUNCH W/O I/FBRR/PUNCH W/O I/FE. M7810 I/F MODULE X-BA. RAINBOW GRAPHICS OPT.	\$220 \$380 \$220 \$220 \$250 \$375 \$850 \$650 \$750 \$250 \$375
MSV MSV MSV MSV MXV1 MXV1 NC11 NPO3 PC01 PC05 PC1X PC8E	11-B. M7944 4K x 16 BIT RAM. 11-CD. M7955 16K x 16 BIT RAM. 11-DC. M8954 16K x 16 BIT RAM. 11-DD. M8044 16K x 16 BIT RAM. 11-DD. M8043 2K x 16 BIT RAM. 11-AC. M8047 3ZKB & 2 //F. 1-A2. ROM SET TO MXV11ACAA. 1/F TO GAMMA CAMERAB. ADC TRANSFERS SPARESLA. 2-ADC SPARES MODULESROR/PUNCH W/O 1/FBR. POWICH W/O 1/FE. M7810 1/F MODULE -E. M7810 1/F MODULE OTREADER/PUNCH W/TH 1/F	\$220 \$380 \$220 \$220 \$250 \$375 \$850 \$750 \$450 \$250 \$375 \$850
MSV1 MSV1 MSV1 MXV1 NC11 NNO1 NPO3 PC01 PC1X PC8E PC8-I	11-B. M7944 4K x 16 BIT RAM. 11-CD. M7955 16K x 16 BIT RAM. 11-DD. M8044 16K x 16 BIT RAM. 11-DD. M8044 32K x 16 BIT RAM. 11-DD. M8044 32K x 16 BIT RAM. 11-A2. ROM SET TO MXV11ACAA. //F TO GAMMA CAMERAB. ADC TRANSFERS SPARESLA. 2-AC SPARES MODULES. RDR/PUNCH W/O 1/F	\$220 \$380 \$70 \$220 \$250 \$375 \$850 \$750 \$450 \$750 \$250 \$375
MSV MSV MSV MSV MXV1 MXV1 NC11 NN01 NP03 PC01 PC1X PC8E PC8-I PDP8	11-B. M7944 4K x 16 BIT RAM.  11-CD. M7955 16K x 16 BIT RAM.  11-DC. M8044 16K x 16 BIT RAM.  11-DC. M8044 32K x 16 BIT RAM.  11-AC. M8047 32KB & 2 I/F.  11-AC. M8047 17-AC. M845	\$220 \$380 \$70 \$220 \$250 \$375 \$850 \$750 \$450 \$750 \$375 \$850 \$350
MSV MSV MSV MSV MXV1 MXV1 NC11 NPO3 PC01 PC11 PC1X PC8E PC8-I PC8E	1-S. G110,G231,H214 8KW CORE. 1-U. G114,G235,H2170,M8293 16K 1-U. G114,G235,H2170,M8293 16K 1-U. 32KB CORE SPARE MODULES 11-A. H223/G653 4X16 CORE. A. 8KW CORE PDP8-AA. 8KW CORE PDP8-AB. 16KW CORE PDP8-AE. 4KW CORE PDP8-EE.J. 8KW CORE PDP8-EI.A. 4KW X 12BIT MODULES ONLYDB. M792-YE BOOTSTRAP LOADBC. WORD PROC ROM FOR WP78BD. WORD PROC ROM FOR WP78BD. WORD PROC ROM FOR WP78BD. WORD PROC & COMM OPTIONS-L. M1703,M1705 PARALLEL I/F. 11-AA. M7942 4K x 16 ROMFP. M7847-J0 BK x 16 BIT RAMI.F. M7944 4K x 16 BIT RAMIDD. M8044 32K x 16	\$220 \$380 \$220 \$220 \$250 \$375 \$850 \$750 \$450 \$250 \$350 \$350
MSV MSV MSV MSV MXV1 MXV1 NC11 NNO1 NPO3 PC05 PC11 PC1X PC8E PC8E PDP8	11-B. M7944 4K x 16 BIT RAM. 11-CD. M7955 16K x 16 BIT RAM. 11-CD. M8044 16K x 16 BIT RAM. 11-DD. M8044 32K x 16 BIT RAM. 11-DD. M8044 32K x 16 BIT RAM. 11-AC. M8047 32KB & 2 1/F. 11-AC. M8047 12KB & 2 1/F. 11-AC. M804 TO AMMERIA. 11-AC. M804 SPARES MOULES. 11-AC. M804 M804 M804 M804 M804 M804 M804 M804	\$220 \$380 \$220 \$220 \$375 \$850 \$450 \$450 \$450 \$250 \$375 \$350 \$350
MSV MSV MSV MSV MXV1 MXV1 NC11 NNO1 NPO3 PC01 PC1X PC8E PC8-I PC98 PDP8	11-B. M7944 4K x 16 BIT RAM.  11-CD. M7955 16K x 16 BIT RAM.  11-DC. M8044 16K x 16 BIT RAM.  11-DC. M8044 32K x 16 BIT RAM.  11-DC. M8044 32K x 16 BIT RAM.  11-AC. M8047 32KB & 2 //F.  1-AC. ROM SET TO MXV11AC.  -AA. //F TO GAMMA CAMERA.  -B. ADC TRAMSFERS SPARES.  -LA 2-ADC SPARES MODULES.  -LA 2-ADC SPARES MODULE SPARES.  -LA 2-ADC SPARES SPARES.  -LA 2-ADC SPARES SPARES.  -LA 2-ADC SPARES.  -LA 2-	\$220 \$380 \$70 \$220 \$250 \$375 \$80 \$450 \$450 \$375 \$450 \$375 \$375 \$375 \$375 \$375 \$375 \$375 \$375
MSV MSV MSV MSV MXV1 MXV1 NPO1 PC01 PC01 PC1X PC8E PC8E PC8E PC8E PC9E	11-B. M7944 4K x 16 BIT RAM. 11-CD. M7955 16K x 16 BIT RAM. 11-CD. M8044 16K x 16 BIT RAM. 11-DD. M8044 32K x 16 BIT RAM. 11-DD. M8044 32K x 16 BIT RAM. 11-AZ. ROM SET TO MXV11ACAA. //F TO GAMMA CAMERAB. ADC TRANSFERS SPARESLA. 2-ADC SPARES MODULES. RDR/PUNCH W/O 1/FE. M7810 1/F MODULE. X-BA. RAINBOW GRAPHICS OPT. READER/PUNCH W/TI 1/FA. M840 READER/PUNCH W/TI 1/FA. M840 READER/PUNCH W/TI 1/FC. MASSIS & SUPPLY ONLYI. CHASSIS & SUPPLY ONLYI. CHASSIS & SUPPLY ONLY.	\$220 \$380 \$220 \$220 \$250 \$375 \$850 \$450 \$375 \$450 \$375 \$375 \$375 \$375 \$375 \$375 \$375 \$375
MSV' MSV' MSV' MXVI MXVI NNO11 NNO3 PCC11 PCC12 PC8E PCB8 PCP8 PCP8 PCP8 PCP8 PCP8	11-B. M7944 4K x 16 BIT RAM.  11-CD. M7955 16K x 16 BIT RAM.  11-DD. M8044 16K x 16 BIT RAM.  11-DD. M8044 32K x 16 BIT RAM.  11-DD. M8044 32K x 16 BIT RAM.  11-AC. M8047 32KB & 2 //F.  1-AC. M804FRAS SAMPARES.  1-AC. MRSTERS SAMPARES.  1-AC. M7810 1/F M00ULE  X-BA. RAIMBOW GRAPHICS OPT.  READER/PUNCH W/O I/F.  A. M840 READER/PUNCH I/F ONLY.  1-A-400. CHASSIS & SUPPLY ONLY.  1-C. CHASSIS & SUPPLY ONLY.	\$220 \$380 \$220 \$220 \$250 \$375 \$850 \$450 \$750 \$250 \$350 \$350 \$350 \$350 \$350 \$350 \$350 \$3
MSV'MSV'MSV'MSV'MSV'MSV'MSV'MSV'MSV'MSV'	11-B. M7944 4K x 16 BIT RAM.  11-CD. M7955 16K x 16 BIT RAM.  11-DD. M8044 16K x 16 BIT RAM.  11-DD. M8044 3CK x 16 BIT RAM.  11-AZ. M8047 3CK x 16 BIT RAM.  11-AZ. ROM SET TO MXV11AC.  -AA. //F TO GAMMA CAMERA.  -B. ADC TRANSFERS SPARES.  -LA. 2-ADC SPARES MODULES.  RDR/PUNCH W/O 1/F.  -E. M7810 1/F MODULE  X-BA. RAINBOW GRAPHICS OPT.  READER/PUNCH W/TH 1/F.  A. M840 READER/PUNCH W/TH 1/F.  A. M840 READER/PUNCH W/TH 1/F.  CHASSIS & SUPPLY ONLY.  -C. CHASSIS & SUPPLY ONLY.  -C. CHASSIS & SUPPLY ONLY.  -C. CHASSIS & SUPPLY ONLY.  -M. CHASSIS & SUPPLY ONLY.  1-03. CHASSIS & SUPPLY ONLY.	\$220 \$380 \$220 \$220 \$250 \$375 \$850 \$450 \$450 \$250 \$375 \$450 \$3350 \$420 \$420 \$420 \$420 \$420 \$420
MSV MSV MSV MSV MXVI NC11 NN01 NPC3 PC05 PC11 PC1X PC8E PC98 PC11 PC1X PC98 PC11 PC1X PC98 PC11 PC1X PC98 PC11 PC1X PC98 PC11 PC1X PC98 PC98 PC98 PC98 PC98 PC98 PC98 PC98	11-B. M7944 4K x 16 BIT RAM.  11-CD. M7955 16K x 16 BIT RAM.  11-DC. M8044 16K x 16 BIT RAM.  11-DC. M8044 16K x 16 BIT RAM.  11-DC. M8044 32K x 16 BIT RAM.  11-AC. M8047 32KB & 2 //F.  1-AC. MS04T 32KB & 3 //F.  1-AC. MS04T 32KB & 3 //F.  1-CHASSIS & SUPPLY ONLY.  1-CHASSIS & SUPPLY ONLY.  1-D3. CHASSIS & SUPPLY ONLY.  1-D4. CHASSIS & SUPPLY ONLY.  1-D3. CHASSIS & SUPPLY ONLY.  1-D4. CHASSIS & SUPPLY ONLY.  1-D4. CHASSIS & WO SUPPLY.	\$220 \$220 \$220 \$220 \$250 \$375 \$850 \$750 \$450 \$250 \$355 \$420 \$360 \$420 \$360 \$420
MSV' MSV' MSV' MSV' MSV' MNC11 NNO1 NNO2 PC05 PC11 PC08 PC08 PC08 PC08 PC08 PC08 PC08 PC09 PC09 PC09 PC09 PC09 PC09 PC09 PC09	11-B. M7944 4K x 16 BIT RAM.  11-CD. M7955 16K x 16 BIT RAM.  11-DD. M8044 16K x 16 BIT RAM.  11-DD. M8044 32K x 16 BIT RAM.  11-DD. M8044 32K x 16 BIT RAM.  11-AC. M8047 32KB & 2 //F.  1-AC. ROM SET TO MXV11AC.  -AA. //F TO GAMMA CAMERA.  -B. ADC TRANSFERS SPARES.  -LA 2-ADC SPARES MODULES.  ROR/PUNCH W/O 1/F.  -E. M7810 1/F MODULE  X-BA. RAINBOW GRAPHICS OPT.  READER/PUNCH W/TH 1/F.  -A-400. CHASSIS & SUPPLY ONLY.  -C. CHASSIS & SUPPLY ONLY.  -C. CHASSIS & SUPPLY ONLY.  -M. CHASSIS & SUPPLY ONLY.  -M. CHASSIS & SUPPLY ONLY.  -M. CHASSIS & SUPPLY ONLY.  -1. O43 CHASSIS & SUPPLY ONLY.  1-03 CHASSIS & SUPPLY ONLY.  1-04. CHASSIS & WO SUPPLY ONLY.  1-05. CHASSIS & WO SUPPLY ONLY.  1-05. CHASSIS & WO SUPPLY ONLY.	\$220 \$380 \$220 \$220 \$250 \$375 \$80 \$750 \$450 \$250 \$375 \$250 \$375 \$250 \$320 \$
MSV' MSV' MSV' MXVI MXVI MC11 NN01 NPC03 PC05 PC05 PC05 PC08 PC08 PC08 PC08 PC09 PC09 PC09 PC09 PC09 PC09 PC09 PC09	11-B. M7944 4K x 16 BIT RAM. 11-CD. M7955 16K x 16 BIT RAM. 11-CD. M8044 16K x 16 BIT RAM. 11-DD. M8044 16K x 16 BIT RAM. 11-DD. M8044 22K x 16 BIT RAM. 11-A2. ROM SET TO MXV11ACAA. //F TO GAMMA CAMERAB. ADC TRANSFERS SPARESLA. 2-ADC SPARES MODULES. RDR/PUNCH W/O 1/FE. M7810 1/F MODULE. X-BA. RAINBOW GRAPHICS OPT. READER/PUNCH W/TI 1/FA. M840 READER/PUNCH W/TI 1/FA. M840 READER/PUNCH //F ONLYCHASSIS & SUPPLY ONLYL. CHASSIS & SUPPLY ONLYL. CHASSIS & SUPPLY ONLYM. CHASSIS & SUPPLY ONLY1. CHASSIS & SUPPLY ONLY.	\$220 \$220 \$220 \$220 \$250 \$375 \$850 \$450 \$375 \$450 \$375 \$375 \$375 \$320 \$320 \$320 \$320 \$320 \$320 \$320 \$320
PDP8 PDP8 PDP8 PDP8 PDP1 PDP1 PDP1	11-B. M7944 4K x 16 BIT RAM.  11-CD. M7955 16K x 16 BIT RAM.  11-CD. M8044 16K x 16 BIT RAM.  11-DD. M8044 16K x 16 BIT RAM.  11-DD. M8044 2K x 16 BIT RAM.  11-A2. ROM SET TO MXV11AC.  -AA. //F TO GAMMA CAMERA.  -B. ADC TRANSFERS SPARES.  -LA. 2-ADC SPARES MODULES.  RDR/PUNCH W/O 1/F.  -E. M7810 1/F MODULE  X-BA. RAINBOW GRAPHICS OPT.  READER/PUNCH W/TH 1/F.  -A-4DO. CHASSIS & SUPPLY ONLY.  -CHASSIS & SUPPLY ONLY.  -CHASSIS & SUPPLY ONLY.  -M. CHASSIS & SUPPLY ONLY.  -1-D3. CHASSIS & SUPPLY ONLY.  -1-O3. CHASSIS & SUPPLY ONLY.  1-O4. CHASSIS & SUPPLY ONLY.  1-O5. CHASSIS & SUPPLY ONLY.  1-O6. CHASSIS & SUPPLY ONLY.  1-O7. CHASSIS & SUPPLY ONLY.	\$420 \$320 \$360 \$420 \$220 \$520 \$320

No payments due for 10-DAYS to give you time to install and test our spares. Telephone orders accepted. (We also DROP-SHIP directly to your customers under your name if needed.) Same day shipping on most items. No extra charge to expedite orders. Many more spares and options are listed in our new 1986 40-page catalog.

CALL TODAY!

1-(800)443-6400 (In Texas Call: (214)278-4031) FEDERATED CONSULTANTS 2306 COUNTRY VALLEY GARLAND, TX 75041

**CIRCLE 410 ON READER CARD** 

# Why take chances?

When buying or selling used equipment in the DEC\* marketplace. look for a dda member — your assurance of a reputable dealer.



For membership and other information call:

313/475-8333



107 S. MAIN STREET • SUITE 202 CHELSEA, MICHIGAN 48118

CIRCLE 447 ON READER CARD

\*DEC is a registered trademark of Digital Equipment Corporation.



DIGITAL COMPUTER TEE EXCHANGE INC 27773 Industrial Blvd., Hayward, CA. 94545

Call (415) 887-3100

FAX (415) 887-5590 TLX 709536 \*

#### **VAX TIMESHARING**

- 5 Dollars Per Connect Hour
- Local Network Dial-In Option
- Tape/Media Storage Vaults
- Consulting and Software Development

Accountant II Financial Applications: O/E & Inventory, A/R, A/P, G/L, Payroll

#### COMPUTRON

701 Seventh Avenue, Suite 9W New York, NY 10036

212-221-2517

We Still Support PRO 350/380, DECMATES & **RAINBOWS** 

Systems & Upgrades Printers, (Too) LA50 LA100 LA210 LQP02 LQP03 LN03

#### item, inc.

5510 Cherokee Ave. #320 Alexandria, VA 22312 800-367-4836 or 703-941-1860 Fax 703-354-2329



## TITRONICS INC THE FIRST NAME IN SECOND SOURCE

BUYS - SELLS - LEASES **NEW & USED DEC® EQUIPMENT** 

VAX COMPUTER SYSTEMS, PERIPHERALS DISK & TAPE DRIVES, MEMORY MICRO VAX II

IMMEDIATE DELIVERY ON 90% OF ALL DEC ITEMS!

MULTITRONICS INC.

340 Manley Street

W. Bridgewater, MA 02179

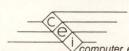


TM SAVE UP TO 50% OFF MFG'S LIST PRICE

Call Today For a Quote WITHIN MA (617)584-2800 OUTSIDE MA !(800) BUY-A-VAX

TELEX 517030 FAX MACHINE #617-584-8172

Registered tragemarks of Digital Equipment Corporation



computer enhancements, inc.

#### **MAY SPECIALS**

PDP 11X44-DA ...... \$4500.00 VAX11/730-CA, RA81-CA ..... \$9500.00 VMS 4.2 ..... \$2900.00 RD53-DA ..... \$1750.00 VT220-E2, F2 (NEW) ... \$475.00 RQDX3 ..... \$1350.00 VT320-E2, F2 (NEW) ... \$525.00 BA11-SA ..... \$750.00

We pay cash for your used equipment!

5008 West Linebaugh Ave. Suite 56 Tampa, Florida 33624

(813) 968-5533 FAX (813) 264-0280

#### SOFTWARE ASA PMS

PROJECT SCHEDULING **GRAPHICS** BARCHART AND NETWORK DIAGRAMS

ASA — P.O.Box 3397, Church Street Station, New York, NY 10008. Tel: (212) 321 - 2408

Serving the profession of project management since (969).

This publication is available in microform University Microfilms International.

Call toll-free 800-521-3044. Or mail inquiry to: University Microfilms International, 300 North Zeeb Road, Ann Arbor, MI 48106.

## ADVERTISERS INDEX

	AUVEKI 19
Reader Inquiry Page Number Number	Reader Inquiry Page Number Number
Number Number 448 Access Technology Corp 54,55 617-655-9191	<b>397</b> Dyna Five Corp
433 Advantage Systems4	402 Eakins Associates132
<b>404</b> Aeon Systems Inc	<b>439</b> Eakins Associates
<b>392</b> American Digital Systems .119 617-443-7711	<b>408</b> Editech
451 American Network	446 Efficient Field Service Corp
Connections	617-256-8049 800-257-4745
<b>395</b> Andromeda Systems	<b>480</b> Eli Heffron & Sons Inc 138 617-547-4005
416 Applied Digital Data Systems	— ENDL Consulting
516-231-5400 476 Best Power Technology 132	376 Esprit
608-565-7200	<b>401</b> Excelan
443 Boston Boards & Systems Inc	408-945-9526 377 Exceptional Business
617-585-7777 485 Brainwave Systems Corp 56	Solutions
303-466-6190 475 Brookvale Associates 132	<ul> <li>Expoconsul International112 800-433-0880</li> </ul>
West Coast 800-252-6200	<b>452</b> FBN Software
East Coast 800-645-1167 444 California Boards	416-534-6878 410 Federated Consultants 142
213-542-3000 383 Chrislin Industries	214-278-4031 <b>490</b> Gold Key
Caribe Inc36 800-468-0736	603-625-8518 <b>400</b> GraphOn8
479 Clayton Computer	800-GRAPHON
Systems Inc	<b>381</b> Gray Matter
472 Clearpoint Cover IV 800-CLEARPT	<b>484</b> IBM
<b>385</b> Clyde Digital	800-362-6203 In OR 503-644-0111
471 CMD Technology Inc. Cover III 714-549-4422	<b>489</b> ISE Inc
384 CMS Enhancements Inc 39 714-259-9555	213-837-8339 431 KEA Systems
469 Cognos	800-663-8702
<b>391</b> Compu-Share93	<b>406</b> Kimberly Electronics 139 800-843-4009
<b>391</b> Compu-Share	In NJ 201-387-0872 300 Lanpar Technology Outset
441 Computer Group Industries 132 714-582-7511	416-475-9123 389 MDB Systems99
482 Computer Publishers 141 312-390-7000	714-998-6900 445 Meadowlark Enterprises141
800-962-7009	617-777-4666
<ul> <li>Data Processing Design18a,18b</li> <li>434 Data Processing Design 19</li> </ul>	— Megatape Corp
714-970-1515 800-843-1317	818-357-9921 <b>442</b> Midwest Systems
<b>390</b> Datalease	612-894-4020 <b>453</b> Miltope
— Datalease	516-420-0500 417 Mitek Systems96
— Datalease	214-490-4090 <b>372 MRI Computer</b> 131
714-632-6986	<b>409</b> MRI Computer141
<b>483</b> Dataproducts Corp	305-587-7464 437 MTI Systems Corp
<b>470</b> Datavision	800-645-6530 — New York Computer
<b>407</b> Dataware Inc	Exchange
<b>412</b> Dex	432 Nissho Electronics Corp38 387 Nissho Electronics Corp123
<b>386</b> Digi-Data Corp	399 Nissho Electronics Corp130
301-498-0200  — Digital BasicsOutsert	800-233-1837 ext. 420 In CA 714-261-8811 ext. 420
447 Digital Dealers Association	379 Northwest Digital Software65
313-475-8333 454 DILOG66	493 Northwest Digital Systems 100
714-937-5700	509-447-5631

Reader Inquiry Number	Page Number
411 Odesta Corp	
312-498-5615	
396 Owen + Davis Systems	s121
714-540-8878	
436 Perceptics	. Cover II
615-966-9200	
373 Power Techniques	
805-685-0533	
491 Precision Standard Ti	me63
415-656-4447	
413 Precision Visuals	51
303-530-9000	
468 Process Software	120
413-549-6994	
415 Pulizzi Engineering In	nc101
714-540-4229	
<b>403</b> QEI Inc	
617-275-6800	
398 Radgo	
800-543-1986	
513-752-6880	
486 Restor	61
606-342-5800	
418 Rockwell Internationa	ıl59
714-762-1476	
388 Saturn Systems	129
612-944-2452	
473 Sidlinger Computer C	orp 3
512-344-4825	
487 Sigma Information	
Systems	47
714-630-6553	
449 Softool Corp	60
805-683-5777	
394 Stone Mountain Comp	outing 117
	43
In MA 617-273-5500	
805-683-5777 <b>394</b> Stone Mountain Comp 805-968-3838 <b>450</b> Strategic Information 800-227-1209 In MA 617-273-5500	outing 117

Number	Number
378 Summus Computer	
Systems	110
713-589-9772	
440 Toner Services Corp	132
314-776-1155	
374 Trimm Industries	116
818-983-1833	
481 U.S. Leasing	140
415-627-9682	
430 White Pine Software	127
603-886-9050	
477 William A. Pedersen &	
Assoc	132
408-734-9511	
415 Z-Line	101
714-540-4229	
<b>504,505</b> Zoltech Corp	117
818-780-1800	
STORAGE ADVERTISE	rs
414 Apple Crate 818-766-4001	SA2
414 Apple Crate 818-766-4001	SA2
414 Apple Crate	SA2 .SA24
414 Apple Crate	SA2 .SA24
414 Apple Crate	SA2 .SA24 SA4
414 Apple Crate	SA2 .SA24 SA4
414 Apple Crate	SA2 .SA24 SA4
414 Apple Crate	SA2 .SA24 SA4 SA4
414 Apple Crate	SA2 .SA24 SA4 SA4
414 Apple Crate	SA2 .SA24 SA4 .6,SA7
414 Apple Crate	SA2 .SA24 SA4 .6,SA7
414 Apple Crate	SA2 .SA24 SA4 .6,SA7
414 Apple Crate	SA2 SA24 SA4 SA4 SA4 SA4 SA12 SA12
414 Apple Crate	SA2 SA24 SA4 SA4 SA4 SA4 SA12 SA12
414 Apple Crate	SA2 SA24 SA4 SA4 SA4 SA4 SA12 SA12

Page

Reader Inquiry

## ADVERTISING SALES

NATIONAL SALES MANAGER Cal James Franklin, 1061 S. Melrose Ave., Ste. D, Placentia, CA 92670-7180, 714-632-6924

#### **REGIONAL SALES MANAGERS**

Southwest-Karen Silverstein, 1061 S. Melrose Ave., Ste. D, Placentia, CA 92670-7180, 714-632-6924 Northwest—Candace Ahern, 1250 Oakmead Pkwy. #210, Sunnyvale, CA 94088-3599, 408-720-1758

Northeast—Ken Melchin, 6 Faneuil Hall

Marketplace, Boston, MA 02109, 617-723-2477 Mid-Atlantic—James Shannon, 6 Faneuil Hall Marketplace, Boston, MA 02109, 617-723-2477 Midwest-Lynn Bhullar, 1061 S. Melrose Ave., Ste. D, Placentia, CA 92670-7180, 714-632-6924 Southeast—Christine Withrow, 1061 S. Melrose Ave., Ste. D, Placentia, CA 92670-7180, 714-632-6924

CLASSIFIED SALES MANAGER Holly Debany LIST RENTAL COORDINATOR Jeff Flasco TELEMARKETING SALES REPRESENTATIVES Kirk Phillips

SALES SUPPORT Yolanda Mathey ADVERTISING SALES OFFICE 714-632-6924

144 HARDCOPY/May 1988

# **C** ALENDAR

BY KIMBERLY SCHULZE, Associate Editor

#### IN THE SPOTLIGHT

A half-day workshop covering the security aspects of VAX-to-Macintosh networking is one of the highlights of Computer Security Institute's "Two Computer Security Conferences in One" for DEC and IBM users. It is being held June 13–15 at the Marriott Crystal Gateway in Arlington, VA.

The conference addresses the security concerns of three groups—users of DEC systems, users of IBM systems, and users of both DEC and IBM systems. A heavy emphasis will be placed on network security, including a ses-

sion featuring a live demonstration of new Ethernet enhancements. Other highlights include sessions on comparing and integrating security in DEC and IBM systems; workshops on security for UNIX. XENIX. VAX/ VMS, MVS, and VM systems; DEC's TEMPEST program (for controlling electromagnetic emanations); "mandatory security controls" as defined by the Department of Defense; and the security and audit experiences of Bankers Trust Co., the financial world's largest DEC user.

You can choose six

workshops-any two from the 13 offered each day. Every workshop is given twice, so you shouldn't have too much trouble with the struggle over which seminars to attend. Because so many companies have multi-vendor installations, you will have unlimited crossover privileges between the IBMspecific, DEC-specific, and IBM/DEC hybrid workshops. Optional fullday security seminars will be offered Sunday, June 12th, and Thursday, June 16. And on Monday, you can even take a (\$28) twilight champagne tour of Washington.



#### JUNE

1-3—Data Communications Network Design and Optimization; Detroit; contact the Institute for Advanced Technology, Registrar (ETCIAT), 1450 Energy Park Dr., St. Paul, MN 55108-5299, 800-638-6590; also June 20-22 in San Francisco.

1-3—Using a Data Base in a Distributed Processing Environment; San Francisco; contact the Institute for Advanced Technology, Registrar (ETCIAT), 1450 Energy Park Dr., St. Paul, MN 55108-5299, 800-638-6590; also June 13-15 in New York.

5-8—Expert Communication 88; San Jose, CA; contact the Graphic Communications Association, 1730 N. Lynn St., Ste. 604, Arlington, VA 22209-2085, 703-841-8160.

6-8—Evaluating and Implementing Local Area Networks; Los Angeles; contact the Institute for Advanced Technology, Registrar (ETCIAT), 1450 Energy Park Dr., St. Paul, MN 55108-5299, 800-638-6590; also June 27-29 in Atlanta.

6-8—Voice/Data Integration and ISDN; Denver; contact the Institute for Advanced Technology, Registrar (ETCIAT), 1450 Energy Park Dr., St. Paul, MN 55108-5299, 800-638-6590; also June 20-22 in San Francisco.

6-10—Strategic Planning for Database/Logical and Physical Design for RDBMS Featuring DB2 Case Studies; Toronto; contact Digital Consulting Inc., 6 Windsor St., Andover, MA 01810, 617-470-3880. 7-9—Information Engi-

neering: Disciplines for Building Data Sharing Systems; Boston; contact Digital Consulting Inc., 6 Windsor St., Andover, MA 01810, 617-470-3880.

8-10—SNA—IBM's Systems Network Architecture; New York; contact the Institute for Advanced Technology, Registrar (ETCIAT), 1450 Energy Park Dr., St. Paul, MN 55108-5299, 800-638-6590; also June 27-29 in San Francisco.

9-10—Connectivity for Personal Computers; Los Angeles; contact the Institute for Advanced Technology, Registrar (ETCIAT), 1450 Energy Park Dr., St. Paul, MN 55108-5299, 800-638-6590; also June 30-July 1 in Atlanta.

13–15—Micro-to-Mainframe Links, PC Networks and Connectivity; Chicago; contact the Institute for Advanced Technology, Registrar (ETCIAT), 1450 Energy Park Dr., St. Paul, MN 55108-5299, 800-638-6590; also June 29–July 1 in Minneapolis/St. Paul.

13-15—Relational Data Base Management Systems: A Comparative Analysis; Washington, DC; contact the Institute for Advanced Technology, Registrar (ETCIAT), 1450 Energy Park Dr., St. Paul, MN 55108-5299, 800-638-6590.

13-15—Two Computer Security Conferences in One; Arlington, VA; contact the Computer Security Institute, 360 Church St., Northborough, MA 01532, 617-393-2600.

14-17—Data Communications: Components, Systems, and Networks; Chicago; contact the Institute for Advanced Technology, Registrar (ETCIAT), 1450 Energy Park Dr., St. Paul, MN 55108-5299, 800-638-6590; also June 28-July 1 in Pittsburgh.

15-17—Building Expert Systems—Applied Artificial Intelligence; Chicago; contact The Institute for Professional Education, P.O. Box 756, Arlington, VA 22216, 703-527-8702.

15–17—Data Communications and Information Systems Security; Atlanta; contact the Institute for Advanced Technology, Registrar (ETCIAT), 1450 Energy Park Dr., St. Paul, MN 55108-5299, 800-638-6590.

20-22—Expert Systems and Artificial Intelligence Symposium; Chicago; contact Digital Consulting Inc., 6 Windsor St., Andover, MA 01810, 617-470-3880.

22–24—Aligning MIS With Business Goals; Washington, DC; contact The Institute for Professional Education, P.O. Box 756, Arlington, VA 22216, 703-527-8702.

23-24—Systems Application Architecture; Boston; contact Digital Consulting Inc., 6 Windsor St., Andover, MA 01810, 617-470-3880.

# B us Stop

#### MAKING EVERYTHING FIT

Software vendor Computer Associates International Inc. (Garden City, NY) is on a marketing blitz announcing its commitment to the DEC marketplace. Coupled with the introduction of Masterpiece/ABS (Advanced Business Software), a modular line of financial software for VAX/VMS systems, the 12-year-old company outlined a multiple-level strategy that focuses on distinct levels of user sophistication, avoiding what Robert W. Mendyk, the company's national marketing manager for DEC VAX application products, calls a one-size-fits-all approach used by other software vendors. And, what the heck, we like their television ads. . . .

#### CABLING FOR FUN AND PROFIT

Everyone talks about the idea of having a homogenous method of integrating diverse network cables, but very few do anything about it. One company, Cabletron Systems Inc. (Rochester, NH), has come across with a good idea that it calls the Multi-Media Access (MMA) Center. This nifty box has from two to eight card slots that can support unshielded twisted pair, fiber optic, RG-58 coax, and standard AUI transceiver cable connections. The nice thing about the MMA is that it can be configured as a wiring closet . . . that may make your wiring stand a little taller or at least vertical.

# COGNOS TAKES A POWERFUL LEAP INTO THE PC ARENA

If you've grown to know and love PowerHouse, Cognos Inc.'s (Ottawa, Ontario) fourth-generation language, brace yourself. The power of PowerHouse is now at your disposal on an IBM PC/AT or compatible 286/386 machine. The introduction of PowerHouse PC catapults Cognos into the PC workstation market. But can PowerHouse PC live up to the reputation established by its minicomputer-only big brother? Cognos thinks so. The company claims that PowerHouse PC includes all the standard PowerHouse modules and more: data dictionary, dictionary reporter, screen design and data input program, volume transactions processor, and report writer. The company also claims that PowerHouse PC lets you use your PC to run more time-consuming operations. This means freeing up the more expensive CPU cycles on midrange machines. Sounds impressive. Move over big brother.

#### PLUGGABLE OBSCENITIES

Just when we thought we had covered the landscape of pluggable disk drives (see "Quick-Disconnect Subsystems: The New-Generation Disk Packs, StorAGE, page 8, April 1988), IBM announced its Model 6156, available this June. The Portable Disk Drive is for attachment to certain models of the PC/RT. The 6156 Model 001 can receive one IBM 114-Mbyte (formatted) module while the Model 003 accommodates two modules. Both models have internal universal power supplies; their operator interface includes a power on/off switch, a module latching mechanism, and a drive-ready indicator. Pricing seems almost obscene, however. The Model 6156 is \$4,595 and the Model 003 is \$5,095, which includes one 114-Mbyte module. Additional modules are available at \$3,895. An \$850 adapter card, functionally equivalent to an enhanced small device interface adapter, attaches the subsystem to the RT.

IBM thus joins the several manufacturers offering the advantages of removability by making a Winchester drive pluggable. The product is rumored to be the same basic mechanism as the 115-Mbyte disk drive sold with the PS/2 Models 60 and 80.


# IT EVEN DOES ENVELOPES


Dataproducts validated the ad hoc standard status of PostScript, the page description language from Adobe Systems (Palo Alto, CA) when it rolled out its newest, fastest laser printer, the LZR 1260. In its roll-out of the 12-page-per-minute printer, Dataproducts touted its speed and the fact that it offers "true" PostScript, not one of the clone products that have been popping up in increasing numbers, noting that Adobe invented PostScript and that clones can't match it in quality. Hewlett-Packard LaserJet+ emulation is available for printing non-PostScript software. Its triple interface—RS-232, AppleTalk, and Centronics—makes the printer useable with virtually any computer. A particularly attractive feature for its targeted office and commercial markets is an optional, high-capacity envelope feeder.

# CMD PERFORMANCE









# MSCP Compatible Controllers and Subsystems For MicroVAX, MicroPDP-11, LSI-11, PDP-11, VAX.

#### CQD100 (Q-Bus), CDU600 (Unibus) -

A cost effective disk subsystem that consists of on-board 3% inch drive(s) and an MSCP compatible controller. Formatted Capacity: 20MB-140MB/drive.

#### CQD300 (Q-Bus) -

A high performance dual wide MSCP disk controller that interfaces up to two ESDI drives with  $15 \mathrm{MHz}$  transfer rate.

#### CQD200 (Q-Bus), CDU700 (Unibus) -

An intelligent SCSI host adapter that offers the best solution to bridging between DEC MSCP/TMSCP protocols and SCSI magnetic disk, magnetic tape and helical scan cartridge tape.

Disk Drives Supported: CDC, CENTURY, CONNER, FUJITSU, MAXTOR, MICROPOLIS, PRIME, RODIME, SIEMENS  $\dots$ 

Tape Drives Supported: EXABYTE (2.3GB), ARCHIVE, CALIPER, CDC, FUJITSU, KENNEDY, WANGTEK ...

All the above controllers feature a user-friendly on-board utility for formatting and configuration.



For more information or to order call:

1-800-4-CMD-TEC

(1-800-426-3832)



# Highest Density, Lifetime Warranty, First to Market. ... It must be Clearpoint.

#### The MV3000

From the largest manufacturer of work-station memory comes the MV3000, the best package of memory for the Micro-VAX or VAXstation 3X00. Backed by a company committed to innovation, competitive pricing and unparalleled support, the MV3000 delivers:

Innovative Technology –
 Using a custom gate array design,
 Clearpoint packs a full 32 or 16
 megabytes of memory onto the
 MV3000 boards using state-of-the-art
 one megabit DRAMs.

Pricing Economy –
 With either a cost-effective 8 MB
 design or the innovative 16 or 32 MB
 package, the MV3000 offers the best
 pricing for the best package.

Call Clearpoint for specifications on the MV3000.

See us at DEXPO/Spring—Booth #308

Clearpoint is a registered trademark of Clearpoint Research Corporation. DEC, VAX, MicroWAX 3000, VAXstation 3000, MicroWAX 2000, MicroWAX II are trademarks of Digital Equipment Corporation.

Unconditional Lifetime Warranty

Clearpoint delivers reliability. With the strictest testing and burn-in in the industry, Clearpoint confidently offers a lifetime warranty. Then backs it up with a 24-hour Repair/Replacement policy, 24-hour-a-day product support and an 800 service number that gives you a warranty with teeth.

#### Guaranteed Buyer Satisfaction

Need the best memory solution for all your in-house systems? Clearpoint works for long-term satisfied customers, not just short-term sales. With comprehensive, user-friendly documentation, trade-up credits and competitive pricing, Clearpoint guarantees buyer satisfaction.



**CIRCLE 472 ON READER CARD** 

#### Get the DEC-Compatible Facts:

MV2RAM (for the MicroVAX II): Up to 16 MB on a board.

MV2000 (for the MicroVAX 2000): At 16 MB/board, you get MicroVAX II performance – at half the cost!

VXR8800 (for the VAX 88XX, 87XX and 85XX Series) Available in 64, 32 and 16 MB boards.

VXR8600 (for the VAX 86XX Series) Doubles the original slot capacity to 16 MB.

**VBIRAM** (for the VAX 83XX and 82XX Series) Offering up to 32 MB per slot, 128 MB per BI node!

Call or write for a product brochure, the '88 Product and Services Catalog, or the Designer's Guide to Add-in Memory.



Clearpoint Research Corp.

99 South Street Hopkinton, MA 01748
1-800-CLEARPT (617) 435-2000
Telex: 298281 CLEARPOINT UR
EUROPE Clearpoint Europe B.V. Tel: 31-23-273744
CANADA Clearpoint Canada 416-620-7242
JAPAN Clearpoint Asia 03-221-9726